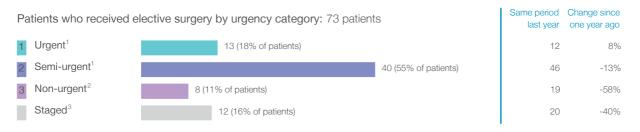
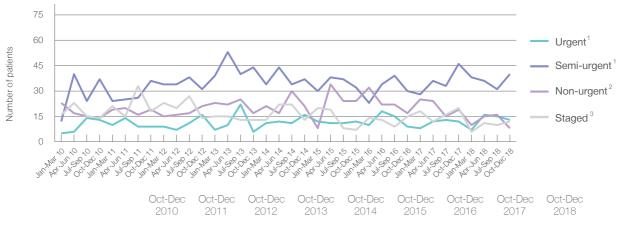
More information is available on BHI's interactive portal at www.bhi.nsw.gov.au/healthcare_observer

Young Health Service: Elective surgery performed

October to December 2018



Patients who received elective surgery by urgency category by quarter, January 2010 to December 2018



All categories	78	82	82	80	87	75	71	97	73
Urgent ¹	13	9	16	6	16	12	9	12	13
Semi-urgent ¹	37	36	31	44	37	32	30	46	40
Non-urgent ²	14	19	21	17	21	24	17	19	8
Staged ³	14	18	14	13	13	7	15	20	12

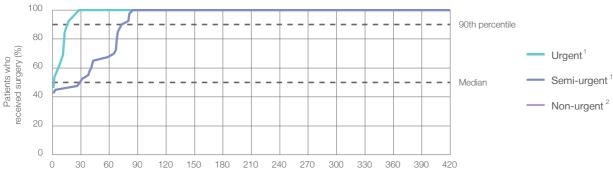
More information is available on BHI's interactive portal at www.bhi.nsw.gov.au/healthcare_observer

Young Health Service: Time waited to receive elective surgery

October to December 2018

Percentage of patients who received surgery within the clinically recommended timeframe					Peer group (this period)
1	Urgent ¹	Recommended: 30 days	100%	100%	100%
2	Semi-urgent ¹	Recommended: 90 days	100%	97.8%	99.7%
3	Non-urgent ²	Recommended: 365 days *		94.7%	99.2%

Percentage of patients who received elective surgery by waiting time (days)



Days on waiting list ⁴

Waiting time (days) for people who received surgery by urgency category	Peer group (this period)	This hospital (same period last year)	Peer group (same period last year)
1 Urgent: ¹ 13 patients			
Median time to receive surgery 2 days	13	2	9
90th percentile time to receive surgery *	26	*	26
2 Semi-urgent: 1 40 patients			
Median time to receive surgery 30 days	41	54	39
90th percentile time to receive surgery *	77	*	77
3 Non-urgent: ² 8 patients			
Median time to receive surgery *	136	152	147
90th percentile time to receive surgery *	316	*	308

More information is available on BHI's interactive portal at www.bhi.nsw.gov.au/healthcare_observer

Young Health Service: Time waited to receive elective surgery

October to December 2018

Cardiothoracic surgeryn/a (0 patients)n/an/aEar, nose and throat surgeryn/a (0 patients)n/a202General surgery1 days (34 patients)6036Gynaecology7 days (10 patients)*37	
General surgery41 days (34 patients)6036Gynaecology7 days (10 patients)*37	
Gynaecology 7 days (10 patients) * 37	
Medical * (< 5 patients) n/a 26	
Neurosurgery n/a (0 patients) n/a n/a	
Ophthalmology n/a (0 patients) n/a 136	
Orthopaedic surgery n/a (0 patients) n/a 107	
Plastic surgery n/a (0 patients) n/a n/a	
Urology 17 days (28 patients) 52 33	
Vascular surgery n/a (0 patients) * 237	

Media	an ⁵ waiting time (days) for patien	ts who received elective surgery by common procedures $^{\rm 7}$	Same period last year	Peer group (this period)
Abdon	ninal hysterectomy	n/a (0 patients)	n/a	69
Catara	act extraction	n/a (0 patients)	n/a	161
Choled	cystectomy	n/a (0 patients)	*	49
Coron	ary artery bypass graft	n/a (0 patients)	n/a	n/a
Cystos	бсору	* (< 5 patients)	n/a	31
Haemo	orrhoidectomy	n/a (0 patients)	*	45
Hyster	roscopy	* (8 patients)	*	33
Inguina	al herniorrhaphy	* (< 5 patients)	*	66
Myring	oplasty / Tympanoplasty	n/a (0 patients)	n/a	*
Myring	jotomy	n/a (0 patients)	n/a	*
Other	- General	* (< 5 patients)	*	25
Prosta	tectomy	n/a (0 patients)	n/a	79
Septor	olasty	n/a (0 patients)	n/a	282
Tonsill	ectomy	n/a (0 patients)	n/a	260
Total h	nip replacement	n/a (0 patients)	n/a	n/a
Total k	knee replacement	n/a (0 patients)	n/a	n/a
Varico	se veins stripping and ligation	n/a (0 patients)	*	234

Young Health Service

Same period Change since

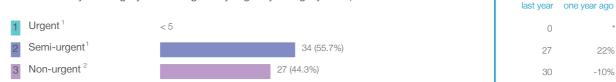
*

More information is available on BHI's interactive portal at www.bhi.nsw.gov.au/healthcare_observer

Young Health Service: Elective surgery waiting list October to December 2018 Same period Change since last year one year ago Patients ready for surgery on waiting list at start of quarter: 54 patients -7% 58 Patients ready for surgery on waiting list at end of quarter: 61 patients 57 7% Patients not ready for surgery ⁸ on waiting list at end of guarter: 20 patients 26 -23%

Young Health Service: Patients ready for elective surgery as at 31st December 2018

Patients ready for surgery on waiting list by urgency category: 61 patients



Young Health Service: Patients ready for elective surgery

as at 31st December 2018

Patients ready for elective surgery by specialty of surgeon: 61 patients

	As at 31 Dec 2018	Same time last year	Change since one year ago
All specialties	61	57	7%
Cardiothoracic surgery	0	0	n/a
Ear, nose and throat surgery	0	0	n/a
General surgery	36	34	6%
Gynaecology	< 5	< 5	*
Medical	0	0	n/a
Neurosurgery	0	0	n/a
Ophthalmology	0	0	n/a
Orthopaedic surgery	5	< 5	*
Plastic surgery	0	0	n/a
Urology	19	12	58%
Vascular surgery	0	7	-100%

Patients ready for elective surgery for common procedures ⁷

	As at 31 Dec 2018	Same time last year	Change since one year ago
Abdominal hysterectomy	0	< 5	n/a
Cataract extraction	0	< 5	n/a
Cholecystectomy	8	< 5	n/a
Coronary artery bypass graft	0	< 5	n/a
Cystoscopy	< 5	< 5	n/a
Haemorrhoidectomy	< 5	< 5	*
Hysteroscopy	< 5	< 5	*
Inguinal herniorrhaphy	< 5	8	*
Myringoplasty / Tympanoplasty	0	< 5	n/a
Myringotomy	0	< 5	n/a
Other - General	< 5	< 5	*
Prostatectomy	0	< 5	n/a
Septoplasty	0	< 5	n/a
Tonsillectomy	0	< 5	n/a
Total hip replacement	0	< 5	n/a
Total knee replacement	0	< 5	n/a
Varicose veins stripping and ligation	0	< 5	*

More information is available on BHI's interactive portal at www.bhi.nsw.gov.au/healthcare_observer

Young Health Service: Patients ready for elective surgery

as at 31st December 2018

Patients ready for elective surgery, on the waiting list for longer than 12 months

	As at 31 Dec 2018	Same time last year
All specialties	0	0

Suppressed due to small numbers and to protect privacy. Relevant graphs are also suppressed.

- < 5 Less than five patients. For measures by urgency category, counts are included in an adjacent category. Relevant graphs are also suppressed.
- 1. Excluding staged procedures.
- 2. Excluding staged procedures and cystoscopy.
- 3. Including non-urgent cystoscopy.
- 4. Excludes the total number of days the patient was coded as 'not ready for surgery'.
- 5. This is the number of days it took for half of patients who received elective surgery during the period to be admitted and receive their surgery. The other half took equal to or longer than the median to be admitted for surgery.
- 6. This is the number of days it took for 90% of patients who received elective surgery during the period to be admitted and receive their surgery. The final 10% of patients took equal to or longer than the 90th percentile.
- 7. The procedures included in this list are procedures which are high volume; some may be associated with long waiting periods. For a description of these procedures see *Elective Surgery Glossary of Common Procedures, December 2012.*
- 8. Includes staged procedures, non-urgent cystoscopy, and patients currently not available for personal reasons.
- For more information: For details of methods, see the *Technical Supplement: Emergency department, ambulance, admitted patients and elective surgery, October to December 2018.*

Note: All percentages rounded to whole numbers and therefore percentages may not add to 100%.

Source: Waiting List Collection On-Line System, NSW Health (extracted 21 January 2019.).

District group 2 hospitals (C2)

Murrumbidgee Local Health District