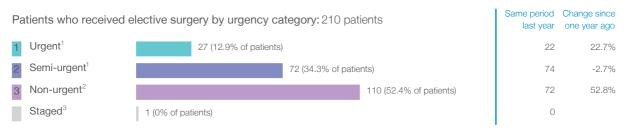
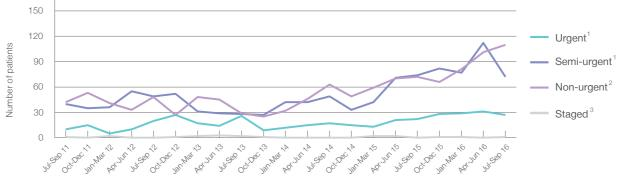
Blue Mountains District Anzac Memorial Hospital: Elective surgery performed

July to September 2016



Patients who received elective surgery by urgency category by quarter, July 2011 to September 2016



Jul-Sep Jul-Sep Jul-Sep Jul-Sep Jul-Sep Jul-Sep 2011 2012 2013 2014 2015 2016

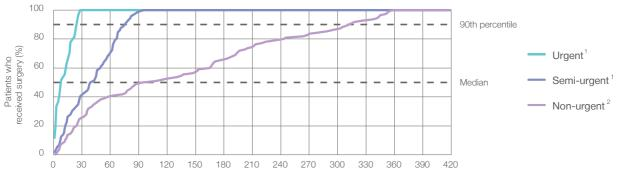
All categories	93	117	85	129	168	210
Urgent ¹	10	20	26	17	22	27
Semi-urgent ¹	40	49	28	49	74	72
Non-urgent ²	42	48	29	63	72	110
Staged ³	1	0	2	0	0	1

More information is available on BHI's interactive portal at www.bhi.nsw.gov.au/healthcare_observer

Blue Mountains District Anzac Memorial Hospital: Time waited to receive elective surgery July to September 2016

Percentage of patients who received surgery within the clinically recommended timeframe		Same period last year	Peer group (this period)		
1	Urgent ¹	Recommended: 30 days	100%	100%	99.6%
2	Semi-urgent ¹	Recommended: 90 days	98.6%	97.3%	99.2%
3	Non-urgent ²	Recommended: 365 days	100%	94.4%	99.4%

Percentage of patients who received elective surgery by waiting time (days)





Waiting time (days) for people who received surgery by urgency cat	egory Peer group (this period)	(same period last year)	(same period last year)	
1 Urgent:1 27 patients				
Median time to receive surgery 8 days	11	7	11	
90th percentile time to receive surgery *	26	*	26	
2 Semi-urgent: 172 patients				
Median time to receive surgery 41 days	35	23	35	
90th percentile time to receive surgery *	76	*	76	
3 Non-urgent: ² 110 patients				
Median time to receive surgery 101 days	159	54	185	
90th percentile time to receive surgery	318 days 334	*	354	

L

Poor group

Blue Mountains District Anzac Memorial Hospital: Time waited to receive elective surgery July to September 2016

Median ⁵ waiting time (days) for patien	nts who received elective surgery by specialty of surgeon	Same period last year	Peer group (this period)
Cardiothoracic surgery	n/a (0 patients)	n/a	n/a
Ear, nose and throat surgery	n/a (0 patients)	n/a	112
General surgery	33 days (118 patients)	13	35
Gynaecology	69 days (83 patients)	36	31
Medical	* (< 5 patients)	*	14
Neurosurgery	n/a (0 patients)	n/a	n/a
Ophthalmology	n/a (0 patients)	n/a	175
Orthopaedic surgery	n/a (0 patients)	n/a	76
Plastic surgery	n/a (0 patients)	n/a	n/a
Urology	n/a (0 patients)	n/a	35
Vascular surgery	* (6 patients)	n/a	141

Median ⁵ waiting time (days) for patien	ts who received elective surgery by common procedures ⁷	Same period last year	Peer group (this period)
Abdominal hysterectomy	186 days (10 patients)	*	50
Cataract extraction	n/a (0 patients)	n/a	191
Cholecystectomy	32 days (35 patients)	16	43
Coronary artery bypass graft	n/a (0 patients)	n/a	n/a
Cystoscopy	n/a (0 patients)	n/a	25
Haemorrhoidectomy	n/a (0 patients)	*	49
Hysteroscopy	33 days (26 patients)	28	25
Inguinal herniorrhaphy	48 days (23 patients)	30	56
Myringoplasty / Tympanoplasty	n/a (0 patients)	n/a	*
Myringotomy	n/a (0 patients)	n/a	*
Other - General	16 days (12 patients)	6	24
Prostatectomy	n/a (0 patients)	n/a	65
Septoplasty	n/a (0 patients)	n/a	255
Tonsillectomy	n/a (0 patients)	n/a	159
Total hip replacement	n/a (0 patients)	n/a	n/a
Total knee replacement	n/a (0 patients)	n/a	n/a
Varicose veins stripping and ligation	* (6 patients)	n/a	142

www.bhi.nsw.gov.au

More information is available on BHI's interactive portal at www.bhi.nsw.gov.au/healthcare_observer

Blue Mountains District Anzac Memorial Hospital: Elective surgery waiting list

July to September 2016	Same period last year	Change since one year ago
Patients ready for surgery on waiting list at start of quarter: 146 patients	93	57.0%
Patients ready for surgery on waiting list at end of quarter: 134 patients	78	71.8%
Patients not ready for surgery ⁸ on waiting list at end of quarter: 31 patients	12	158.3%

Blue Mountains District Anzac Memorial Hospital: Patients ready for elective surgery as at 30th September 2016

Patients ready for	Patients ready for surgery on waiting list by urgency category: 134 patients			
1 Urgent ¹	< 5	5	*	
2 Semi-urgent ¹	41 (30.6%)	16	131.3%	
3 Non-urgent ²	93 (69.4%)	57	63.2%	

Blue Mountains District Anzac Memorial Hospital: Patients ready for elective surgery

as at 30th September 2016

Patients ready for elective surgery by specialty of surgeon: 134 patients

	As at 30 Sep 2016	Same time last year	Change since one year ago
All specialties	134	78	71.8%
Cardiothoracic surgery	0	0	n/a
Ear, nose and throat surgery	0	0	n/a
General surgery	70	44	59.1%
Gynaecology	64	33	93.9%
Medical	0	< 5	*
Neurosurgery	0	0	n/a
Ophthalmology	0	0	n/a
Orthopaedic surgery	0	0	n/a
Plastic surgery	0	0	n/a
Urology	0	0	n/a
Vascular surgery	0	0	n/a

Patients ready for elective surgery for common procedures 7

	As at 30 Sep 2016	Same time last year	Change since one year ago
Abdominal hysterectomy	11	7	57.1%
Cataract extraction	0	< 5	n/a
Cholecystectomy	28	22	27.3%
Coronary artery bypass graft	0	< 5	n/a
Cystoscopy	0	< 5	*
Haemorrhoidectomy	0	< 5	n/a
Hysteroscopy	13	9	44.4%
Inguinal herniorrhaphy	15	7	114.3%
Myringoplasty / Tympanoplasty	0	< 5	n/a
Myringotomy	0	< 5	n/a
Other - General	6	< 5	*
Prostatectomy	0	< 5	n/a
Septoplasty	0	< 5	n/a
Tonsillectomy	0	< 5	n/a
Total hip replacement	0	< 5	n/a
Total knee replacement	0	< 5	n/a
Varicose veins stripping and ligation	0	< 5	n/a

Blue Mountains District Anzac Memorial Hospital: Patients ready for elective surgery as at 30th September 2016

Patients ready for elective surgery, on the waiting list for longer than 12 months



- Suppressed due to small numbers and to protect privacy. Relevant graphs are also suppressed.
- < 5 Less than five patients. For measures by urgency category, counts are included in an adjacent category. Relevant graphs are also suppressed.
- 1. Excluding staged procedures.
- 2. Excluding staged procedures and cystoscopy.
- 3. Including non-urgent cystoscopy.
- 4. Excludes the total number of days the patient was coded as 'not ready for surgery'.
- 5. This is the number of days it took for half of patients who received elective surgery during the period to be admitted and receive their surgery. The other half took equal to or longer than the median to be admitted for surgery.
- 6. This is the number of days it took for 90% of patients who received elective surgery during the period to be admitted and receive their surgery. The final 10% of patients took equal to or longer than the 90th percentile.
- 7. The procedures included in this list are procedures which are high volume; some may be associated with long waiting periods. For a description of these procedures see *Elective Surgery Glossary of Common Procedures, December 2012.*
- 8. Includes staged procedures, non-urgent cystoscopy, and patients currently not available for personal reasons.
- For more information: For details of methods, see the *Technical Supplement: Elective surgery measures, July to September 2016.*
- Note: All percentages rounded to whole numbers and therefore percentages may not add to 100%.
- Source: Waiting List Collection On-Line System, NSW Health (extracted 17 October 2016.).

Vepean Blue Mountains Local Health District

District aroup 2 hospitals (C2)