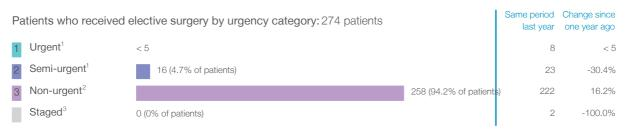
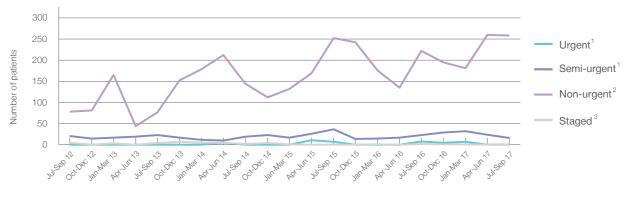
Macksville District Hospital: Elective surgery performed

July to September 2017



Patients who received elective surgery by urgency category by quarter, July 2012 to September 2017



Jul-Sep Jul-Sep Jul-Sep Jul-Sep Jul-Sep Jul-Sep 2012 2013 2014 2015 2016 2017

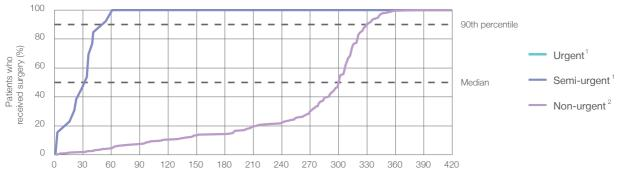
All categories	104	104	165	296	255	274
Urgent ¹	< 5	< 5	< 5	7	8	< 5
Semi-urgent ¹	21	23	19	37	23	16
Non-urgent ²	78	77	144	252	222	258
Staged ³	5	4	2	0	2	0

Macksville District Hospital: Time waited to receive elective surgery

July to September 2017

Percentage of patients who received surgery within the clinically recommended timeframe			Same period last year	Peer group (this period)
1 Urgent ¹	Recommended: 30 days *		*	99.4%
2 Semi-urgent ¹	Recommended: 90 days	100%	100%	99.9%
3 Non-urgent 2	Recommended: 365 days	99.6%	99.5%	99.8%

Percentage of patients who received elective surgery by waiting time (days)



Days on waiting list ⁴

Waiting time (days) for people who received surgery by urgency category	Peer group (this period)	This hospital (same period last year)	Peer group (same period last year)
1 Urgent: ¹ < 5			
Median time to receive surgery *	11	*	11
90th percentile time to receive surgery *	27	*	26
2 Semi-urgent: 116 patients			
Median time to receive surgery 34 days	40	50	35
90th percentile time to receive surgery *	76	*	76
3 Non-urgent: ² 258 patients			
Median time to receive surgery 301 days	147	311	159
90th percentile time to receive surgery 330 days	315	340	334

www.bhi.nsw.gov.au

Macksville District Hospital: Time waited to receive elective surgery

July to September 2017

Median ⁵ waiting time (days) for patien	ts who re	ceived elective surg	ery by specialty of surgeon	Same period last year	Peer group (this period)	
Cardiothoracic surgery	n/a (0 pat	tients)		n/a	n/a	
Ear, nose and throat surgery	n/a (0 pat	tients)		n/a	113	
General surgery		91 days (32 patients)		72	35	
Gynaecology	n/a (0 pat	tients)		n/a	46	
Medical	n/a (0 pat	tients)		n/a	21	
Neurosurgery	n/a (0 pat	tients)		n/a	n/a	
Ophthalmology			301 days (238 patients)	314	152	
Orthopaedic surgery	n/a (0 pat	tients)		n/a	92	
Plastic surgery	n/a (0 pat	tients)		n/a	n/a	
Urology	n/a (0 pat	tients)		n/a	33	
Vascular surgery	* (< 5 pat	ients)		n/a	229	

n/a	58
315	156
*	56
n/a	n/a
n/a	29
n/a	59
n/a	39
173	62
n/a	*
n/a	*
n/a	26
n/a	40
n/a	151
n/a	224
n/a	n/a
n/a	n/a
*	219
	n/a n/a n/a 173 n/a n/a n/a n/a n/a

www.bhi.nsw.gov.au

Macksville District Hospital: Elective surgery waiting list July to September 2017		Change since one year ago
Patients ready for surgery on waiting list at start of quarter: 781 patients	751	4.0%
Patients ready for surgery on waiting list at end of quarter: 737 patients	650	13.4%
Patients not ready for surgery ⁸ on waiting list at end of quarter: 49 patients	41	19.5%

Macksville District Hospital: Patients ready for elective surgery as at 30th September 2017

Patients ready for surgery	on waiting list by urgency category: 737 patients		Same period last year	Change since one year ago
1 Urgent ¹	< 5		0	*
2 Semi-urgent ¹	6 (0.8%)		18	-66.7%
3 Non-urgent ²		731 (99.2%)	632	15.7%

PERFORMANCE PROFILES: Elective Surgery July to September 2017

District group 2 hospitals (C2) Mid North Coast Local Health District

Macksville District Hospital: Patients ready for elective surgery

as at 30th September 2017

Patients ready for elective surgery by specialty of surgeon: 737 patients

	As at 30 Sep 2017	Same time last year	Change since one year ago
All specialties	737	650	13.4%
Cardiothoracic surgery	0	0	n/a
Ear, nose and throat surgery	0	0	n/a
General surgery	29	41	-29.3%
Gynaecology	0	0	n/a
Medical	0	0	n/a
Neurosurgery	0	0	n/a
Ophthalmology	700	609	14.9%
Orthopaedic surgery	0	0	n/a
Plastic surgery	0	0	n/a
Urology	0	0	n/a
Vascular surgery	8	0	n/a

Patients ready for elective surgery for common procedures 7

	As at 30 Sep 2017	Same time last year	Change since one year ago
Abdominal hysterectomy	0	< 5	n/a
Cataract extraction	615	530	16.0%
Cholecystectomy	< 5	6	*
Coronary artery bypass graft	0	< 5	n/a
Cystoscopy	0	< 5	n/a
Haemorrhoidectomy	0	< 5	n/a
Hysteroscopy	0	< 5	n/a
Inguinal herniorrhaphy	< 5	10	*
Myringoplasty / Tympanoplasty	0	< 5	n/a
Myringotomy	0	< 5	n/a
Other - General	0	< 5	n/a
Prostatectomy	0	< 5	n/a
Septoplasty	0	< 5	n/a
Tonsillectomy	0	< 5	n/a
Total hip replacement	0	< 5	n/a
Total knee replacement	0	< 5	n/a
Varicose veins stripping and ligation	8	< 5	n/a

District group 2 hospitals (C2) Mid North Coast Local Health District

Macksville District Hospital: Patients ready for elective surgery

as at 30th September 2017

Patients ready for elective surgery, on the waiting list for longer than 12 months

As at 30 Sep 2017	Same time last year
0	0

Suppressed due to small numbers and to protect privacy. Relevant graphs are also suppressed.

- < 5 Less than five patients. For measures by urgency category, counts are included in an adjacent category. Relevant graphs are also suppressed.
- 1. Excluding staged procedures.
- 2. Excluding staged procedures and cystoscopy.
- 3. Including non-urgent cystoscopy.
- 4. Excludes the total number of days the patient was coded as 'not ready for surgery'.
- 5. This is the number of days it took for half of patients who received elective surgery during the period to be admitted and receive their surgery. The other half took equal to or longer than the median to be admitted for surgery.
- 6. This is the number of days it took for 90% of patients who received elective surgery during the period to be admitted and receive their surgery. The final 10% of patients took equal to or longer than the 90th percentile.
- 7. The procedures included in this list are procedures which are high volume; some may be associated with long waiting periods. For a description of these procedures see *Elective Surgery Glossary of Common Procedures, December 2012.*
- 8. Includes staged procedures, non-urgent cystoscopy, and patients currently not available for personal reasons.
- For more information: For details of methods, see the *Technical Supplement: Elective surgery measures,* July to September 2016.

Note: All percentages rounded to whole numbers and therefore percentages may not add to 100%.

Source: Waiting List Collection On-Line System, NSW Health (extracted 16 Oct 2017.).

www.bhi.nsw.gov.au