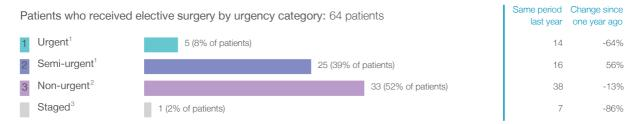
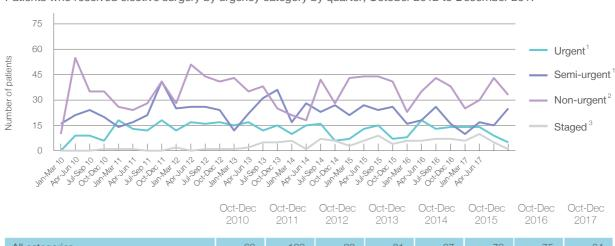
Cooma Health Service: Elective surgery performed

October to December 2017



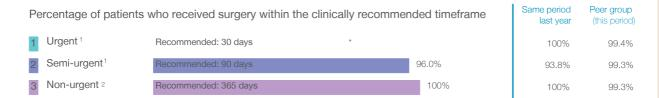
Patients who received elective surgery by urgency category by quarter, October 2012 to December 2017



All categories	62	100	83	81	67	78	75	64
Urgent ¹	6	18	17	15	6	7	14	5
Semi-urgent ¹	20	41	24	36	27	26	16	25
Non-urgent ²	35	41	41	25	28	41	38	33
Staged ³	1	0	1	5	6	4	7	1

Cooma Health Service: Time waited to receive elective surgery

October to December 2017



Percentage of patients who received elective surgery by waiting time (days)



Waiting time (days) for people who received	d surgery by urgency category	Peer group (this period)	(same period last year)	(same period last year)	
1 Urgent: 1 5 patients					
Median time to receive surgery *		9	20	11	
90th percentile time to receive surgery *		26	*	25	
2 Semi-urgent: 1 25 patients					
Median time to receive surgery	70 days	39	57	42	
90th percentile time to receive surgery *		77	*	77	
3 Non-urgent: 2 33 patients					
Median time to receive surgery	221 days	148	106	168	
90th percentile time to receive surgery *		309	*	329	

Cooma Health Service: Time waited to receive elective surgery

October to December 2017

Median ⁵ waiting time (days) for patien	ts who received ele	ective surgery by specialty of surgeon	Same period last year	Peer group (this period)
Cardiothoracic surgery	n/a (0 patients)		n/a	n/a
Ear, nose and throat surgery	n/a (0 patients)		n/a	102
General surgery	* (8 patients)		58	33
Gynaecology	64 days (27 p	patients)	29	37
Medical	n/a (0 patients)		*	21
Neurosurgery	n/a (0 patients)		n/a	n/a
Ophthalmology	n/a (0 patients)		n/a	156
Orthopaedic surgery		190 days (29 patients)	96	89
Plastic surgery	n/a (0 patients)		n/a	n/a
Urology	n/a (0 patients)		n/a	34
Vascular surgery	n/a (0 patients)		n/a	142

Median ⁵ waiting time (days) for patient	nts who received elective surgery by common procedures 7	Same period last year	Peer group (this period)
Abdominal hysterectomy	n/a (0 patients)	*	46
Cataract extraction	n/a (0 patients)	n/a	157
Cholecystectomy	* (< 5 patients)	*	42
Coronary artery bypass graft	n/a (0 patients)	n/a	n/a
Cystoscopy	n/a (0 patients)	n/a	28
Haemorrhoidectomy	n/a (0 patients)	*	42
Hysteroscopy	53 days (13 patients)	53	31
Inguinal herniorrhaphy	* (< 5 patients)	*	55
Myringoplasty / Tympanoplasty	n/a (0 patients)	n/a	*
Myringotomy	n/a (0 patients)	n/a	*
Other - General	n/a (0 patients)	n/a	19
Prostatectomy	n/a (0 patients)	n/a	34
Septoplasty	n/a (0 patients)	n/a	140
Tonsillectomy	n/a (0 patients)	n/a	144
Total hip replacement	n/a (0 patients)	n/a	n/a
Total knee replacement	n/a (0 patients)	n/a	n/a
Varicose veins stripping and ligation	n/a (0 patients)	n/a	141

More information is available on BHI's interactive portal at www.bhi.nsw.gov.au/healthcare_observer

Cooma Health Service: Elective surgery waiting list

October to December 2017		Change since one year ago
Patients ready for surgery on waiting list at start of quarter: 108 patients	85	27%
Patients ready for surgery on waiting list at end of quarter: 96 patients	64	50%
Patients not ready for surgery 8 on waiting list at end of quarter: 13 patients	32	-59%

Cooma Health Service: Patients ready for elective surgery

as at 31st December 2017

October to December 2017

Pa	atients ready for surgery on	waiting list by urgency category:	96 patients		Same period last year	Change since one year ago
1	Urgent 1	0 (0%)			< 5	*
2	Semi-urgent ¹	< 5			5	*
3	Non-urgent ²			96 (100%)	59	58%

Cooma Health Service: Patients ready for elective surgery

as at 31st December 2017

Patients ready for elective surgery by specialty of surgeon: 96 patients

	As at 31 Dec 2017	Same time last year	Change since one year ago
All enociation	96	64	50%
All specialties		0	n/a
Cardiothoracic surgery	0		
Ear, nose and throat surgery	0	0	n/a
General surgery	14	6	133%
Gynaecology	7	11	-36%
Medical	< 5	< 5	*
Neurosurgery	0	0	n/a
Ophthalmology	0	0	n/a
Orthopaedic surgery	71	44	61%
Plastic surgery	0	0	n/a
Urology	0	0	n/a
Vascular surgery	0	0	n/a

Patients ready for elective surgery for common procedures ⁷

	As at 31 Dec 2017	Same time last year	Change since one year ago
Abdominal hysterectomy	0	< 5	n/a
Cataract extraction	0	< 5	n/a
Cholecystectomy	< 5	< 5	*
Coronary artery bypass graft	0	< 5	n/a
Cystoscopy	0	< 5	n/a
Haemorrhoidectomy	< 5	< 5	*
Hysteroscopy	< 5	< 5	*
Inguinal herniorrhaphy	< 5	< 5	*
Myringoplasty / Tympanoplasty	0	< 5	n/a
Myringotomy	0	< 5	n/a
Other - General	0	< 5	n/a
Prostatectomy	0	< 5	n/a
Septoplasty	0	< 5	n/a
Tonsillectomy	0	< 5	n/a
Total hip replacement	0	< 5	n/a
Total knee replacement	0	< 5	n/a
Varicose veins stripping and ligation	0	< 5	n/a

Cooma Health Service: Patients ready for elective surgery

as at 31st December 2017

Patients ready for elective surgery, on the waiting list for longer than 12 months

	As at 31 Dec 2017	Same time last year	
All specialties	0	0	

- * Suppressed due to small numbers and to protect privacy. Relevant graphs are also suppressed.
- < 5 Less than five patients. For measures by urgency category, counts are included in an adjacent category. Relevant graphs are also suppressed.
- 1. Excluding staged procedures.
- 2. Excluding staged procedures and cystoscopy.
- 3. Including non-urgent cystoscopy.
- 4. Excludes the total number of days the patient was coded as 'not ready for surgery'.
- 5. This is the number of days it took for half of patients who received elective surgery during the period to be admitted and receive their surgery. The other half took equal to or longer than the median to be admitted for surgery.
- 6. This is the number of days it took for 90% of patients who received elective surgery during the period to be admitted and receive their surgery. The final 10% of patients took equal to or longer than the 90th percentile.
- 7. The procedures included in this list are procedures which are high volume; some may be associated with long waiting periods. For a description of these procedures see *Elective Surgery Glossary of Common Procedures, December 2012*.
- 8. Includes staged procedures, non-urgent cystoscopy, and patients currently not available for personal reasons.

For more information: For details of methods, see the *Technical Supplement: Elective surgery measures,* July to September 2016.

Note: All percentages rounded to whole numbers and therefore percentages may not add to 100%.

Source: Waiting List Collection On-Line System, NSW Health (extracted 23 January 2018.).