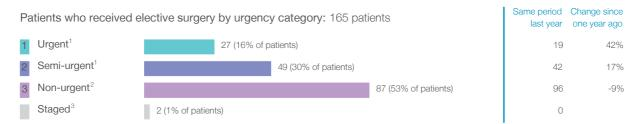
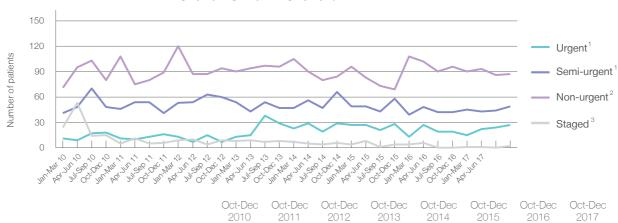
Lithgow Health Service: Elective surgery performed

October to December 2017



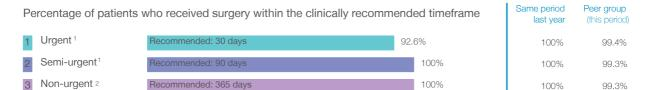
Patients who received elective surgery by urgency category by quarter, October 2012 to December 2017



All categories	161	152	170	180	185	159	157	165
Urgent ¹	18	16	7	29	29	28	19	27
Semi-urgent ¹	48	41	60	47	66	58	42	49
Non-urgent ²	80	89	94	96	84	69	96	87
Staged ³	15	6	9	8	6	4	0	2

Lithgow Health Service: Time waited to receive elective surgery

October to December 2017



Percentage of patients who received elective surgery by waiting time (days)



Waiting time (days) for people who re	eceived surgery by urgen	cy category	Peer group (this period)	(same period last year)	(same period last year)	
1 Urgent: 1 27 patients						
Median time to receive surgery	19 days		9	11	11	
90th percentile time to receive surgery	*		26	*	25	
2 Semi-urgent: 149 patients						
Median time to receive surgery	51 days		39	56	42	
90th percentile time to receive surgery	*		77	*	77	
3 Non-urgent: 287 patients						
Median time to receive surgery		246 days	148	137	168	
90th percentile time to receive surgery	*		309	*	329	

Lithgow Health Service: Time waited to receive elective surgery

October to December 2017

Median ⁵ waiting time (days) for patient	s who received elective surg	ery by specialty of surgeon	Same period last year	Peer group (this period)
Cardiothoracic surgery	n/a (0 patients)		n/a	n/a
Ear, nose and throat surgery	52 days (33 patients)		122	102
General surgery	44 days (37 patients)		61	33
Gynaecology	12 days (10 patients)		26	37
Medical	88 days (12 patients)		78	21
Neurosurgery	n/a (0 patients)		n/a	n/a
Ophthalmology		296 days (42 patients)	236	156
Orthopaedic surgery	70 days (18 patients)		83	89
Plastic surgery	n/a (0 patients)		n/a	n/a
Urology	27 days (13 patients)		n/a	34
Vascular surgery	n/a (0 patients)		n/a	142

Median ⁵ waiting time (days) for patie	ents who received elec	ctive surgery by common procedures 7	Same period last year	Peer group (this period)
Abdominal hysterectomy	n/a (0 patients)		n/a	46
Cataract extraction		287 days (40 patients)	234	157
Cholecystectomy	* (< 5 patients)		*	42
Coronary artery bypass graft	n/a (0 patients)		n/a	n/a
Cystoscopy	* (6 patients)		n/a	28
Haemorrhoidectomy	n/a (0 patients)		*	42
Hysteroscopy	* (6 patients)		*	31
Inguinal herniorrhaphy	* (< 5 patients)		*	55
Myringoplasty / Tympanoplasty	n/a (0 patients)		n/a	*
Myringotomy	n/a (0 patients)		n/a	*
Other - General	n/a (0 patients)		*	19
Prostatectomy	* (< 5 patients)		n/a	34
Septoplasty	* (< 5 patients)		n/a	140
Tonsillectomy		273 days (22 patients)	236	144
Total hip replacement	n/a (0 patients)		n/a	n/a
Total knee replacement	n/a (0 patients)		n/a	n/a
Varicose veins stripping and ligation	n/a (0 patients)		n/a	141

More information is available on BHI's interactive portal at www.bhi.nsw.gov.au/healthcare_observer

Lithgow Health Service: Elective surgery waiting list

October to December 2017		Change since one year ago
Patients ready for surgery on waiting list at start of quarter: 300 patients	254	18%
Patients ready for surgery on waiting list at end of quarter: 296 patients	251	18%
Patients not ready for surgery 8 on waiting list at end of quarter: 19 patients	17	12%

Lithgow Health Service: Patients ready for elective surgery

as at 31st December 2017

October to December 2017

Р	atients ready for surgery on	waiting list by urgency category: 296 patie	nts	Same period last year	Change since one year ago
1	Urgent 1	< 5		< 5	*
2	Semi-urgent ¹	33 (11.1%)		21	60%
3	Non-urgent ²		263 (88.9%)	230	14%

Lithgow Health Service: Patients ready for elective surgery

as at 31st December 2017

Patients ready for elective surgery by specialty of surgeon: 296 patients

	As at 31 Dec 2017	Same time last year	Change since one year ago
All specialties	296	251	18%
Cardiothoracic surgery	0	0	n/a
Ear, nose and throat surgery	50	53	-6%
General surgery	57	34	68%
Gynaecology	< 5	< 5	*
Medical	20	17	18%
Neurosurgery	0	0	n/a
Ophthalmology	133	119	12%
Orthopaedic surgery	30	24	25%
Plastic surgery	0	0	n/a
Urology	< 5	0	n/a
Vascular surgery	0	0	n/a

Patients ready for elective surgery for common procedures ⁷

	As at 31 Dec 2017	Same time last year	Change since one year ago
Abdominal hysterectomy	< 5	< 5	*
Cataract extraction	127	114	11%
Cholecystectomy	5	< 5	n/a
Coronary artery bypass graft	0	< 5	n/a
Cystoscopy	< 5	< 5	n/a
Haemorrhoidectomy	0	< 5	n/a
Hysteroscopy	< 5	< 5	*
Inguinal herniorrhaphy	13	< 5	*
Myringoplasty / Tympanoplasty	0	< 5	n/a
Myringotomy	0	< 5	n/a
Other - General	0	< 5	n/a
Prostatectomy	< 5	< 5	n/a
Septoplasty	13	6	117%
Tonsillectomy	30	38	-21%
Total hip replacement	0	< 5	n/a
Total knee replacement	0	< 5	n/a
Varicose veins stripping and ligation	0	< 5	n/a

Lithgow Health Service: Patients ready for elective surgery

as at 31st December 2017

Patients ready for elective surgery, on the waiting list for longer than 12 months

	As at 31 Dec 2017	Same time last year
All specialties	0	0

- * Suppressed due to small numbers and to protect privacy. Relevant graphs are also suppressed.
- < 5 Less than five patients. For measures by urgency category, counts are included in an adjacent category. Relevant graphs are also suppressed.
- 1. Excluding staged procedures.
- 2. Excluding staged procedures and cystoscopy.
- 3. Including non-urgent cystoscopy.
- 4. Excludes the total number of days the patient was coded as 'not ready for surgery'.
- 5. This is the number of days it took for half of patients who received elective surgery during the period to be admitted and receive their surgery. The other half took equal to or longer than the median to be admitted for surgery.
- 6. This is the number of days it took for 90% of patients who received elective surgery during the period to be admitted and receive their surgery. The final 10% of patients took equal to or longer than the 90th percentile.
- 7. The procedures included in this list are procedures which are high volume; some may be associated with long waiting periods. For a description of these procedures see *Elective Surgery Glossary of Common Procedures*, *December 2012*.
- 8. Includes staged procedures, non-urgent cystoscopy, and patients currently not available for personal reasons.

For more information: For details of methods, see the *Technical Supplement: Elective surgery measures,* July to September 2016.

Note: All percentages rounded to whole numbers and therefore percentages may not add to 100%.

Source: Waiting List Collection On-Line System, NSW Health (extracted 23 January 2018.).