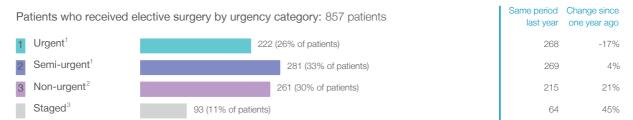
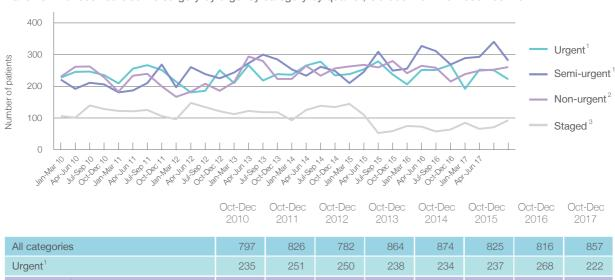
The Tweed Hospital: Elective surgery performed

October to December 2017



Patients who received elective surgery by urgency category by quarter, October 2012 to December 2017

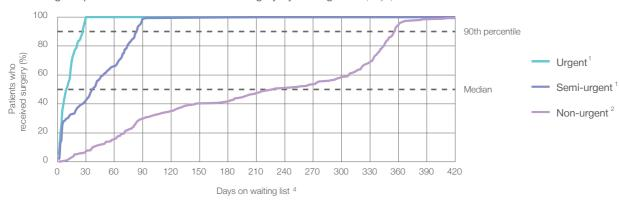


The Tweed Hospital: Time waited to receive elective surgery

October to December 2017

Peer group (this period) Same period Percentage of patients who received surgery within the clinically recommended timeframe last year Urgent 1 Recommended: 30 days 100% 100% 99.8% Semi-urgent¹ 98.9% 98.2% 98.9% Non-urgent 2 96.9% 99.1% 97.6%

Percentage of patients who received elective surgery by waiting time (days)



Waiting time (days) for people who rec	eived surgery by urgency cate	gory	Peer group (this period)	(same period last year)	(same period last year)	
1 Urgent: 1 222 patients						
Median time to receive surgery	10 days		13	11	13	
90th percentile time to receive surgery	27 days		27	27	27	
2 Semi-urgent: 1281 patients						
Median time to receive surgery	37 days		45	44	47	
90th percentile time to receive surgery	84 days		83	84	83	
3 Non-urgent: 2 261 patients						
Median time to receive surgery	228 days		259	247	257	
90th percentile time to receive surgery		356 days	354	353	358	

The Tweed Hospital: Time waited to receive elective surgery

October to December 2017

Median ⁵ waiting time (days) for patients who received elective surgery by specialty of surgeon		Same period last year	Peer group (this period)	
	Cardiothoracic surgery	* (< 5 patients)	n/a	*
	Ear, nose and throat surgery	71 days (137 patients)	61	252
	General surgery	16 days (204 patients)	20	45
	Gynaecology	71 days (87 patients)	43	41
	Medical	41 days (16 patients)	4	20
	Neurosurgery	n/a (0 patients)	n/a	n/a
	Ophthalmology	n/a (0 patients)	*	283
	Orthopaedic surgery	69 days (214 patients)	62	187
	Plastic surgery	n/a (0 patients)	n/a	63
	Urology	15 days (192 patients)	13	32
	Vascular surgery	* (6 patients)	*	25

Median 5 waiting time $(\mbox{\scriptsize days})$ for patients who received elective surgery by common procedures 7			Peer group (this period)
Abdominal hysterectomy	198 days (23 patients)	63	74
Cataract extraction	n/a (0 patients)	n/a	291
Cholecystectomy	64 days (11 patients)	18	57
Coronary artery bypass graft	n/a (0 patients)	n/a	*
Cystoscopy	15 days (84 patients)	12	29
Haemorrhoidectomy	* (< 5 patients)	*	60
Hysteroscopy	48 days (34 patients)	42	30
Inguinal herniorrhaphy	89 days (21 patients)	97	88
Myringoplasty / Tympanoplasty	* (5 patients)	*	317
Myringotomy	n/a (0 patients)	n/a	84
Other - General	15 days (26 patients)	8	26
Prostatectomy	16 days (28 patients)	18	56
Septoplasty	92 days (13 patients)	318	324
Tonsillectomy	66 days (32 patients)	49	276
Total hip replacement	59 days (22 patients)	65	245
Total knee replacement	191 days (45 patients)	87	284
Varicose veins stripping and ligation	n/a (0 patients)	*	136

More information is available on BHI's interactive portal at www.bhi.nsw.gov.au/healthcare_observer

The Tweed Hospital: Elective surgery waiting list

October to December 2017		Change since one year ago
Patients ready for surgery on waiting list at start of quarter: 882 patients	895	-1%
Patients ready for surgery on waiting list at end of quarter: 868 patients	935	-7%
Patients not ready for surgery 8 on waiting list at end of quarter: 465 patients	340	37%

The Tweed Hospital: Patients ready for elective surgery

as at 31st December 2017

October to December 2017

Patients ready for surgery on waiting list by urgency category: 868 patients

1	Urgent 1	15 (1.7%)		
2	Semi-urgent ¹		218 (25.1%)	
3	Non-urgent ²			635 (73.2%)

	Change since one year ago	
20	-25%	
195	12%	
720	-12%	

The Tweed Hospital: Patients ready for elective surgery

as at 31st December 2017

Patients ready for elective surgery by specialty of surgeon: 868 patients

	As at 31 Dec 2017	Same time last year	Change since one year ago
All specialties	868	935	-7%
Cardiothoracic surgery	0	0	n/a
Ear, nose and throat surgery	189	235	-20%
General surgery	230	195	18%
Gynaecology	146	157	-7%
Medical	21	6	250%
Neurosurgery	0	0	n/a
Ophthalmology	0	0	n/a
Orthopaedic surgery	224	275	-19%
Plastic surgery	0	0	n/a
Urology	58	67	-13%
Vascular surgery	0	0	n/a

Patients ready for elective surgery for common procedures ⁷

	As at 31 Dec 2017	Same time last year	Change since one year ago
			/
Abdominal hysterectomy	34	40	-15%
Cataract extraction	0	< 5	n/a
Cholecystectomy	15	17	-12%
Coronary artery bypass graft	0	< 5	n/a
Cystoscopy	19	19	0%
Haemorrhoidectomy	10	6	67%
Hysteroscopy	46	44	5%
Inguinal herniorrhaphy	63	37	70%
Myringoplasty / Tympanoplasty	17	13	31%
Myringotomy	0	< 5	n/a
Other - General	17	28	-39%
Prostatectomy	7	13	-46%
Septoplasty	27	30	-10%
Tonsillectomy	53	54	-2%
Total hip replacement	46	39	18%
Total knee replacement	73	92	-21%
Varicose veins stripping and ligation	0	< 5	n/a

The Tweed Hospital: Patients ready for elective surgery

as at 31st December 2017

Patients ready for elective surgery, on the waiting list for longer than 12 months

	As at 31 Dec 2017 Same time last y	
All specialties	< 5	0

- * Suppressed due to small numbers and to protect privacy. Relevant graphs are also suppressed.
- < 5 Less than five patients. For measures by urgency category, counts are included in an adjacent category. Relevant graphs are also suppressed.
- 1. Excluding staged procedures.
- 2. Excluding staged procedures and cystoscopy.
- 3. Including non-urgent cystoscopy.
- 4. Excludes the total number of days the patient was coded as 'not ready for surgery'.
- 5. This is the number of days it took for half of patients who received elective surgery during the period to be admitted and receive their surgery. The other half took equal to or longer than the median to be admitted for surgery.
- 6. This is the number of days it took for 90% of patients who received elective surgery during the period to be admitted and receive their surgery. The final 10% of patients took equal to or longer than the 90th percentile.
- 7. The procedures included in this list are procedures which are high volume; some may be associated with long waiting periods. For a description of these procedures see *Elective Surgery Glossary of Common Procedures, December 2012*.
- 8. Includes staged procedures, non-urgent cystoscopy, and patients currently not available for personal reasons.

For more information: For details of methods, see the *Technical Supplement: Elective surgery measures,* July to September 2016.

Note: All percentages rounded to whole numbers and therefore percentages may not add to 100%.

Source: Waiting List Collection On-Line System, NSW Health (extracted 23 January 2018.).