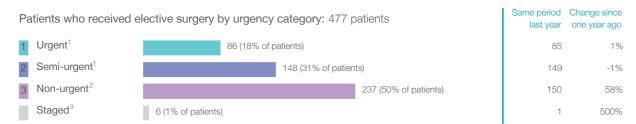
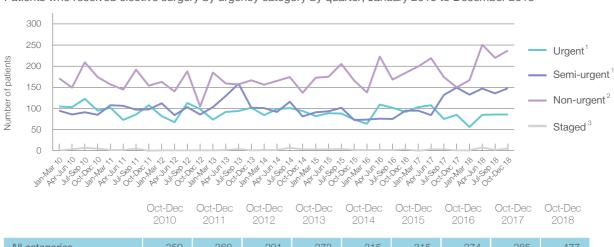
Goulburn Base Hospital and Health Service: Elective surgery performed

October to December 2018



Patients who received elective surgery by urgency category by quarter, January 2010 to December 2018

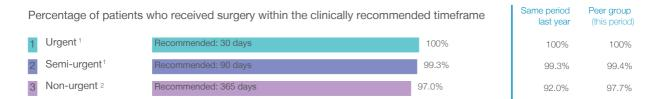


| All categories | 359 | 360 | 291 | 372 | 315 | 315 | 374 | 385 | 477 |
|--------------------------|-----|-----|-----|-----|-----|-----|-----|-----|-----|
| Urgent ¹ | 95 | 108 | 99 | 102 | 94 | 74 | 92 | 85 | 86 |
| Semi-urgent ¹ | 85 | 98 | 86 | 102 | 81 | 73 | 95 | 149 | 148 |
| Non-urgent ² | 174 | 154 | 105 | 167 | 137 | 166 | 184 | 150 | 237 |
| Staged ³ | 5 | 0 | 1 | 1 | 3 | 2 | 3 | 1 | 6 |

This hospital

Peer group

Goulburn Base Hospital and Health Service: Time waited to receive elective surgery October to December 2018



Percentage of patients who received elective surgery by waiting time (days)



| Waiting time (days) for people who received surgery by | urgency category | Peer group (this period) | (same period last year) | (same period last year) |
|--|------------------|-----------------------------|----------------------------|----------------------------|
| 1 Urgent: 1 86 patients | | | | |
| Median time to receive surgery 14 days | | 13 | 13 | 14 |
| 90th percentile time to receive surgery * | | 27 | * | 27 |
| 2 Semi-urgent: 1 148 patients | | | | |
| Median time to receive surgery 54 days | | 49 | 41 | 49 |
| 90th percentile time to receive surgery 83 days | | 83 | 84 | 81 |
| 3 Non-urgent: 2 237 patients | | | | |
| Median time to receive surgery | 269 days | 260 | 274 | 254 |
| 90th percentile time to receive surgery | 353 days | 356 | 364 | 352 |

Goulburn Base Hospital and Health Service: Time waited to receive elective surgery October to December 2018

| Median ⁵ waiting time (days) for patients who received elective surgery by specialty of surgeon | | | Same period last year | Peer group (this period) |
|--|------------------------|-------------------------|-----------------------|-----------------------------|
| Cardiothoracic surgery | n/a (0 patients) | | n/a | n/a |
| Ear, nose and throat surgery | * (< 5 patients) | | * | 266 |
| General surgery | 49 days (213 patients) | | 41 | 41 |
| Gynaecology | 24 days (69 patients) | | 13 | 35 |
| Medical | * (< 5 patients) | | n/a | 8 |
| Neurosurgery | n/a (0 patients) | | n/a | n/a |
| Ophthalmology | | 309 days (76 patients) | 274 | 281 |
| Orthopaedic surgery | | 290 days (114 patients) | 287 | 180 |
| Plastic surgery | n/a (0 patients) | | n/a | 68 |
| Urology | n/a (0 patients) | | n/a | 34 |
| Vascular surgery | n/a (0 patients) | | n/a | 115 |

| Median ⁵ waiting time (days) for patie | nts who received elective surgery | by common procedures 7 | Same period last year | Peer group (this period) |
|---|-----------------------------------|------------------------|--------------------------|--------------------------|
| Abdominal hysterectomy | * (6 patients) | | * | 59 |
| Cataract extraction | 3 | 09 days (76 patients) | 274 | 285 |
| Cholecystectomy | 71 days (17 patients) | | 58 | 45 |
| Coronary artery bypass graft | n/a (0 patients) | | n/a | n/a |
| Cystoscopy | 29 days (13 patients) | | 43 | 28 |
| Haemorrhoidectomy | 81 days (10 patients) | | * | 58 |
| Hysteroscopy | 27 days (27 patients) | | 13 | 28 |
| Inguinal herniorrhaphy | 80 days (15 patients) | | 87 | 67 |
| Myringoplasty / Tympanoplasty | n/a (0 patients) | | n/a | * |
| Myringotomy | n/a (0 patients) | | n/a | * |
| Other - General | 19 days (23 patients) | | 23 | 26 |
| Prostatectomy | * (< 5 patients) | | * | 107 |
| Septoplasty | n/a (0 patients) | | n/a | 343 |
| Tonsillectomy | * (< 5 patients) | | * | 279 |
| Total hip replacement | | 339 days (30 patients) | 348 | 225 |
| Total knee replacement | | 327 days (24 patients) | 359 | 284 |
| Varicose veins stripping and ligation | * (< 5 patients) | | * | 171 |

Goulburn Base Hospital and Health Service: Elective surgery waiting list

October to December 2018

Patients ready for surgery on waiting list at start of quarter: 762 patients

762 patients

763 patients

765 patients

766 patients

767 patients

768 patients

Patients not ready for surgery 8 on waiting list at end of quarter: 50 patients 45 11%

Goulburn Base Hospital and Health Service: Patients ready for elective surgery

as at 31st December 2018

Patients ready for surgery on waiting list by urgency category: 733 patients

| 1 | Urgent 1 | < 5 | |
|---|--------------------------|------------|-------------|
| 2 | Semi-urgent ¹ | 86 (11.7%) | |
| 3 | Non-urgent ² | | 647 (88.3%) |

Same period Change since

last year one year ago

Goulburn Base Hospital and Health Service: Patients ready for elective surgery as at 31st December 2018

Patients ready for elective surgery by specialty of surgeon: 733 patients

| | As at 31 Dec 2018 | Same time last year | Change since one year ago |
|------------------------------|-------------------|---------------------|---------------------------|
| | | | |
| All specialties | 733 | 711 | 3% |
| Cardiothoracic surgery | 0 | 0 | n/a |
| Ear, nose and throat surgery | 0 | < 5 | * |
| General surgery | 206 | 159 | 30% |
| Gynaecology | 22 | 21 | 5% |
| Medical | 0 | 0 | n/a |
| Neurosurgery | 0 | 0 | n/a |
| Ophthalmology | 185 | 185 | 0% |
| Orthopaedic surgery | 320 | 344 | -7% |
| Plastic surgery | 0 | 0 | n/a |
| Urology | 0 | 0 | n/a |
| Vascular surgery | 0 | 0 | n/a |

Patients ready for elective surgery for common procedures ⁷

| | As at 31 Dec 2018 | Same time last year | Change since one year ago |
|---------------------------------------|-------------------|---------------------|---------------------------|
| Abdominal hysterectomy | < 5 | < 5 | * |
| Cataract extraction | 185 | 185 | 0% |
| Cholecystectomy | 26 | 23 | 13% |
| Coronary artery bypass graft | 0 | < 5 | n/a |
| Cystoscopy | < 5 | < 5 | * |
| Haemorrhoidectomy | < 5 | < 5 | * |
| Hysteroscopy | 5 | 10 | -50% |
| Inguinal herniorrhaphy | 32 | 18 | 78% |
| Myringoplasty / Tympanoplasty | 0 | < 5 | n/a |
| Myringotomy | 0 | < 5 | n/a |
| Other - General | 16 | 10 | 60% |
| Prostatectomy | 0 | < 5 | * |
| Septoplasty | 0 | < 5 | n/a |
| Tonsillectomy | 10 | 13 | -23% |
| Total hip replacement | 79 | 86 | -8% |
| Total knee replacement | 127 | 130 | -2% |
| Varicose veins stripping and ligation | 5 | < 5 | * |

Goulburn Base Hospital and Health Service: Patients ready for elective surgery as at 31st December 2018

Patients ready for elective surgery, on the waiting list for longer than 12 months

| | As at 31 Dec 2018 | Same time last year |
|-----------------|-------------------|---------------------|
| | | |
| All specialties | 0 | 7 |

- * Suppressed due to small numbers and to protect privacy. Relevant graphs are also suppressed.
- < 5 Less than five patients. For measures by urgency category, counts are included in an adjacent category. Relevant graphs are also suppressed.
- 1. Excluding staged procedures.
- 2. Excluding staged procedures and cystoscopy.
- 3. Including non-urgent cystoscopy.
- 4. Excludes the total number of days the patient was coded as 'not ready for surgery'.
- 5. This is the number of days it took for half of patients who received elective surgery during the period to be admitted and receive their surgery. The other half took equal to or longer than the median to be admitted for surgery.
- 6. This is the number of days it took for 90% of patients who received elective surgery during the period to be admitted and receive their surgery. The final 10% of patients took equal to or longer than the 90th percentile.
- 7. The procedures included in this list are procedures which are high volume; some may be associated with long waiting periods. For a description of these procedures see *Elective Surgery Glossary of Common Procedures*, *December 2012*.
- 8. Includes staged procedures, non-urgent cystoscopy, and patients currently not available for personal reasons.

For more information: For details of methods, see the *Technical Supplement: Emergency department, ambulance, admitted patients and elective surgery, October to December 2018.*

Note: All percentages rounded to whole numbers and therefore percentages may not add to 100%.

Source: Waiting List Collection On-Line System, NSW Health (extracted 21 January 2019.).