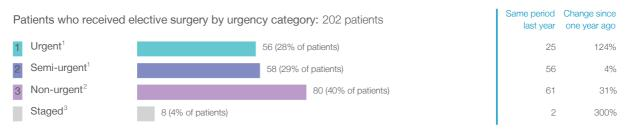
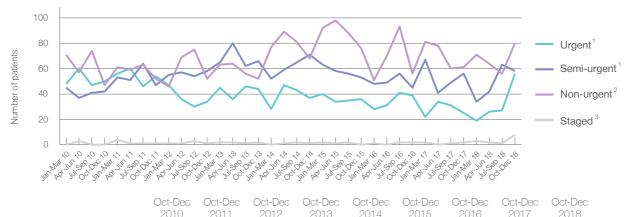
Moruya District Hospital: Elective surgery performed

October to December 2018



Patients who received elective surgery by urgency category by quarter, January 2010 to December 2018



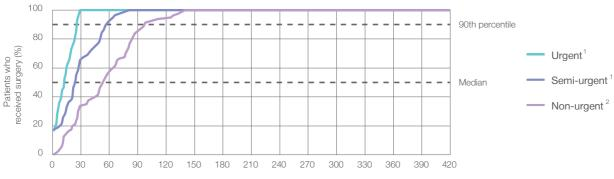
	2010	2011	2012	2010	2011	2010	2010	2011	2010
All categories	139	154	145	164	177	165	142	144	202
Urgent ¹	50	54	34	44	37	36	39	25	56
Semi-urgent ¹	42	47	58	66	71	53	45	56	58
Non-urgent ²	47	52	52	52	68	76	56	61	80
Staged ³	0	1	1	2	1	0	2	2	8

Moruya District Hospital: Time waited to receive elective surgery

October to December 2018

Percentage of patients who received surgery within the clinically recommended timeframe				Same period last year	Peer group (this period)
1	Urgent ¹	Recommended: 30 days	100%	100%	100%
2	Semi-urgent ¹	Recommended: 90 days	100%	100%	99.7%
3	Non-urgent 2	Recommended: 365 days	100%	100%	99.2%

Percentage of patients who received elective surgery by waiting time (days)



Days on waiting list ⁴

Waiting time (days) for people who received	red surgery by urgency category	Peer group (this period)	This hospital (same period last year)	Peer group (same period last year)
1 Urgent: ¹ 56 patients				
Median time to receive surgery	13 days	13	9	9
90th percentile time to receive surgery *		26	*	26
2 Semi-urgent: 158 patients				
Median time to receive surgery	25 days	41	37	39
90th percentile time to receive surgery *		77	*	77
3 Non-urgent: ² 80 patients				
Median time to receive surgery	54 days	136	67	147
90th percentile time to receive surgery *		316	*	308

Moruya District Hospital: Time waited to receive elective surgery

October to December 2018

Median ⁵ waiting time (days) for patien	ts who received elective surgery by specialty of surgeon	Same period last year	Peer group (this period)
Cardiothoracic surgery	n/a (0 patients)	n/a	n/a
Ear, nose and throat surgery	n/a (0 patients)	n/a	202
General surgery	24 days (133 patients)	53	36
Gynaecology	37 days (69 patients)	38	37
Medical	n/a (0 patients)	n/a	26
Neurosurgery	n/a (0 patients)	n/a	n/a
Ophthalmology	n/a (0 patients)	n/a	136
Orthopaedic surgery	n/a (0 patients)	n/a	107
Plastic surgery	n/a (0 patients)	n/a	n/a
Urology	n/a (0 patients)	n/a	33
Vascular surgery	n/a (0 patients)	n/a	237

Median ⁵ waiting time (days) for patients who received elective surgery by common procedures ⁷	Same period last year	Peer group (this period)
Abdominal hysterectomy * (< 5 patients)	*	69
Cataract extraction n/a (0 patients)	n/a	161
Cholecystectomy 26 days (10 patients)	44	49
Coronary artery bypass graft n/a (0 patients)	n/a	n/a
Cystoscopy n/a (0 patients)	n/a	31
Haemorrhoidectomy * (< 5 patients)	*	45
Hysteroscopy 27 days (26 patients)	22	33
Inguinal herniorrhaphy 25 days (21 patients)	63	66
Myringoplasty / Tympanoplasty n/a (0 patients)	n/a	*
Myringotomy n/a (0 patients)	n/a	*
Other - General * (9 patients)	*	25
Prostatectomy n/a (0 patients)	n/a	79
Septoplasty n/a (0 patients)	n/a	282
Tonsillectomy n/a (0 patients)	n/a	260
Total hip replacement n/a (0 patients)	n/a	n/a
Total knee replacement n/a (0 patients)	n/a	n/a
Varicose veins stripping and ligation n/a (0 patients)	n/a	234

Same period Change since

More information is available on BHI's interactive portal at www.bhi.nsw.gov.au/healthcare_observer

Moruya District Hospital: Elective surgery waiting list	Same period	Change since
October to December 2018	last year	one year ago
Patients ready for surgery on waiting list at start of quarter: 87 patients	97	-10%
Patients ready for surgery on waiting list at end of quarter: 67 patients	48	40%
Patients not ready for surgery ⁸ on waiting list at end of quarter: 19 patients	46	-59%

Moruya District Hospital: Patients ready for elective surgery as at 31st December 2018

Patients ready for surgery on waiting list by urgency category: 67 patients



Moruya District Hospital: Patients ready for elective surgery

as at 31st December 2018

Patients ready for elective surgery by specialty of surgeon: 67 patients

	As at 31 Dec 2018	Same time last year	Change since one year ago
All specialties	67	48	40%
Cardiothoracic surgery	0	0	n/a
Ear, nose and throat surgery	0	0	n/a
General surgery	28	38	-26%
Gynaecology	39	10	290%
Medical	0	0	n/a
Neurosurgery	0	0	n/a
Ophthalmology	0	0	n/a
Orthopaedic surgery	0	0	n/a
Plastic surgery	0	0	n/a
Urology	0	0	n/a
Vascular surgery	0	0	n/a

Patients ready for elective surgery for common procedures ⁷

	As at 31 Dec 2018	Same time last year	Change since one year ago
Abdominal hysterectomy	< 5	< 5	*
Cataract extraction	0	< 5	n/a
Cholecystectomy	< 5	6	*
Coronary artery bypass graft	0	< 5	n/a
Cystoscopy	0	< 5	n/a
Haemorrhoidectomy	< 5	< 5	n/a
Hysteroscopy	14	< 5	*
Inguinal herniorrhaphy	< 5	8	*
Myringoplasty / Tympanoplasty	0	< 5	n/a
Myringotomy	0	< 5	n/a
Other - General	0	< 5	*
Prostatectomy	0	< 5	n/a
Septoplasty	0	< 5	n/a
Tonsillectomy	0	< 5	n/a
Total hip replacement	0	< 5	n/a
Total knee replacement	0	< 5	n/a
Varicose veins stripping and ligation	0	< 5	*

Moruya District Hospital: Patients ready for elective surgery

as at 31st December 2018

Patients ready for elective surgery, on the waiting list for longer than 12 months

	As at 31 Dec 2018	Same time last year
All specialties	0	0

- Suppressed due to small numbers and to protect privacy. Relevant graphs are also suppressed.
- < 5 Less than five patients. For measures by urgency category, counts are included in an adjacent category. Relevant graphs are also suppressed.
- 1. Excluding staged procedures.
- 2. Excluding staged procedures and cystoscopy.
- 3. Including non-urgent cystoscopy.
- 4. Excludes the total number of days the patient was coded as 'not ready for surgery'.
- 5. This is the number of days it took for half of patients who received elective surgery during the period to be admitted and receive their surgery. The other half took equal to or longer than the median to be admitted for surgery.
- 6. This is the number of days it took for 90% of patients who received elective surgery during the period to be admitted and receive their surgery. The final 10% of patients took equal to or longer than the 90th percentile.
- 7. The procedures included in this list are procedures which are high volume; some may be associated with long waiting periods. For a description of these procedures see *Elective Surgery Glossary of Common Procedures, December 2012.*
- 8. Includes staged procedures, non-urgent cystoscopy, and patients currently not available for personal reasons.
- For more information: For details of methods, see the *Technical Supplement: Emergency department, ambulance, admitted patients and elective surgery, October to December 2018.*

Note: All percentages rounded to whole numbers and therefore percentages may not add to 100%.

Source: Waiting List Collection On-Line System, NSW Health (extracted 21 January 2019.).