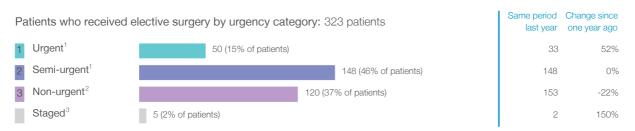
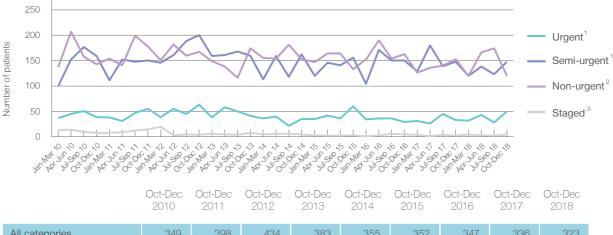
Ryde Hospital: Elective surgery performed October to December 2018



Patients who received elective surgery by urgency category by quarter, January 2010 to December 2018

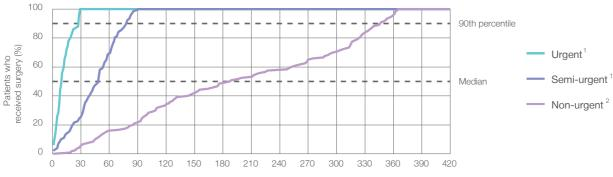


All categories	349	398	434	383	355	352	347	336	323
Urgent ¹	39	55	63	41	35	60	29	33	50
Semi-urgent ¹	159	150	200	160	162	156	150	148	148
Non-urgent ²	143	178	167	174	153	133	163	153	120
Staged ³	8	15	4	8	5	3	5	2	5

Ryde Hospital: Time waited to receive elective surgery October to December 2018

Peer group (this period) Same period Percentage of patients who received surgery within the clinically recommended timeframe last year Urgent¹ Recommended: 30 days 100% 1 100% 100% Semi-urgent¹ 99.3% 99.4% 2 Recommended: 90 days 99.3% Non-urgent 2 3 Recommended: 365 days 100% 100% 97.7%

Percentage of patients who received elective surgery by waiting time (days)





Waiting time (days) for people who re	eceived surgery by urgency category	Peer group (this period)	This hospital (same period last year)	Peer group (same period last year)
1 Urgent: ¹ 50 patients				
Median time to receive surgery	10 days	13	11	14
90th percentile time to receive surgery	*	27	*	27
2 Semi-urgent: 1148 patients				
Median time to receive surgery	49 days	49	39	49
90th percentile time to receive surgery	78 days	83	72	81
3 Non-urgent: ² 120 patients				
Median time to receive surgery	188 days	260	166	254
90th percentile time to receive surgery	347 days	356	329	352

Ryde Hospital: Time waited to receive elective surgery

October to December 2018

Median ⁵ waiting time (days) for patients who received elective surgery by specialty of surgeon			Same period last year	Peer group (this period)
Cardiothoracic surgery	n/a (0 patients)		n/a	n/a
Ear, nose and throat surgery		326 days (35 patients)	307	266
General surgery	50 days (134 patients)		37	41
Gynaecology	30 days (52 patients)		42	35
Medical	* (< 5 patients)		n/a	8
Neurosurgery	n/a (0 patients)		n/a	n/a
Ophthalmology	n/a (0 patients)		n/a	281
Orthopaedic surgery	67 days (88 patients)		138	180
Plastic surgery	n/a (0 patients)		n/a	68
Urology	* (9 patients)		27	34
Vascular surgery	* (< 5 patients)		*	115

Median ⁵ waiting time (days) for patient	nts who received elective surgery by common procedures $^{\rm 7}$	Same period last year	Peer group (this period)
Abdominal hysterectomy	* (< 5 patients)	*	59
Cataract extraction	n/a (0 patients)	n/a	285
Cholecystectomy	49 days (42 patients)	44	45
Coronary artery bypass graft	n/a (0 patients)	n/a	n/a
Cystoscopy	9 days (10 patients)	*	28
Haemorrhoidectomy	* (5 patients)	*	58
Hysteroscopy	30 days (37 patients)	48	28
Inguinal herniorrhaphy	58 days (26 patients)	40	67
Myringoplasty / Tympanoplasty	n/a (0 patients)	n/a	*
Myringotomy	n/a (0 patients)	n/a	*
Other - General	* (< 5 patients)	*	26
Prostatectomy	n/a (0 patients)	n/a	107
Septoplasty	330 days (20 patients)	343	343
Tonsillectomy	* (5 patients)	*	279
Total hip replacement	82 days (17 patients)	170	225
Total knee replacement	105 days (24 patients)	178	284
Varicose veins stripping and ligation	* (< 5 patients)	*	171

Ryde Hospital

More information is available on BHI's interactive portal at www.bhi.nsw.gov.au/healthcare_observer

Ryde Hospital: Elective surgery waiting list October to December 2018	Same period last year	Change since one year ago
Patients ready for surgery on waiting list at start of quarter: 297 patients	320	-7%
Patients ready for surgery on waiting list at end of quarter: 260 patients	252	3%
Patients not ready for surgery ⁸ on waiting list at end of quarter: 82 patients	57	44%

Ryde Hospital: Patients ready for elective surgery as at 31st December 2018

Patients ready for surgery on waiting list by urgency category:	260 patients	Same period last year	Change since one year ago
1 Urgent ¹ 0 (0%)		0	
2 Semi-urgent ¹ 62 (23.8%)		57	9%
3 Non-urgent ²	198 (76.2%)	195	2%

Ryde Hospital: Patients ready for elective surgery

as at 31st December 2018

Patients ready for elective surgery by specialty of surgeon: 260 patients

	As at 31 Dec 2018	Same time last year	Change since one year ago
All specialties	260	252	3%
Cardiothoracic surgery	0	0	n/a
Ear, nose and throat surgery	6	5	20%
General surgery	100	89	12%
Gynaecology	30	28	7%
Medical	< 5	0	n/a
Neurosurgery	0	0	n/a
Ophthalmology	0	0	n/a
Orthopaedic surgery	118	121	-2%
Plastic surgery	0	0	n/a
Urology	< 5	< 5	*
Vascular surgery	< 5	6	*

Patients ready for elective surgery for common procedures ⁷

	As at 31 Dec 2018	Same time last year	Change since one year ago
Abdominal hysterectomy	< 5	< 5	n/a
Cataract extraction	0	< 5	n/a
Cholecystectomy	25	25	0%
Coronary artery bypass graft	0	< 5	n/a
Cystoscopy	< 5	< 5	*
Haemorrhoidectomy	5	< 5	*
Hysteroscopy	20	21	-5%
Inguinal herniorrhaphy	29	27	7%
Myringoplasty / Tympanoplasty	0	< 5	n/a
Myringotomy	0	< 5	n/a
Other - General	0	< 5	n/a
Prostatectomy	0	< 5	n/a
Septoplasty	< 5	< 5	*
Tonsillectomy	0	< 5	*
Total hip replacement	18	24	-25%
Total knee replacement	36	34	6%
Varicose veins stripping and ligation	< 5	6	*

Ryde Hospital: Patients ready for elective surgery as at 31st December 2018

Patients ready for elective surgery, on the waiting list for longer than 12 months

As at 31 Dec 2018	Same time last year
0	0

Suppressed due to small numbers and to protect privacy. Relevant graphs are also suppressed.

- < 5 Less than five patients. For measures by urgency category, counts are included in an adjacent category. Relevant graphs are also suppressed.
- 1. Excluding staged procedures.
- 2. Excluding staged procedures and cystoscopy.
- 3. Including non-urgent cystoscopy.
- 4. Excludes the total number of days the patient was coded as 'not ready for surgery'.
- 5. This is the number of days it took for half of patients who received elective surgery during the period to be admitted and receive their surgery. The other half took equal to or longer than the median to be admitted for surgery.
- 6. This is the number of days it took for 90% of patients who received elective surgery during the period to be admitted and receive their surgery. The final 10% of patients took equal to or longer than the 90th percentile.
- 7. The procedures included in this list are procedures which are high volume; some may be associated with long waiting periods. For a description of these procedures see *Elective Surgery Glossary of Common Procedures, December 2012.*
- 8. Includes staged procedures, non-urgent cystoscopy, and patients currently not available for personal reasons.
- For more information: For details of methods, see the *Technical Supplement: Emergency department, ambulance, admitted patients and elective surgery, October to December 2018.*

Note: All percentages rounded to whole numbers and therefore percentages may not add to 100%.

Source: Waiting List Collection On-Line System, NSW Health (extracted 21 January 2019.).