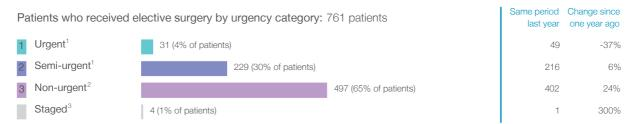
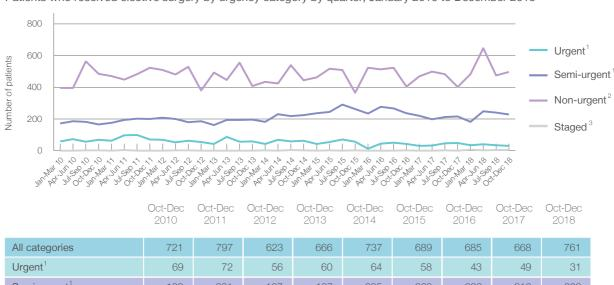
Shellharbour Hospital: Elective surgery performed

October to December 2018



Patients who received elective surgery by urgency category by quarter, January 2010 to December 2018

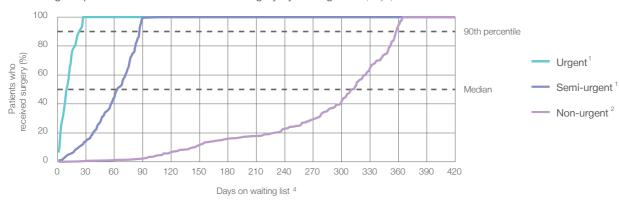


Shellharbour Hospital: Time waited to receive elective surgery

October to December 2018

Peer group (this period) Same period Percentage of patients who received surgery within the clinically recommended timeframe last year Urgent 1 Recommended: 30 days 100% 100% 100% Semi-urgent¹ 99.6% 99.4% 100% Non-urgent 2 100% 100% 97.7%

Percentage of patients who received elective surgery by waiting time (days)



Waiting time (days) for people who rec	eived surgery by urgency categ	1()r V	leer group his period)	(same period last year)	(same period last year)	
1 Urgent: 1 31 patients						
Median time to receive surgery	11 days		13	16	14	
90th percentile time to receive surgery	*		27	*	27	
2 Semi-urgent: 1 229 patients						
Median time to receive surgery	64 days		49	64	49	
90th percentile time to receive surgery	87 days		83	80	81	
3 Non-urgent: 2 497 patients						
Median time to receive surgery	31	1 days	260	308	254	
90th percentile time to receive surgery		358 days	356	343	352	

Shellharbour Hospital: Time waited to receive elective surgery

October to December 2018

Median ⁵ waiting time (days) for patients who received elective surgery by specialty of surgeon			Same period last year	Peer group (this period)
Cardiothoracic surgery	n/a (0 patients)		n/a	n/a
Ear, nose and throat surgery	n/a (0 patients)		n/a	266
General surgery	94 days (104 patients)		79	41
Gynaecology	71 days (104 patients)		64	35
Medical	n/a (0 patients)		n/a	8
Neurosurgery	n/a (0 patients)		n/a	n/a
Ophthalmology		309 days (388 patients)	307	281
Orthopaedic surgery		296 days (94 patients)	274	180
Plastic surgery	78 days (71 patients)		58	68
Urology	n/a (0 patients)		n/a	34
Vascular surgery	n/a (0 patients)		n/a	115

Median ⁵ waiting time (days) for patients who received elective surgery by common procedures ⁷			Peer group (this period)
Abdominal hysterectomy	* (< 5 patients)	*	59
Cataract extraction	310 days (368 patients)	308	285
Cholecystectomy	83 days (25 patients)	39	45
Coronary artery bypass graft	n/a (0 patients)	n/a	n/a
Cystoscopy	n/a (0 patients)	n/a	28
Haemorrhoidectomy	* (< 5 patients)	*	58
Hysteroscopy	62 days (52 patients)	55	28
Inguinal herniorrhaphy	138 days (32 patients)	99	67
Myringoplasty / Tympanoplasty	n/a (0 patients)	n/a	*
Myringotomy	n/a (0 patients)	n/a	*
Other - General	* (9 patients)	*	26
Prostatectomy	n/a (0 patients)	n/a	107
Septoplasty	n/a (0 patients)	n/a	343
Tonsillectomy	n/a (0 patients)	n/a	279
Total hip replacement	n/a (0 patients)	n/a	225
Total knee replacement	n/a (0 patients)	n/a	284
Varicose veins stripping and ligation	n/a (0 patients)	n/a	171

More information is available on BHI's interactive portal at www.bhi.nsw.gov.au/healthcare_observer

Shellharbour Hospital: Elective surgery waiting list

October to December 2018		Change since one year ago
Patients ready for surgery on waiting list at start of quarter: 2,077 patients	1,711	21%
Patients ready for surgery on waiting list at end of quarter: 1,855 patients	1,879	-1%
Patients not ready for surgery 8 on waiting list at end of quarter: 113 patients	103	10%

Shellharbour Hospital: Patients ready for elective surgery

as at 31st December 2018

October to December 2018

Ρ	atients ready for surgery on	waiting list by urgency category: 1,855 patie	ents	Same period last year	Change since one year ago
1	Urgent 1	< 5		< 5	*
2	Semi-urgent ¹	153 (8.2%)		125	22%
3	Non-urgent ²		1,702 (91.8%)	1 754	-3%

Shellharbour Hospital: Patients ready for elective surgery

as at 31st December 2018

Patients ready for elective surgery by specialty of surgeon: 1,855 patients

	As at 31 Dec 2018	Same time last year	Change since one year ago
	4.055	4.070	10/
All specialties	1,855	1,879	-1%
Cardiothoracic surgery	0	0	n/a
Ear, nose and throat surgery	0	0	n/a
General surgery	163	184	-11%
Gynaecology	131	164	-20%
Medical	0	< 5	*
Neurosurgery	0	0	n/a
Ophthalmology	1,299	1,204	8%
Orthopaedic surgery	214	258	-17%
Plastic surgery	48	68	-29%
Urology	0	0	n/a
Vascular surgery	0	0	n/a

Patients ready for elective surgery for common procedures ⁷

	As at 31 Dec 2018	Same time last year	Change since one year ago
			470/
Abdominal hysterectomy	5	6	-17%
Cataract extraction	1,218	1,144	6%
Cholecystectomy	33	35	-6%
Coronary artery bypass graft	0	< 5	n/a
Cystoscopy	0	< 5	n/a
Haemorrhoidectomy	9	6	50%
Hysteroscopy	46	58	-21%
Inguinal herniorrhaphy	58	78	-26%
Myringoplasty / Tympanoplasty	0	< 5	n/a
Myringotomy	0	< 5	n/a
Other - General	8	6	33%
Prostatectomy	0	< 5	n/a
Septoplasty	0	< 5	n/a
Tonsillectomy	0	< 5	n/a
Total hip replacement	0	< 5	n/a
Total knee replacement	0	< 5	n/a
Varicose veins stripping and ligation	0	< 5	n/a

Shellharbour Hospital: Patients ready for elective surgery

as at 31st December 2018

Patients ready for elective surgery, on the waiting list for longer than 12 months

	As at 31 Dec 2018	Same time last year
All appointing	0	0
All specialties	U	U

- * Suppressed due to small numbers and to protect privacy. Relevant graphs are also suppressed.
- < 5 Less than five patients. For measures by urgency category, counts are included in an adjacent category. Relevant graphs are also suppressed.
- 1. Excluding staged procedures.
- 2. Excluding staged procedures and cystoscopy.
- 3. Including non-urgent cystoscopy.
- 4. Excludes the total number of days the patient was coded as 'not ready for surgery'.
- 5. This is the number of days it took for half of patients who received elective surgery during the period to be admitted and receive their surgery. The other half took equal to or longer than the median to be admitted for surgery.
- 6. This is the number of days it took for 90% of patients who received elective surgery during the period to be admitted and receive their surgery. The final 10% of patients took equal to or longer than the 90th percentile.
- 7. The procedures included in this list are procedures which are high volume; some may be associated with long waiting periods. For a description of these procedures see *Elective Surgery Glossary of Common Procedures, December 2012.*
- 8. Includes staged procedures, non-urgent cystoscopy, and patients currently not available for personal reasons.

For more information: For details of methods, see the *Technical Supplement: Emergency department, ambulance, admitted patients and elective surgery, October to December 2018.*

Note: All percentages rounded to whole numbers and therefore percentages may not add to 100%.

Source: Waiting List Collection On-Line System, NSW Health (extracted 21 January 2019.).