

## Hospital Quarterly

# Performance Profiles

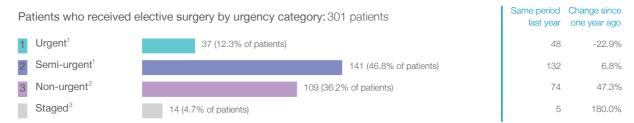
**Elective Surgery** 

Far West Local Health District

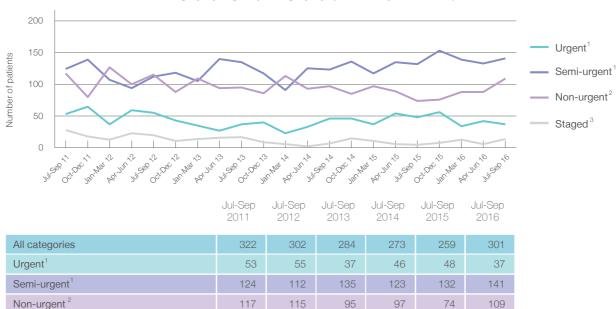
#### Broken Hill Base Hospital: Elective surgery performed

July to September 2016

Staged<sup>3</sup>



Patients who received elective surgery by urgency category by quarter, July 2011 to September 2016



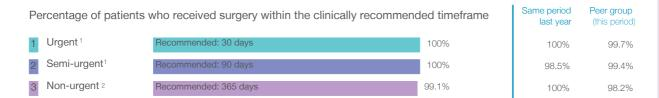
20

17

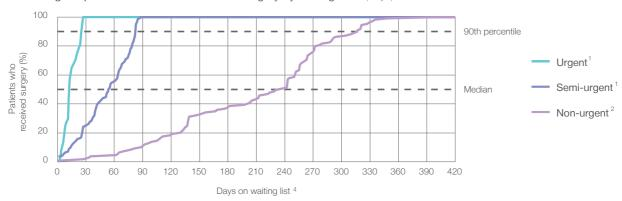
28

14

### **Broken Hill Base Hospital:** Time waited to receive elective surgery July to September 2016



Percentage of patients who received elective surgery by waiting time (days)



Waiting time (days) for people who received surgery by urgency category			Peer group (this period)	(same period last year)	(same period last year)	
1 Urgent: 1 37 patients						
Median time to receive surgery	13 days		15	13	14	
90th percentile time to receive surgery	*		27	*	26	
2 Semi-urgent: 1141 patients						
Median time to receive surgery	54 days		47	48	49	
90th percentile time to receive surgery	83 days		80	77	80	
3 Non-urgent: 2 109 patients						
Median time to receive surgery	24	42 days	247	263	264	
90th percentile time to receive surgery		317 days	349	*	342	

### **Broken Hill Base Hospital:** Time waited to receive elective surgery July to September 2016

Median <sup>5</sup> waiting time (days) for patients who received elective surgery by specialty of surgeon		Same period last year	Peer group (this period)		
Cardiothoracic surgery	n/a (0 patient	ts)		n/a	n/a
Ear, nose and throat surgery		133 days (2	29 patients)	n/a	141
General surgery	62 d	ays (68 patients	3)	22	43
Gynaecology	15 days (2	5 patients)		15	44
Medical	n/a (0 patient	ts)		n/a	11
Neurosurgery	n/a (0 patient	ts)		n/a	n/a
Ophthalmology			243 days (61 patients)	267	270
Orthopaedic surgery	79	days (55 patier	nts)	101	147
Plastic surgery	78	days (23 patier	nts)	56	51
Urology	27 days (	(36 patients)		27	28
Vascular surgery	* (< 5 patient	s)		*	78

Median <sup>5</sup> waiting time (days) for patients who received elective surgery by common procedures <sup>7</sup>			Peer group (this period)
Abdominal hysterectomy	* (< 5 patients)	*	77
Cataract extraction	250 days (54 patients)	286	271
Cholecystectomy	74 days (11 patients)	50	52
Coronary artery bypass graft	n/a (0 patients)	n/a	n/a
Cystoscopy	59 days (10 patients)	*	30
Haemorrhoidectomy	* (5 patients)	*	65
Hysteroscopy	* (9 patients)	*	32
Inguinal herniorrhaphy	* (8 patients)	*	71
Myringoplasty / Tympanoplasty	n/a (0 patients)	n/a	211
Myringotomy	n/a (0 patients)	n/a	*
Other - General	* (< 5 patients)	18	27
Prostatectomy	* (5 patients)	*	44
Septoplasty	n/a (0 patients)	n/a	294
Tonsillectomy	126 days (10 patients)	n/a	212
Total hip replacement	* (6 patients)	*	206
Total knee replacement	305 days (12 patients)	93	252
Varicose veins stripping and ligation	* (< 5 patients)	*	84

#### More information is available on BHI's interactive portal at www.bhi.nsw.gov.au/healthcare\_observer

### **Broken Hill Base Hospital:** Elective surgery waiting list July to September 2016

	last year	one year ago
Patients ready for surgery on waiting list at start of quarter: 376 patients	360	4.4%
Patients ready for surgery on waiting list at end of quarter: 365 patients	345	5.8%
Patients not ready for surgery 8 on waiting list at end of quarter: 81 patients	79	2.5%

### **Broken Hill Base Hospital:** Patients ready for elective surgery as at 30th September 2016

Patients ready for surgery on waiting list by urgency category: 365 patients

1	Urgent 1	5 (1.4%)	
2	Semi-urgent <sup>1</sup>	111 (30.4%)	
3	Non-urgent <sup>2</sup>		249 (68.2%)

	Change since one year ago
7	-28.6%
98	13.3%
240	3.8%

Same period Change since

#### Broken Hill Base Hospital: Patients ready for elective surgery

as at 30th September 2016

Patients ready for elective surgery by specialty of surgeon: 365 patients

	As at 30 Sep 2016	Same time last year	Change since one year ago
All the	005	0.45	5.00/
All specialties	365	345	5.8%
Cardiothoracic surgery	0	0	n/a
Ear, nose and throat surgery	55	35	57.1%
General surgery	25	32	-21.9%
Gynaecology	< 5	11	*
Medical	0	0	n/a
Neurosurgery	0	0	n/a
Ophthalmology	118	117	0.9%
Orthopaedic surgery	103	97	6.2%
Plastic surgery	41	29	41.4%
Urology	13	10	30.0%
Vascular surgery	6	14	-57.1%

Patients ready for elective surgery for common procedures <sup>7</sup>

	As at 30 Sep 2016	Same time last year	Change since one year ago
Abdominal hysterectomy	< 5	< 5	n/a
Cataract extraction	107	108	-0.9%
Cholecystectomy	< 5	5	*
Coronary artery bypass graft	0	< 5	n/a
Cystoscopy	< 5	5	*
Haemorrhoidectomy	< 5	< 5	*
Hysteroscopy	0	< 5	*
Inguinal herniorrhaphy	< 5	< 5	*
Myringoplasty / Tympanoplasty	< 5	< 5	n/a
Myringotomy	0	< 5	n/a
Other - General	< 5	< 5	n/a
Prostatectomy	< 5	< 5	n/a
Septoplasty	17	< 5	*
Tonsillectomy	13	22	-40.9%
Total hip replacement	14	10	40.0%
Total knee replacement	40	40	0.0%
Varicose veins stripping and ligation	5	14	-64.3%

#### Broken Hill Base Hospital: Patients ready for elective surgery

as at 30th September 2016

Patients ready for elective surgery, on the waiting list for longer than 12 months

	As at 30 Sep 2016 Same time last ye	
All specialties	0	< 5

- \* Suppressed due to small numbers and to protect privacy. Relevant graphs are also suppressed.
- < 5 Less than five patients. For measures by urgency category, counts are included in an adjacent category. Relevant graphs are also suppressed.
- 1. Excluding staged procedures.
- 2. Excluding staged procedures and cystoscopy.
- 3. Including non-urgent cystoscopy.
- 4. Excludes the total number of days the patient was coded as 'not ready for surgery'.
- 5. This is the number of days it took for half of patients who received elective surgery during the period to be admitted and receive their surgery. The other half took equal to or longer than the median to be admitted for surgery.
- 6. This is the number of days it took for 90% of patients who received elective surgery during the period to be admitted and receive their surgery. The final 10% of patients took equal to or longer than the 90th percentile.
- 7. The procedures included in this list are procedures which are high volume; some may be associated with long waiting periods. For a description of these procedures see *Elective Surgery Glossary of Common Procedures, December 2012.*
- 8. Includes staged procedures, non-urgent cystoscopy, and patients currently not available for personal reasons.

For more information: For details of methods, see the *Technical Supplement: Elective surgery measures, July to September 2016.* 

Note: All percentages rounded to whole numbers and therefore percentages may not add to 100%.

Source: Waiting List Collection On-Line System, NSW Health (extracted 17 October 2016.).