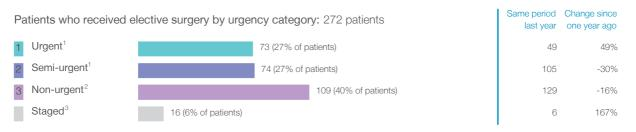
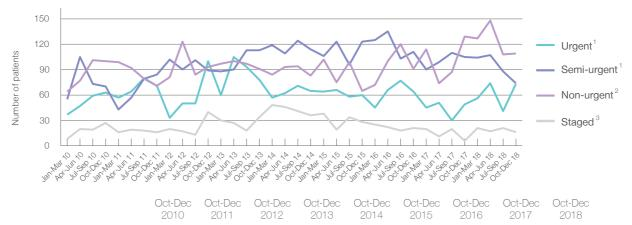
## Griffith Base Hospital: Elective surgery performed

October to December 2018



Patients who received elective surgery by urgency category by quarter, January 2010 to December 2018

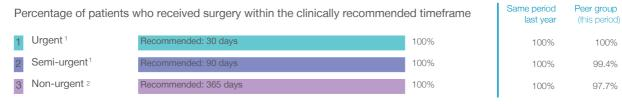


All categories	260	242	322	316	298	276	287	289	272
Urgent <sup>1</sup>	63	71	100	78	65	60	64	49	73
Semi-urgent <sup>1</sup>	70	84	89	113	114	123	111	105	74
Non-urgent <sup>2</sup>	100	71	93	91	83	65	91	129	109
Staged <sup>3</sup>	27	16	40	34	36	28	21	6	16

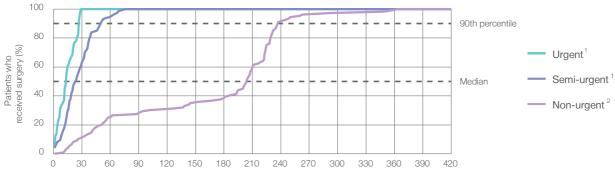
# District group 1 hospitals (C1) Murrumbidgee Local Health District

# Griffith Base Hospital: Time waited to receive elective surgery

October to December 2018



Percentage of patients who received elective surgery by waiting time (days)



Days on waiting list <sup>4</sup>

Waiting time (days) for people who received surgery by urgency category	Peer group (this period)	This hospital (same period last year)	Peer group (same period last year)
1 Urgent: <sup>1</sup> 73 patients			
Median time to receive surgery	13	17	14
90th percentile time to receive surgery *	27	*	27
2 Semi-urgent: 174 patients			
Median time to receive surgery	49	50	49
90th percentile time to receive surgery *	83	78	81
3 Non-urgent: <sup>2</sup> 109 patients			
Median time to receive surgery 205 days	260	288	254
90th percentile time to receive surgery 237 days	356	322	352

# Griffith Base Hospital: Time waited to receive elective surgery

October to December 2018

Median <sup>5</sup> waiting time (days) for patien	ts who received electiv	ve surgery by specialty of surgeon	Same period last year	Peer group (this period)
Cardiothoracic surgery	n/a (0 patients)		n/a	n/a
Ear, nose and throat surgery	* (< 5 patients)		*	266
General surgery	21 days (112 patients)		53	41
Gynaecology	17 days (52 patients)		43	35
Medical	* (< 5 patients)		*	8
Neurosurgery	n/a (0 patients)		n/a	n/a
Ophthalmology		224 days (63 patients)	292	281
Orthopaedic surgery	n/a (0 patients)		n/a	180
Plastic surgery	n/a (0 patients)		n/a	68
Urology	32 days (40 patients)		27	34
Vascular surgery	n/a (0 patients)		n/a	115

Median <sup>5</sup> waiting time (days) for patients who received elective surgery by common procedures <sup>7</sup>			Peer group (this period)
Abdominal hysterectomy	* (9 patients)	*	59
Cataract extraction	224 days (59 patients)	292	285
Cholecystectomy	21 days (20 patients)	70	45
Coronary artery bypass graft	n/a (0 patients)	n/a	n/a
Cystoscopy	* (< 5 patients)	n/a	28
Haemorrhoidectomy	* (< 5 patients)	n/a	58
Hysteroscopy	17 days (12 patients)	26	28
Inguinal herniorrhaphy	24 days (13 patients)	*	67
Myringoplasty / Tympanoplasty	n/a (0 patients)	n/a	*
Myringotomy	n/a (0 patients)	n/a	*
Other - General	* (< 5 patients)	*	26
Prostatectomy	n/a (0 patients)	n/a	107
Septoplasty	n/a (0 patients)	n/a	343
Tonsillectomy	n/a (0 patients)	*	279
Total hip replacement	n/a (0 patients)	n/a	225
Total knee replacement	n/a (0 patients)	n/a	284
Varicose veins stripping and ligation	* (< 5 patients)	*	171

\*

-27%

-37%

Same period Change since

< 5

68

258

### More information is available on BHI's interactive portal at www.bhi.nsw.gov.au/healthcare\_observer

Griffith Base Hospital: Elective surgery waiting list		
October to December 2018	Same period last year	Change since one year ago
Patients ready for surgery on waiting list at start of quarter: 229 patients	395	-42%
Patients ready for surgery on waiting list at end of quarter: 216 patients	326	-34%
Patients not ready for surgery 8 on waiting list at end of quarter: 69 patients	72	-4%

#### Griffith Base Hospital: Patients ready for elective surgery as at 31st December 2018

Patients ready for surgery on waiting list by urgency category: 216 patients



## Griffith Base Hospital: Patients ready for elective surgery

as at 31st December 2018

Patients ready for elective surgery by specialty of surgeon: 216 patients

	As at 31 Dec 2018	Same time last year	Change since one year ago
All specialties	216	326	-34%
Cardiothoracic surgery	0	0	n/a
Ear, nose and throat surgery	< 5	0	n/a
General surgery	40	82	-51%
Gynaecology	35	73	-52%
Medical	0	0	n/a
Neurosurgery	0	0	n/a
Ophthalmology	124	155	-20%
Orthopaedic surgery	0	0	n/a
Plastic surgery	0	0	n/a
Urology	16	16	0%
Vascular surgery	0	0	n/a

Patients ready for elective surgery for common procedures <sup>7</sup>

	As at 31 Dec 2018	Same time last year	Change since one year ago
Abdominal hysterectomy	< 5	11	*
Cataract extraction	105	139	-24%
Cholecystectomy	< 5	9	*
Coronary artery bypass graft	0	< 5	n/a
Cystoscopy	5	< 5	*
Haemorrhoidectomy	0	< 5	n/a
Hysteroscopy	8	8	0%
Inguinal herniorrhaphy	11	19	-42%
Myringoplasty / Tympanoplasty	0	< 5	n/a
Myringotomy	0	< 5	n/a
Other - General	0	< 5	*
Prostatectomy	0	< 5	n/a
Septoplasty	0	< 5	n/a
Tonsillectomy	0	< 5	*
Total hip replacement	0	< 5	n/a
Total knee replacement	0	< 5	n/a
Varicose veins stripping and ligation	0	< 5	*

## Griffith Base Hospital: Patients ready for elective surgery

as at 31st December 2018

Patients ready for elective surgery, on the waiting list for longer than 12 months

	As at 31 Dec 2018	Same time last year
All specialties	0	0

Suppressed due to small numbers and to protect privacy. Relevant graphs are also suppressed.

- < 5 Less than five patients. For measures by urgency category, counts are included in an adjacent category. Relevant graphs are also suppressed.
- 1. Excluding staged procedures.
- 2. Excluding staged procedures and cystoscopy.
- 3. Including non-urgent cystoscopy.
- 4. Excludes the total number of days the patient was coded as 'not ready for surgery'.
- 5. This is the number of days it took for half of patients who received elective surgery during the period to be admitted and receive their surgery. The other half took equal to or longer than the median to be admitted for surgery.
- 6. This is the number of days it took for 90% of patients who received elective surgery during the period to be admitted and receive their surgery. The final 10% of patients took equal to or longer than the 90th percentile.
- 7. The procedures included in this list are procedures which are high volume; some may be associated with long waiting periods. For a description of these procedures see *Elective Surgery Glossary of Common Procedures, December 2012.*
- 8. Includes staged procedures, non-urgent cystoscopy, and patients currently not available for personal reasons.
- For more information: For details of methods, see the *Technical Supplement: Emergency department, ambulance, admitted patients and elective surgery, October to December 2018.*

Note: All percentages rounded to whole numbers and therefore percentages may not add to 100%.

Source: Waiting List Collection On-Line System, NSW Health (extracted 21 January 2019.).