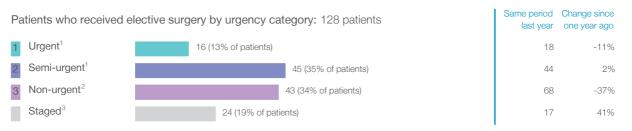
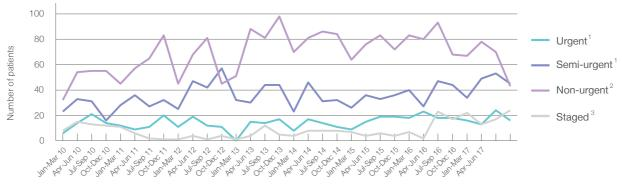
Mudgee District Hospital: Elective surgery performed

October to December 2017



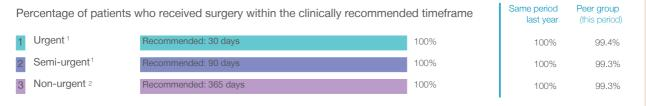
Patients who received elective surgery by urgency category by quarter, October 2012 to December 2017



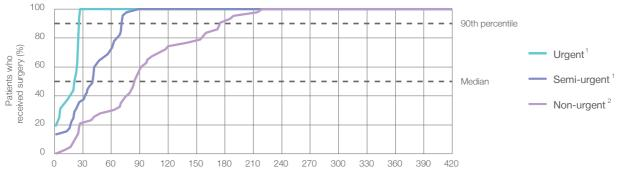
	Oct-Dec 2010	Oct-Dec 2011	Oct-Dec 2012	Oct-Dec 2013	Oct-Dec 2014	Oct-Dec 2015	Oct-Dec 2016	Oct-Dec 2017
All categories	97	136	117	164	135	131	147	128
Urgent ¹	14	20	11	17	11	19	18	16
Semi-urgent ¹	16	32	57	44	32	36	44	45
Non-urgent ²	55	83	45	98	84	72	68	43
Staged ³	12	1	4	5	8	4	17	24

Mudgee District Hospital: Time waited to receive elective surgery

October to December 2017



Percentage of patients who received elective surgery by waiting time (days)



Days on waiting list ⁴

Waiting time (days) for people who received surgery by urgency category	Peer group (this period)	This hospital (same period last year)	Peer group (same period last year)
1 Urgent: ¹ 16 patients			
Median time to receive surgery 22 days	9	14	11
90th percentile time to receive surgery *	26	*	25
2 Semi-urgent: 145 patients			
Median time to receive surgery 41 days	39	48	42
90th percentile time to receive surgery *	77	*	77
3 Non-urgent: ² 43 patients			
Median time to receive surgery 85 days	148	34	168
90th percentile time to receive surgery *	309	*	329

Mudgee District Hospital: Time waited to receive elective surgery

October to December 2017

Median ⁵ waiting time (days) for patients who received elective surgery by specialty of surgeon		Same period last year	Peer group (this period)
Cardiothoracic surgery	n/a (0 patients)	n/a	n/a
Ear, nose and throat surgery	172 days (13 patients)	122	102
General surgery	42 days (36 patients)	41	33
Gynaecology	26 days (29 patients)	26	37
Medical	n/a (0 patients)	*	21
Neurosurgery	n/a (0 patients)	n/a	n/a
Ophthalmology	83 days (11 patients)	25	156
Orthopaedic surgery	n/a (0 patients)	n/a	89
Plastic surgery	n/a (0 patients)	n/a	n/a
Urology	38 days (39 patients)	62	34
Vascular surgery	n/a (0 patients)	n/a	142

Median ⁵ waiting time (days) for patient	s who received elective surgery by common procedures ⁷	Same period last year	Peer group (this period)
Abdominal hysterectomy	* (< 5 patients)	*	46
Cataract extraction	* (9 patients)	26	157
Cholecystectomy	* (5 patients)	*	42
Coronary artery bypass graft	n/a (0 patients)	n/a	n/a
Cystoscopy	* (9 patients)	62	28
Haemorrhoidectomy	n/a (0 patients)	n/a	42
Hysteroscopy	26 days (15 patients)	22	31
Inguinal herniorrhaphy	* (7 patients)	*	55
Myringoplasty / Tympanoplasty	n/a (0 patients)	n/a	*
Myringotomy	n/a (0 patients)	n/a	*
Other - General	n/a (0 patients)	n/a	19
Prostatectomy	* (< 5 patients)	*	34
Septoplasty	* (< 5 patients)	*	140
Tonsillectomy	* (5 patients)	138	144
Total hip replacement	n/a (0 patients)	n/a	n/a
Total knee replacement	n/a (0 patients)	n/a	n/a
Varicose veins stripping and ligation	* (< 5 patients)	n/a	141

Same period Change since

More information is available on BHI's interactive portal at www.bhi.nsw.gov.au/healthcare_observer

Mudgee District Hospital: Elective surgery waiting list		
October to December 2017	Same period last year	Change since one year ago
Patients ready for surgery on waiting list at start of quarter: 90 patients	94	-4%
Patients ready for surgery on waiting list at end of quarter: 113 patients	97	16%
Patients not ready for surgery ⁸ on waiting list at end of quarter: 35 patients	35	0%

Mudgee District Hospital: Patients ready for elective surgery as at 31st December 2017

Patients ready for surgery on waiting list by urgency category: 113 patients



Mudgee District Hospital: Patients ready for elective surgery

as at 31st December 2017

Patients ready for elective surgery by specialty of surgeon: 113 patients

	As at 31 Dec 2017	Same time last year	Change since one year ago
All specialties	113	97	16%
Cardiothoracic surgery	0	0	n/a
Ear, nose and throat surgery	17	15	13%
General surgery	28	23	22%
Gynaecology	18	8	125%
Medical	0	0	n/a
Neurosurgery	0	0	n/a
Ophthalmology	38	26	46%
Orthopaedic surgery	0	0	n/a
Plastic surgery	0	0	n/a
Urology	12	25	-52%
Vascular surgery	0	0	n/a

Patients ready for elective surgery for common procedures ⁷

	As at 31 Dec 2017	Same time last year	Change since one year ago
Abdominal hysterectomy	< 5	< 5	*
Cataract extraction	38	26	46%
Cholecystectomy	5	< 5	*
Coronary artery bypass graft	0	< 5	n/a
Cystoscopy	0	< 5	*
Haemorrhoidectomy	< 5	< 5	n/a
Hysteroscopy	13	< 5	*
Inguinal herniorrhaphy	6	7	-14%
Myringoplasty / Tympanoplasty	0	< 5	n/a
Myringotomy	0	< 5	n/a
Other - General	< 5	< 5	*
Prostatectomy	6	11	-45%
Septoplasty	0	< 5	*
Tonsillectomy	8	< 5	*
Total hip replacement	0	< 5	n/a
Total knee replacement	0	< 5	n/a
Varicose veins stripping and ligation	< 5	< 5	*

Mudgee District Hospital: Patients ready for elective surgery

as at 31st December 2017

Patients ready for elective surgery, on the waiting list for longer than 12 months

	As at 31 Dec 2017	Same time last year
All specialties	0	0

- Suppressed due to small numbers and to protect privacy. Relevant graphs are also suppressed.
- < 5 Less than five patients. For measures by urgency category, counts are included in an adjacent category. Relevant graphs are also suppressed.
- 1. Excluding staged procedures.
- 2. Excluding staged procedures and cystoscopy.
- 3. Including non-urgent cystoscopy.
- 4. Excludes the total number of days the patient was coded as 'not ready for surgery'.
- 5. This is the number of days it took for half of patients who received elective surgery during the period to be admitted and receive their surgery. The other half took equal to or longer than the median to be admitted for surgery.
- 6. This is the number of days it took for 90% of patients who received elective surgery during the period to be admitted and receive their surgery. The final 10% of patients took equal to or longer than the 90th percentile.
- 7. The procedures included in this list are procedures which are high volume; some may be associated with long waiting periods. For a description of these procedures see *Elective Surgery Glossary of Common Procedures, December 2012.*
- 8. Includes staged procedures, non-urgent cystoscopy, and patients currently not available for personal reasons.
- For more information: For details of methods, see the *Technical Supplement: Elective surgery measures,* July to September 2016.
- Note: All percentages rounded to whole numbers and therefore percentages may not add to 100%.
- Source: Waiting List Collection On-Line System, NSW Health (extracted 23 January 2018.).