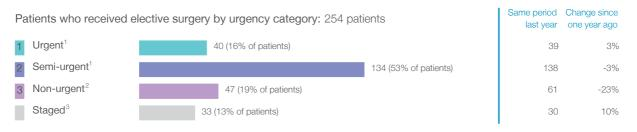
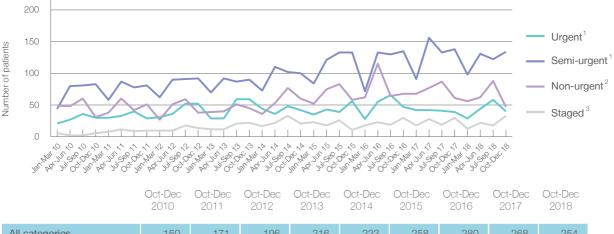
More information is available on BHI's interactive portal at www.bhi.nsw.gov.au/healthcare_observer

Ballina District Hospital: Elective surgery performed

October to December 2018



Patients who received elective surgery by urgency category by quarter, January 2010 to December 2018



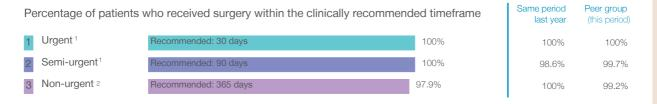
All categories	150	171	196	216	223	258	280	268	254
Urgent ¹	30	29	52	59	42	56	47	39	40
Semi-urgent ¹	83	81	92	90	100	133	135	138	134
Non-urgent ²	31	51	38	45	60	58	68	61	47
Staged ³	6	10	14	22	21	11	30	30	33

District group 2 hospitals (C2) Vorthern NSW Local Health District

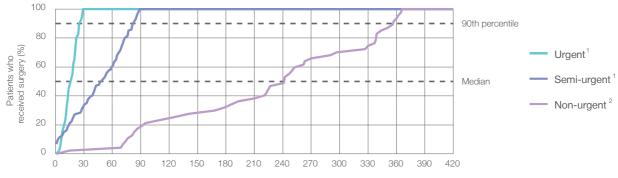
More information is available on BHI's interactive portal at www.bhi.nsw.gov.au/healthcare_observer

Ballina District Hospital: Time waited to receive elective surgery

October to December 2018



Percentage of patients who received elective surgery by waiting time (days)



Days on waiting list ⁴

Waiting time (days) for people who received surgery by urgency category	Peer group (this period)	This hospital (same period last year)	Peer group (same period last year)
1 Urgent: 1 40 patients			
Median time to receive surgery	13	14	9
90th percentile time to receive surgery *	26	*	26
2 Semi-urgent: 134 patients			
Median time to receive surgery 49 days	41	56	39
90th percentile time to receive surgery 82 days	77	85	77
3 Non-urgent: ² 47 patients			
Median time to receive surgery 242 days	136	203	147
90th percentile time to receive surgery *	316	*	308

More information is available on BHI's interactive portal at www.bhi.nsw.gov.au/healthcare_observer

Ballina District Hospital: Time waited to receive elective surgery

October to December 2018

Median ⁵ waiting time (days) for patien	ts who received elective surgery by specialty of surgeo	Same period last year	Peer group (this period)	
Cardiothoracic surgery	n/a (0 patients)	n/a	n/a	
Ear, nose and throat surgery	n/a (0 patients)	87	202	
General surgery	46 days (139 patients)	60	36	
Gynaecology	36 days (35 patients)	49	37	
Medical	n/a (0 patients)	n/a	26	
Neurosurgery	n/a (0 patients)	n/a	n/a	
Ophthalmology	n/a (0 patients)	n/a	136	
Orthopaedic surgery	n/a (0 patients)	n/a	107	
Plastic surgery	n/a (0 patients)	n/a	n/a	
Urology	47 days (62 patients)	39	33	
Vascular surgery	226 days (18 patients)	199	237	

Median ⁵ waiting time (days) for patients	s who received elective	surgery by common procedures 7	Same period last year	Peer group (this period)
Abdominal hysterectomy	n/a (0 patients)		n/a	69
Cataract extraction	n/a (0 patients)		n/a	161
Cholecystectomy	* (6 patients)		*	49
Coronary artery bypass graft	n/a (0 patients)		n/a	n/a
Cystoscopy	25 days (48 patients)		34	31
Haemorrhoidectomy	* (< 5 patients)		*	45
Hysteroscopy	29 days (20 patients)		27	33
Inguinal herniorrhaphy	80 days (16 patient	ts)	62	66
Myringoplasty / Tympanoplasty	n/a (0 patients)		n/a	*
Myringotomy	n/a (0 patients)		*	*
Other - General	* (< 5 patients)		n/a	25
Prostatectomy	n/a (0 patients)		n/a	79
Septoplasty	n/a (0 patients)		*	282
Tonsillectomy	n/a (0 patients)		*	260
Total hip replacement	n/a (0 patients)		n/a	n/a
Total knee replacement	n/a (0 patients)		n/a	n/a
Varicose veins stripping and ligation	2	226 days (18 patients)	203	234

Same period Change since

More information is available on BHI's interactive portal at www.bhi.nsw.gov.au/healthcare_observer

Ballina District Hospital: Elective surgery waiting list	Same period	Change since
October to December 2018	last year	one year ago
Patients ready for surgery on waiting list at start of quarter: 267 patients	302	-12%
Patients ready for surgery on waiting list at end of quarter: 238 patients	270	-12%
Patients not ready for surgery ⁸ on waiting list at end of quarter: 129 patients	116	11%

Ballina District Hospital: Patients ready for elective surgery as at 31st December 2018

Patients ready for surgery on waiting list by urgency category: 238 patients



Ballina District Hospital: Patients ready for elective surgery

as at 31st December 2018

Patients ready for elective surgery by specialty of surgeon: 238 patients

	As at 31 Dec 2018	Same time last year	Change since one year ago
All specialties	238	270	-12%
Cardiothoracic surgery	0	0	n/a
Ear, nose and throat surgery	0	19	-100%
General surgery	112	139	-19%
Gynaecology	24	12	100%
Medical	0	0	n/a
Neurosurgery	0	0	n/a
Ophthalmology	0	0	n/a
Orthopaedic surgery	0	0	n/a
Plastic surgery	0	0	n/a
Urology	33	27	22%
Vascular surgery	69	73	-5%

Patients ready for elective surgery for common procedures ⁷

	As at 31 Dec 2018	Same time last year	Change since one year ago
Abdominal hysterectomy	0	< 5	n/a
Cataract extraction	0	< 5	n/a
Cholecystectomy	< 5	< 5	*
Coronary artery bypass graft	0	< 5	n/a
Cystoscopy	< 5	< 5	*
Haemorrhoidectomy	5	8	-38%
Hysteroscopy	6	5	20%
Inguinal herniorrhaphy	18	20	-10%
Myringoplasty / Tympanoplasty	0	< 5	*
Myringotomy	0	< 5	n/a
Other - General	0	< 5	n/a
Prostatectomy	0	< 5	n/a
Septoplasty	0	6	-100%
Tonsillectomy	0	< 5	*
Total hip replacement	0	< 5	n/a
Total knee replacement	0	< 5	n/a
Varicose veins stripping and ligation	67	71	-6%

More information is available or	n BHI's interactive	portal at www.bhi.nsv	w.gov.au/healthcare_	observer
----------------------------------	---------------------	-----------------------	----------------------	----------

Ballina District Hospital: Patients ready for elective surgery

as at 31st December 2018

Patients ready for elective surgery, on the waiting list for longer than 12 months

	As at 31 Dec 2018 Same time las	
All specialties	0	0

Suppressed due to small numbers and to protect privacy. Relevant graphs are also suppressed.

- < 5 Less than five patients. For measures by urgency category, counts are included in an adjacent category. Relevant graphs are also suppressed.
- 1. Excluding staged procedures.
- 2. Excluding staged procedures and cystoscopy.
- 3. Including non-urgent cystoscopy.
- 4. Excludes the total number of days the patient was coded as 'not ready for surgery'.
- 5. This is the number of days it took for half of patients who received elective surgery during the period to be admitted and receive their surgery. The other half took equal to or longer than the median to be admitted for surgery.
- 6. This is the number of days it took for 90% of patients who received elective surgery during the period to be admitted and receive their surgery. The final 10% of patients took equal to or longer than the 90th percentile.
- 7. The procedures included in this list are procedures which are high volume; some may be associated with long waiting periods. For a description of these procedures see *Elective Surgery Glossary of Common Procedures, December 2012.*
- 8. Includes staged procedures, non-urgent cystoscopy, and patients currently not available for personal reasons.
- For more information: For details of methods, see the *Technical Supplement: Emergency department, ambulance, admitted patients and elective surgery, October to December 2018.*

Note: All percentages rounded to whole numbers and therefore percentages may not add to 100%.

Source: Waiting List Collection On-Line System, NSW Health (extracted 21 January 2019.).