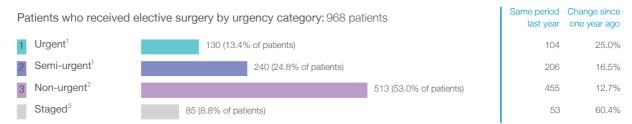
Dubbo Base Hospital: Elective surgery performed

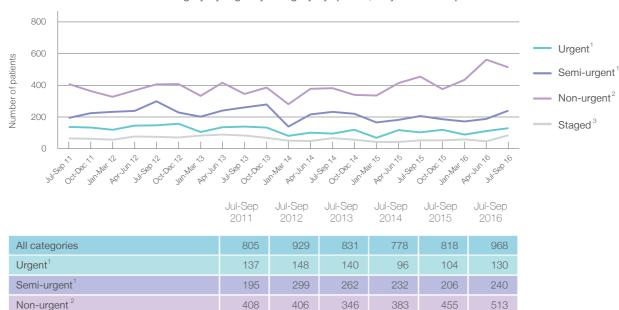
July to September 2016

Staged³



Patients who received elective surgery by urgency category by quarter, July 2011 to September 2016

65



76

83

67

85

53

96.5%

This hospital

96.6%

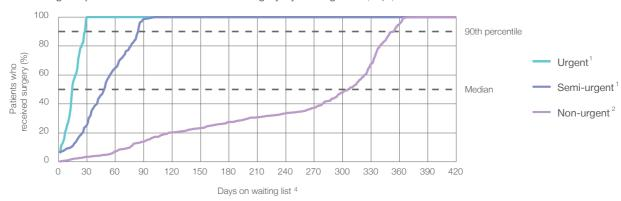
Peer group

Dubbo Base Hospital: Time waited to receive elective surgery

July to September 2016

Peer group (this period) Same period Percentage of patients who received surgery within the clinically recommended timeframe last year Urgent 1 100% 100% 99.9% Semi-urgent¹ 98.8% 98.9% 98.5% Non-urgent 2 99.4%

Percentage of patients who received elective surgery by waiting time (days)



| Waiting time (days) for people who rece | eived surgery by urgency cate | egory Peer (this p | | (same period last year) | (same period last year) |
|---|-------------------------------|--------------------|-----|----------------------------|----------------------------|
| 1 Urgent: 1 130 patients | | | | | |
| Median time to receive surgery | 15 days | | 12 | 13 | 13 |
| 90th percentile time to receive surgery | 28 days | | 26 | 27 | 27 |
| 2 Semi-urgent: 1240 patients | | | | | |
| Median time to receive surgery | 49 days | | 48 | 49 | 50 |
| 90th percentile time to receive surgery | 85 days | | 82 | 83 | 84 |
| 3 Non-urgent: 2 513 patients | | | | | |
| Median time to receive surgery | 30 | 06 days | 272 | 330 | 275 |
| 90th percentile time to receive surgery | | 354 days | 356 | 361 | 361 |

Same period

last vear

Peer group

Dubbo Base Hospital: Time waited to receive elective surgery July to September 2016

Ear, nose and throat surgery

General surgery
Gynaecology
Medical
Neurosurgery
Ophthalmology
Orthopaedic surgery
Plastic surgery

Urology

Vascular surgery

Median⁵ waiting time (days) for patients who received elective surgery by specialty of surgeon

Cardiothoracic surgery n/a (0 patients)

| | | last year | (triis period) |
|------------------------|-------------------------|-----------|----------------|
| n/a (0 patients) | | n/a | * |
| | 275 days (105 patients) | 335 | 263 |
| 71 days (260 patients) | | 70 | 49 |
| 50 days (142 patients) | | 44 | 49 |
| * (< 5 patients) | | n/a | 21 |
| n/a (0 patients) | | n/a | n/a |
| | 333 days (117 patients) | 329 | 295 |
| | 292 days (181 patients) | 331 | 224 |
| n/a (0 patients) | | n/a | 69 |
| 42 days (158 patients) | | 50 | 46 |
| * (< 5 patients) | | n/a | 20 |

| Median ⁵ waiting time (days) for patients who received elective surgery by common procedures ⁷ | | | Same period last year | Peer group (this period) | |
|--|-----------------------|-----------------|-------------------------|-----------------------------|-----|
| Abdominal hysterectomy | * (9 patients) | | | 63 | 76 |
| Cataract extraction | | | 333 days (109 patients) | 329 | 299 |
| Cholecystectomy | 84 days (35 pa | atients) | | 98 | 60 |
| Coronary artery bypass graft | n/a (0 patients) | | | n/a | n/a |
| Cystoscopy | 44 days (63 patients | s) | | 25 | 39 |
| Haemorrhoidectomy | 31 days (21 patients) | | | * | 54 |
| Hysteroscopy | 47 days (45 patient | ts) | | 44 | 34 |
| Inguinal herniorrhaphy | 170 | days (22 patien | ts) | 242 | 93 |
| Myringoplasty / Tympanoplasty | * (7 patients) | | | * | 308 |
| Myringotomy | n/a (0 patients) | | | n/a | 36 |
| Other - General | 67 days (18 patie | ents) | | 45 | 34 |
| Prostatectomy | 86 days (17 pa | atients) | | * | 62 |
| Septoplasty | | 288 0 | days (15 patients) | 319 | 318 |
| Tonsillectomy | | 272 da | ys (37 patients) | 346 | 286 |
| Total hip replacement | | 3 | 22 days (20 patients) | 305 | 276 |
| Total knee replacement | | 304 | 4 days (28 patients) | 360 | 304 |
| Varicose veins stripping and ligation | * (5 patients) | | | * | 175 |

Dubbo Base Hospital: Elective surgery waiting list

| July to September 2016 | | Change since one year ago |
|--|-------|---------------------------|
| Patients ready for surgery on waiting list at start of quarter: 1,626 patients | 1,657 | -1.9% |
| Patients ready for surgery on waiting list at end of quarter: 1,568 patients | 1,681 | -6.7% |
| | | |
| Patients not ready for surgery 8 on waiting list at end of quarter: 280 patients | 224 | 25.0% |

Dubbo Base Hospital: Patients ready for elective surgery

as at 30th September 2016

July to September 2016

| Patients ready for surgery on waiting list by urgency category: 1,568 patients | | | Same period last year | Change since one year ago | |
|--|--------------------------|-------------|--------------------------|---------------------------|--------|
| 1 | Urgent 1 | 25 (1.6%) | | 20 | 25.0% |
| 2 | Semi-urgent ¹ | 176 (11.2%) | | 134 | 31.3% |
| 3 | Non-urgent ² | | 1,367 (87.2%) | 1,527 | -10.5% |

Dubbo Base Hospital: Patients ready for elective surgery

as at 30th September 2016

Patients ready for elective surgery by specialty of surgeon: 1,568 patients

| | As at 30 Sep 2016 | Same time last year | Change since one year ago |
|------------------------------|-------------------|---------------------|---------------------------|
| | | | |
| All specialties | 1,568 | 1,681 | -6.7% |
| Cardiothoracic surgery | 0 | 0 | n/a |
| Ear, nose and throat surgery | 283 | 358 | -20.9% |
| General surgery | 333 | 341 | -2.3% |
| Gynaecology | 125 | 110 | 13.6% |
| Medical | 0 | 0 | n/a |
| Neurosurgery | 0 | 0 | n/a |
| Ophthalmology | 339 | 376 | -9.8% |
| Orthopaedic surgery | 410 | 464 | -11.6% |
| Plastic surgery | 0 | 0 | n/a |
| Urology | 78 | 32 | 143.8% |
| Vascular surgery | 0 | 0 | n/a |

Patients ready for elective surgery for common procedures ⁷

| | As at 30 Sep 2016 | Same time last year | Change since one year ago |
|---------------------------------------|-------------------|---------------------|---------------------------|
| | | | |
| Abdominal hysterectomy | 13 | 14 | -7.1% |
| Cataract extraction | 324 | 368 | -12.0% |
| Cholecystectomy | 55 | 63 | -12.7% |
| Coronary artery bypass graft | 0 | < 5 | n/a |
| Cystoscopy | 20 | 6 | 233.3% |
| Haemorrhoidectomy | 12 | 9 | 33.3% |
| Hysteroscopy | 26 | 28 | -7.1% |
| Inguinal herniorrhaphy | 49 | 53 | -7.5% |
| Myringoplasty / Tympanoplasty | 19 | 19 | 0.0% |
| Myringotomy | 0 | < 5 | * |
| Other - General | 22 | 23 | -4.3% |
| Prostatectomy | 16 | 12 | 33.3% |
| Septoplasty | 35 | 60 | -41.7% |
| Tonsillectomy | 136 | 100 | 36.0% |
| Total hip replacement | 48 | 68 | -29.4% |
| Total knee replacement | 113 | 139 | -18.7% |
| Varicose veins stripping and ligation | 12 | 13 | -7.7% |

Dubbo Base Hospital: Patients ready for elective surgery

as at 30th September 2016

Patients ready for elective surgery, on the waiting list for longer than 12 months

| | As at 30 Sep 2016 Same time last y | |
|-----------------|------------------------------------|-----|
| | | |
| All specialties | 0 | < 5 |

- * Suppressed due to small numbers and to protect privacy. Relevant graphs are also suppressed.
- < 5 Less than five patients. For measures by urgency category, counts are included in an adjacent category. Relevant graphs are also suppressed.
- 1. Excluding staged procedures.
- 2. Excluding staged procedures and cystoscopy.
- 3. Including non-urgent cystoscopy.
- 4. Excludes the total number of days the patient was coded as 'not ready for surgery'.
- 5. This is the number of days it took for half of patients who received elective surgery during the period to be admitted and receive their surgery. The other half took equal to or longer than the median to be admitted for surgery.
- 6. This is the number of days it took for 90% of patients who received elective surgery during the period to be admitted and receive their surgery. The final 10% of patients took equal to or longer than the 90th percentile.
- 7. The procedures included in this list are procedures which are high volume; some may be associated with long waiting periods. For a description of these procedures see *Elective Surgery Glossary of Common Procedures*, *December 2012*.
- 8. Includes staged procedures, non-urgent cystoscopy, and patients currently not available for personal reasons.

For more information: For details of methods, see the *Technical Supplement: Elective surgery measures, July to September 2016.*

Note: All percentages rounded to whole numbers and therefore percentages may not add to 100%.

Source: Waiting List Collection On-Line System, NSW Health (extracted 17 October 2016.).