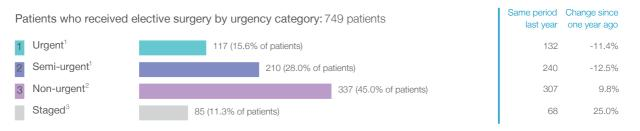
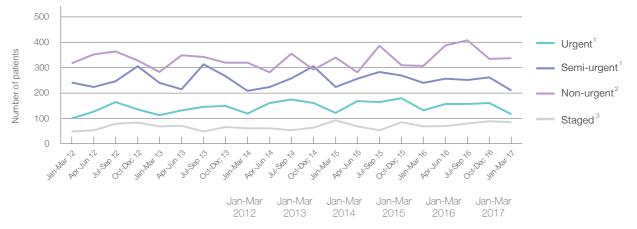
Orange Health Service: Elective surgery performed

January to March 2017



Patients who received elective surgery by urgency category by quarter, January 2012 to March 2017



All categories	707	704	707	777	747	749
Urgent ¹	100	113	119	121	132	117
Semi-urgent ¹	241	240	208	224	240	210
Non-urgent ²	317	283	319	339	307	337
Staged ³	49	68	61	93	68	85

Major hospitals (B) Western NSW Local Health District

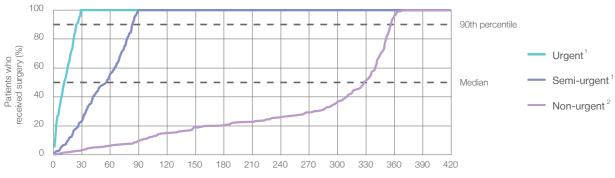
www.bhi.nsw.gov.au

Orange Health Service: Time waited to receive elective surgery

January to March 2017

Percentage of patients who received surgery within the clinically recommended timeframe			Same period last year	Peer group (this period)	
1	Urgent ¹	Recommended: 30 days	100%	100%	99.7%
2	Semi-urgent ¹	Recommended: 90 days	100%	100%	97.1%
3	Non-urgent ²	Recommended: 365 days	99.1%	99.3%	95.9%

Percentage of patients who received elective surgery by waiting time (days)





Waiting time (days) for people who rece	ived surgery by urgency categ	10rV	group period)	This hospital (same period last year)	Peer group (same period last year)
1 Urgent: ¹ 117 patients					
Median time to receive surgery	12 days		13	15	13
90th percentile time to receive surgery	25 days		27	26	27
2 Semi-urgent:1210 patients					
Median time to receive surgery	56 days		50	62	51
90th percentile time to receive surgery	84 days		84	85	85
3 Non-urgent: ² 337 patients					
Median time to receive surgery	3	328 days	266	330	273
90th percentile time to receive surgery		357 days	358	358	358

www.bhi.nsw.gov.au

Orange Health Service: Time waited to receive elective surgery

January to March 2017

Median ⁵ waiting time (days) for patients who received elective surgery by specialty of surgeon			Same period last year	Peer group (this period)	
Cardiothoracic surgery	n/a (0 patients)		n/a	*	
Ear, nose and throat surgery	61 days (79 patients)		324	247	
General surgery	69 days (173 patients)		59	62	
Gynaecology	57 days (60 patients)		38	49	
Medical	* (< 5 patients)		17	21	
Neurosurgery	n/a (0 patients)		n/a	n/a	
Ophthalmology		336 days (79 patients)	342	287	
Orthopaedic surgery		294 days (204 patients)	94	236	
Plastic surgery	n/a (0 patients)		n/a	81	
Urology	47 days (152 patients)		63	39	
Vascular surgery	n/a (0 patients)		n/a	23	

Median ⁵ waiting time (days) for patients who received elective surgery by common procedures ⁷			Same period last year	Peer group (this period)
Abdominal hysterectomy	* (9 patients)		*	82
Cataract extraction		340 days (70 patients)	343	292
Cholecystectomy	60 days (26 patients)		52	70
Coronary artery bypass graft	n/a (0 patients)		n/a	n/a
Cystoscopy	47 days (48 patients)		68	29
Haemorrhoidectomy	* (< 5 patients)		*	78
Hysteroscopy	29 days (15 patients)		24	35
Inguinal herniorrhaphy	79 days (12 patients)		63	105
Myringoplasty / Tympanoplasty	* (< 5 patients)		n/a	309
Myringotomy	* (< 5 patients)		*	64
Other - General	19 days (16 patients)		34	55
Prostatectomy	73 days (19 patients)		67	64
Septoplasty	* (7 patients)		*	324
Tonsillectomy	147 days (30 patients)		336	286
Total hip replacement	31	6 days (27 patients)	326	275
Total knee replacement		342 days (39 patients)	337	313
Varicose veins stripping and ligation		342 days (13 patients)	×	144

qe since
year ago
0.1%
3.2%
38.0%

Orange Health Service: Patients ready for elective surgery as at 31st March 2017

Patients ready for surgery on waiting list by urgency category: 1,516 patients			Same period last year	Change since one year ago
1 Urgent ¹	19 (1.3%)		26	-26.9%
2 Semi-urgent ¹	178 (11.7%)		199	-10.6%
3 Non-urgent ²		1,319 (87.0%)	1,244	6.0%

www.bhi.nsw.gov.au

Orange Health Service: Patients ready for elective surgery

as at 31st March 2017

Patients ready for elective surgery by specialty of surgeon: 1,516 patients

	As at 31 Mar 2017	Same time last year	Change since one year ago
All specialties	1,516	1,469	3.2%
Cardiothoracic surgery	0	0	n/a
Ear, nose and throat surgery	215	157	36.9%
General surgery	200	203	-1.5%
Gynaecology	75	74	1.4%
Medical	0	0	n/a
Neurosurgery	0	0	n/a
Ophthalmology	389	341	14.1%
Orthopaedic surgery	561	593	-5.4%
Plastic surgery	0	0	n/a
Urology	76	101	-24.8%
Vascular surgery	0	0	n/a

Patients ready for elective surgery for common procedures 7

	As at 31 Mar 2017	Same time last year	Change since one year ago
Abdominal hysterectomy	19	13	46.2%
Cataract extraction	346	311	11.3%
Cholecystectomy	11	33	-66.7%
Coronary artery bypass graft	0	< 5	n/a
Cystoscopy	15	20	-25.0%
Haemorrhoidectomy	< 5	< 5	*
Hysteroscopy	17	21	-19.0%
Inguinal herniorrhaphy	32	25	28.0%
Myringoplasty / Tympanoplasty	11	10	10.0%
Myringotomy	< 5	9	*
Other - General	17	14	21.4%
Prostatectomy	11	12	-8.3%
Septoplasty	21	21	0.0%
Tonsillectomy	121	78	55.1%
Total hip replacement	75	90	-16.7%
Total knee replacement	170	190	-10.5%
Varicose veins stripping and ligation	20	18	11.1%

Orange Health Service: Patients ready for elective surgery

as at 31st March 2017

Patients ready for elective surgery, on the waiting list for longer than 12 months

	As at 31 Mar 2	2017 Same time last year
sialties	< 5	5 < 5

Suppressed due to small numbers and to protect privacy. Relevant graphs are also suppressed.

- < 5 Less than five patients. For measures by urgency category, counts are included in an adjacent category. Relevant graphs are also suppressed.
- 1. Excluding staged procedures.
- 2. Excluding staged procedures and cystoscopy.
- 3. Including non-urgent cystoscopy.
- 4. Excludes the total number of days the patient was coded as 'not ready for surgery'.
- 5. This is the number of days it took for half of patients who received elective surgery during the period to be admitted and receive their surgery. The other half took equal to or longer than the median to be admitted for surgery.
- 6. This is the number of days it took for 90% of patients who received elective surgery during the period to be admitted and receive their surgery. The final 10% of patients took equal to or longer than the 90th percentile.
- 7. The procedures included in this list are procedures which are high volume; some may be associated with long waiting periods. For a description of these procedures see *Elective Surgery Glossary of Common Procedures, December 2012.*
- 8. Includes staged procedures, non-urgent cystoscopy, and patients currently not available for personal reasons.
- For more information: For details of methods, see the *Technical Supplement: Elective surgery measures,* July to September 2016.

Note: All percentages rounded to whole numbers and therefore percentages may not add to 100%.

Source: Waiting List Collection On-Line System, NSW Health (extracted 18 April 2017.).