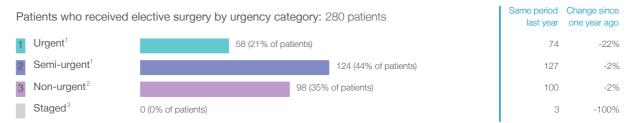
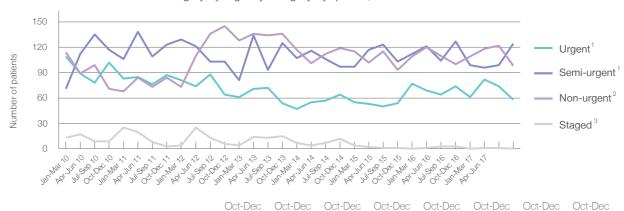
Manly District Hospital: Elective surgery performed

October to December 2017



Patients who received elective surgery by urgency category by quarter, October 2012 to December 2017



All categories	299	297	318	330	292	251	304	280
Urgent ¹	102	87	64	54	64	54	74	58
Semi-urgent ¹	117	123	103	125	97	103	127	124
Non-urgent ²	71	84	145	136	119	93	100	98
Staged ³	9	3	6	15	12	1	3	0

2012

2011

2013

2014

2015

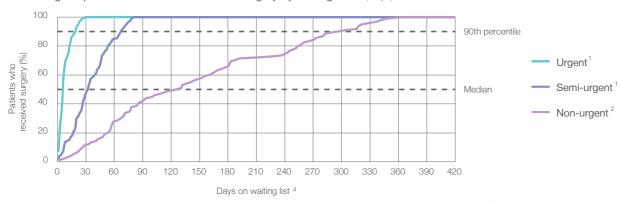
2016

Manly District Hospital: Time waited to receive elective surgery

October to December 2017

Peer group (this period) Same period Percentage of patients who received surgery within the clinically recommended timeframe last year Urgent 1 Recommended: 30 days 100% 100% 99.8% Semi-urgent¹ 100% 98.2% 100% Non-urgent 2 100% 100% 97.6%

Percentage of patients who received elective surgery by waiting time (days)



Waiting time (days) for people who received surgery by urgency category	Peer group (this period)	(same period last year)	(same period last year)
1 Urgent: 1 58 patients			
Median time to receive surgery 6 days	13	7	13
90th percentile time to receive surgery *	27	*	27
2 Semi-urgent: 1124 patients			
Median time to receive surgery 33 days	45	36	47
90th percentile time to receive surgery 67 days	83	68	83
3 Non-urgent: 2 98 patients			
Median time to receive surgery 128 days	259	92	257
90th percentile time to receive surgery *	354	291	358

Manly District Hospital: Time waited to receive elective surgery

October to December 2017

Median ⁵ waiting time (days) for patients who received elective surgery by specialty of surgeon		Same period last year	Peer group (this period)
Cardiothoracic surgery	n/a (0 patients)	n/a	*
Ear, nose and throat surgery	* (6 patients)	*	252
General surgery	42 days (67 patients)	42	45
Gynaecology	20 days (57 patients)	27	41
Medical	n/a (0 patients)	n/a	20
Neurosurgery	n/a (0 patients)	n/a	n/a
Ophthalmology	n/a (0 patients)	n/a	283
Orthopaedic surgery	78 days (50 patients)	71	187
Plastic surgery	35 days (93 patients)	35	63
Urology	n/a (0 patients)	n/a	32
Vascular surgery	* (7 patients)	*	25

Median ⁵ waiting time (days) for patie	ents who receive	ed elective surgery by common procedures 7	Same period last year	Peer group (this period)
Abdominal hysterectomy	* (< 5 patients)		*	74
Cataract extraction	n/a (0 patients)		n/a	291
Cholecystectomy	* (6 patients)		*	57
Coronary artery bypass graft	n/a (0 patients)		n/a	*
Cystoscopy	n/a (0 patients)		n/a	29
Haemorrhoidectomy	* (< 5 patients)		n/a	60
Hysteroscopy	26 days (31	patients)	23	30
Inguinal herniorrhaphy		135 days (14 patients)	65	88
Myringoplasty / Tympanoplasty	n/a (0 patients)		n/a	317
Myringotomy	n/a (0 patients)		n/a	84
Other - General	* (< 5 patients)		n/a	26
Prostatectomy	n/a (0 patients)		n/a	56
Septoplasty	* (< 5 patients)		*	324
Tonsillectomy	* (< 5 patients)		*	276
Total hip replacement	* (8 patients)		*	245
Total knee replacement		251 days (14 patients)	220	284
Varicose veins stripping and ligation	* (< 5 patients)		n/a	136

Manly District Hospital: Elective surgery waiting list

October to December 2017	Same period last year	Change since one year ago
Patients ready for surgery on waiting list at start of quarter: 208 patients	226	-8%
Patients ready for surgery on waiting list at end of quarter: 182 patients	213	-15%
Patients not ready for surgery 8 on waiting list at end of quarter: 15 patients	40	-63%

Manly District Hospital: Patients ready for elective surgery

as at 31st December 2017

October to December 2017

Patients ready for surgery on waiting list by urgency category: 182 patients

1 Urgent 1	< 5	
2 Semi-urgent ¹	55 (30.2%)	
3 Non-urgent ²		127 (69.8%)

Change since one year ago	
4	< 5
16%	48
-23%	165

Manly District Hospital: Patients ready for elective surgery

as at 31st December 2017

Patients ready for elective surgery by specialty of surgeon: 182 patients

	As at 31 Dec 2017	Same time last year	Change since one year ago
All the	100	040	150/
All specialties	182	213	-15%
Cardiothoracic surgery	0	0	n/a
Ear, nose and throat surgery	0	0	n/a
General surgery	53	79	-33%
Gynaecology	12	21	-43%
Medical	0	0	n/a
Neurosurgery	0	0	n/a
Ophthalmology	0	0	n/a
Orthopaedic surgery	69	63	10%
Plastic surgery	48	48	0%
Urology	0	0	n/a
Vascular surgery	0	< 5	*

Patients ready for elective surgery for common procedures ⁷

	As at 31 Dec 2017	Same time last year	Change since one year ago
Abdominal hysterectomy	< 5	< 5	*
Cataract extraction	0	< 5	n/a
Cholecystectomy	15	10	50%
Coronary artery bypass graft	0	< 5	n/a
Cystoscopy	0	< 5	n/a
Haemorrhoidectomy	0	< 5	*
Hysteroscopy	5	10	-50%
Inguinal herniorrhaphy	12	22	-45%
Myringoplasty / Tympanoplasty	0	< 5	n/a
Myringotomy	0	< 5	n/a
Other - General	0	< 5	n/a
Prostatectomy	0	< 5	n/a
Septoplasty	0	< 5	n/a
Tonsillectomy	0	< 5	n/a
Total hip replacement	30	17	76%
Total knee replacement	21	23	-9%
Varicose veins stripping and ligation	0	< 5	n/a

Manly District Hospital: Patients ready for elective surgery

as at 31st December 2017

Patients ready for elective surgery, on the waiting list for longer than 12 months

	As at 31 Dec 2017	Same time last year
All specialties	0	0

- * Suppressed due to small numbers and to protect privacy. Relevant graphs are also suppressed.
- < 5 Less than five patients. For measures by urgency category, counts are included in an adjacent category. Relevant graphs are also suppressed.
- 1. Excluding staged procedures.
- 2. Excluding staged procedures and cystoscopy.
- 3. Including non-urgent cystoscopy.
- 4. Excludes the total number of days the patient was coded as 'not ready for surgery'.
- 5. This is the number of days it took for half of patients who received elective surgery during the period to be admitted and receive their surgery. The other half took equal to or longer than the median to be admitted for surgery.
- 6. This is the number of days it took for 90% of patients who received elective surgery during the period to be admitted and receive their surgery. The final 10% of patients took equal to or longer than the 90th percentile.
- 7. The procedures included in this list are procedures which are high volume; some may be associated with long waiting periods. For a description of these procedures see *Elective Surgery Glossary of Common Procedures*, *December 2012*.
- 8. Includes staged procedures, non-urgent cystoscopy, and patients currently not available for personal reasons.

For more information: For details of methods, see the *Technical Supplement: Elective surgery measures,* July to September 2016.

Note: All percentages rounded to whole numbers and therefore percentages may not add to 100%.

Source: Waiting List Collection On-Line System, NSW Health (extracted 23 January 2018.).