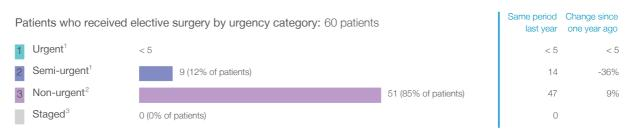
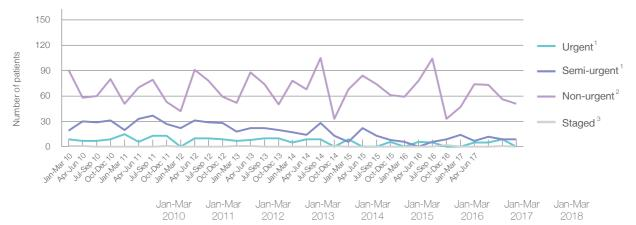
Lachlan Health Service - Forbes: Elective surgery performed January to March 2018



Patients who received elective surgery by urgency category by quarter, January 2013 to March 2018



All categories	120	86	64	78	100	83	65	61	60
Urgent <sup>1</sup>	9	15	< 5	7	5	9	< 5	< 5	< 5
Semi-urgent <sup>1</sup>	19	20	22	18	17	6	6	14	9
Non-urgent <sup>2</sup>	91	51	42	52	78	68	59	47	51
Staged <sup>3</sup>	1	0	0	1	0	0	0	0	0

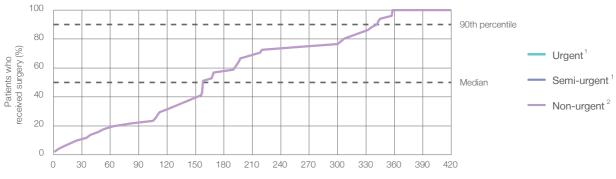
# District group 2 hospitals (C2) Western NSW Local Health District

www.bhi.nsw.gov.au

## Lachlan Health Service - Forbes: Time waited to receive elective surgery January to March 2018

Percentage of patients who received surgery within the clinically recommended timeframe					Peer group (this period)
1 Urgent <sup>1</sup>	Recommended: 30 days	*		*	100%
2 Semi-urgent <sup>1</sup>	Recommended: 90 days	*		100%	98.9%
3 Non-urgent 2	Recommended: 365 days		100%	100%	99.0%

Percentage of patients who received elective surgery by waiting time (days)



Days on waiting list <sup>4</sup>

Waiting time (days) for people who received surgery by urgency category	Peer group (this period)	This hospital (same period last year)	Peer group (same period last year)
<b>1 Urgent:</b> <sup>1</sup> < 5			
Median time to receive surgery *	12	*	13
90th percentile time to receive surgery *	26	*	25
2 Semi-urgent: 1 9 patients			
Median time to receive surgery *	41	27	41
90th percentile time to receive surgery	77	*	77
3 Non-urgent: <sup>2</sup> 51 patients			
Median time to receive surgery 158 days	160	193	179
90th percentile time to receive surgery *	322	*	329

# Lachlan Health Service - Forbes: Time waited to receive elective surgery January to March 2018

Median<sup>5</sup> waiting time (days) for patients who received elective surgery by specialty of surgeon Same period Peer group last year (this period) Cardiothoracic surgery n/a (0 patients) n/a n/a Ear, nose and throat surgery 332 days (17 patients) 248 197 General surgery 37 days (12 patients) 41 42 Gynaecology (7 patients) \* 35 Medical 19 n/a (0 patients) n/a Neurosurgery n/a (0 patients) n/a n/a Ophthalmology 179 158 days (24 patients) 194 Orthopaedic surgery n/a (0 patients) n/a 100 Plastic surgery n/a (0 patients) n/a n/a Urology n/a (0 patients) n/a 39 Vascular surgery n/a (0 patients) 220 n/a

Median <sup>5</sup> waiting time (days) for pati	ents who received	elective surgery by common procedures 7	Same period last year	Peer group (this period)
Abdominal hysterectomy	* (< 5 patients)		n/a	52
Cataract extraction		158 days (24 patients)	194	185
Cholecystectomy	n/a (0 patients)		n/a	57
Coronary artery bypass graft	n/a (0 patients)		n/a	n/a
Cystoscopy	n/a (0 patients)		n/a	34
Haemorrhoidectomy	n/a (0 patients)		*	48
Hysteroscopy	n/a (0 patients)		n/a	35
Inguinal herniorrhaphy	* (< 5 patients)		*	61
Myringoplasty / Tympanoplasty	n/a (0 patients)		n/a	*
Myringotomy	n/a (0 patients)		n/a	n/a
Other - General	n/a (0 patients)		*	40
Prostatectomy	n/a (0 patients)		n/a	64
Septoplasty	* (< 5 patients)		*	127
Tonsillectomy		334 days (10 patients)	*	282
Total hip replacement	n/a (0 patients)		n/a	n/a
Total knee replacement	n/a (0 patients)		n/a	n/a
Varicose veins stripping and ligation	n/a (0 patients)		n/a	207
			•	

Lachlan Health Service - Forbes: Elective surgery waiting list January to March 2018		Change since one year ago
Patients ready for surgery on waiting list at start of quarter: 125 patients	112	12%
Patients ready for surgery on waiting list at end of quarter: 117 patients	116	1%
Patients not ready for surgery <sup>8</sup> on waiting list at end of quarter: 8 patients	6	33%

# **Lachlan Health Service - Forbes:** Patients ready for elective surgery as at 31st March 2018

Patients ready for surgery	on waiting list by urgency category:	117 patients			Change since one year ago
1 Urgent <sup>1</sup>	0 (0%)			< 5	*
2 Semi-urgent <sup>1</sup>	0 (0%)			< 5	*
3 Non-urgent <sup>2</sup>			117 (100%)	116	3%

## Lachlan Health Service - Forbes: Patients ready for elective surgery as at 31st March 2018

Patients ready for elective surgery by specialty of surgeon: 117 patients

	As at 31 Mar 2018	Same time last year	Change since one year ago
		110	10/
All specialties	117	116	1%
Cardiothoracic surgery	0	0	n/a
Ear, nose and throat surgery	46	55	-16%
General surgery	< 5	< 5	*
Gynaecology	0	< 5	*
Medical	0	0	n/a
Neurosurgery	0	0	n/a
Ophthalmology	68	57	19%
Orthopaedic surgery	0	0	n/a
Plastic surgery	0	0	n/a
Urology	0	0	n/a
Vascular surgery	0	0	n/a

Patients ready for elective surgery for common procedures <sup>7</sup>

	As at 31 Mar 2018	Same time last year	Change since one year ago
Abdominal hysterectomy	0	< 5	n/a
Cataract extraction	68	57	19%
Cholecystectomy	0	< 5	n/a
Coronary artery bypass graft	0	< 5	n/a
Cystoscopy	0	< 5	n/a
Haemorrhoidectomy	0	< 5	n/a
Hysteroscopy	0	< 5	*
Inguinal herniorrhaphy	0	< 5	n/a
Myringoplasty / Tympanoplasty	0	< 5	n/a
Myringotomy	0	< 5	n/a
Other - General	0	< 5	n/a
Prostatectomy	0	< 5	n/a
Septoplasty	17	10	70%
Tonsillectomy	25	33	-24%
Total hip replacement	0	< 5	n/a
Total knee replacement	0	< 5	n/a
Varicose veins stripping and ligation	0	< 5	n/a

Lachlan Health Service - Forbes: Patients ready for elective surger as at 31st March 2018	ery	
Patients ready for elective surgery, on the waiting list for longer than 12 months		
	As at 31 Mar 2018	Same time last year
All specialties	0	0

Suppressed due to small numbers and to protect privacy. Relevant graphs are also suppressed.

- < 5 Less than five patients. For measures by urgency category, counts are included in an adjacent category. Relevant graphs are also suppressed.
- 1. Excluding staged procedures.
- 2. Excluding staged procedures and cystoscopy.
- 3. Including non-urgent cystoscopy.
- 4. Excludes the total number of days the patient was coded as 'not ready for surgery'.
- 5. This is the number of days it took for half of patients who received elective surgery during the period to be admitted and receive their surgery. The other half took equal to or longer than the median to be admitted for surgery.
- 6. This is the number of days it took for 90% of patients who received elective surgery during the period to be admitted and receive their surgery. The final 10% of patients took equal to or longer than the 90th percentile.
- 7. The procedures included in this list are procedures which are high volume; some may be associated with long waiting periods. For a description of these procedures see *Elective Surgery Glossary of Common Procedures, December 2012.*
- 8. Includes staged procedures, non-urgent cystoscopy, and patients currently not available for personal reasons.
- For more information: For details of methods, see the *Technical Supplement: Elective surgery measures, January to March 2018.*

Note: All percentages rounded to whole numbers and therefore percentages may not add to 100%.

Source: Waiting List Collection On-Line System, NSW Health (extracted 13 April 2018.).

District group 2 hospitals (C2)

Western NSW Local Health District