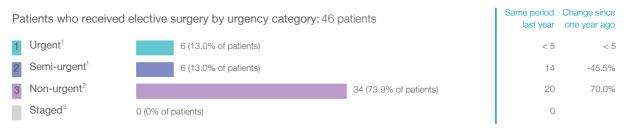
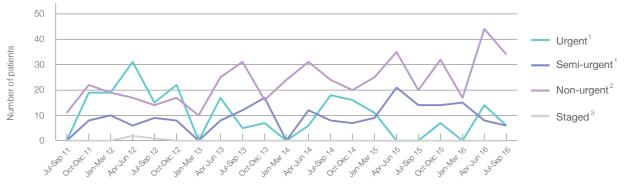
Maclean District Hospital: Elective surgery performed

July to September 2016



Patients who received elective surgery by urgency category by quarter, July 2011 to September 2016



Jul-Sep Jul-Sep Jul-Sep Jul-Sep Jul-Sep Jul-Sep 2011 2012 2013 2014 2015 2016

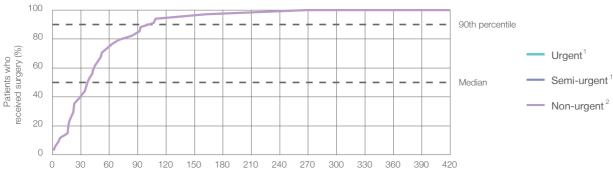
All categories	11	39	48	50	34	46
Urgent ¹	< 5	15	5	18	< 5	6
Semi-urgent ¹	< 5	9	12	8	14	6
Non-urgent ²	11	14	31	24	20	34
Staged ³	0	1	0	0	0	0

Maclean District Hospital: Time waited to receive elective surgery

July to September 2016

Percentage of patients who received surgery within the clinically recommended timeframe					Peer group (this period)
1 Urgent ¹	Recommended: 30 days	*		*	99.6%
2 Semi-urgent ¹	Recommended: 90 days	*		100%	99.2%
3 Non-urgent ²	Recommended: 365 days		100%	100%	99.4%

Percentage of patients who received elective surgery by waiting time (days)



Days on waiting list ⁴

Waiting time (days) for people who received surgery by urgency category	Peer group (this period)	This hospital (same period last year)	Peer group (same period last year)
1 Urgent: ¹ 6 patients			
Median time to receive surgery *	11	*	11
90th percentile time to receive surgery *	26	*	26
2 Semi-urgent: 1 6 patients			
Median time to receive surgery *	35	47	35
90th percentile time to receive surgery *	76	*	76
3 Non-urgent: ² 34 patients			
Median time to receive surgery 38 days	159	49	185
90th percentile time to receive surgery *	334	*	354

Maclean District Hospital: Time waited to receive elective surgery

July to September 2016

Median ⁵ waiting time (days) for patients who received elective surgery by specialty of surgeon			Peer group (this period)
Cardiothoracic surgery	n/a (0 patients)	n/a	n/a
Ear, nose and throat surgery	n/a (0 patients)	n/a	112
General surgery	22 days (21 patients)	47	35
Gynaecology	n/a (0 patients)	n/a	31
Medical	* (< 5 patients)	n/a	14
Neurosurgery	n/a (0 patients)	n/a	n/a
Ophthalmology	n/a (0 patients)	n/a	175
Orthopaedic surgery	48 days (24 patients)	48	76
Plastic surgery	n/a (0 patients)	n/a	n/a
Urology	n/a (0 patients)	n/a	35
Vascular surgery	n/a (0 patients)	n/a	141

Median ⁵ waiting time (days) for patient	s who received elective surgery by common procedures ⁷	Same period last year	Peer group (this period)
Abdominal hysterectomy	n/a (0 patients)	n/a	50
Cataract extraction	n/a (0 patients)	n/a	191
Cholecystectomy	n/a (0 patients)	n/a	43
Coronary artery bypass graft	n/a (0 patients)	n/a	n/a
Cystoscopy	n/a (0 patients)	n/a	25
Haemorrhoidectomy	n/a (0 patients)	n/a	49
Hysteroscopy	n/a (0 patients)	n/a	25
Inguinal herniorrhaphy	n/a (0 patients)	n/a	56
Myringoplasty / Tympanoplasty	n/a (0 patients)	n/a	*
Myringotomy	n/a (0 patients)	n/a	*
Other - General	n/a (0 patients)	n/a	24
Prostatectomy	n/a (0 patients)	n/a	65
Septoplasty	n/a (0 patients)	n/a	255
Tonsillectomy	n/a (0 patients)	n/a	159
Total hip replacement	n/a (0 patients)	n/a	n/a
Total knee replacement	n/a (0 patients)	n/a	n/a
Varicose veins stripping and ligation	n/a (0 patients)	n/a	142

www.bhi.nsw.gov.au

Maclean District Hospital: Elective surgery waiting list July to September 2016

Patients ready for surgery on waiting list at start of quarter: 21 patients Patients ready for surgery on waiting list at end of quarter: 23 patients

Patients not ready for surgery⁸ on waiting list at end of guarter: 0 patients

Maclean District Hospital: Patients ready for elective surgery as at 30th September 2016

P	atients ready for surgery or	n waiting list by urgency category: 2	3 patients	Same period last year	Change sinc one year ag
1	Urgent ¹	< 5		0	
2	Semi-urgent ¹	< 5		11	
3	Non-urgent ²		23 (100%)	24	-16.79

Same period Change since last year one year ago

24

35

1

-12.5%

-34.3%

-100.0%

Maclean District Hospital: Patients ready for elective surgery

as at 30th September 2016

Patients ready for elective surgery by specialty of surgeon: 23 patients

	As at 30 Sep 2016	Same time last year	Change since one year ago
All specialties	23	35	-34.3%
Cardiothoracic surgery	0	0	n/a
Ear, nose and throat surgery	0	0	n/a
General surgery	8	19	-57.9%
Gynaecology	0	0	n/a
Medical	0	< 5	*
Neurosurgery	0	0	n/a
Ophthalmology	0	0	n/a
Orthopaedic surgery	15	13	15.4%
Plastic surgery	0	0	n/a
Urology	0	0	n/a
Vascular surgery	0	0	n/a

Patients ready for elective surgery for common procedures 7

	As at 30 Sep 2016	Same time last year	Change since one year ago
Abdominal hysterectomy	0	< 5	n/a
Cataract extraction	0	< 5	n/a
Cholecystectomy	0	< 5	n/a
Coronary artery bypass graft	0	< 5	n/a
Cystoscopy	0	< 5	n/a
Haemorrhoidectomy	0	< 5	n/a
Hysteroscopy	0	< 5	n/a
Inguinal herniorrhaphy	0	< 5	n/a
Myringoplasty / Tympanoplasty	0	< 5	n/a
Myringotomy	0	< 5	n/a
Other - General	0	< 5	n/a
Prostatectomy	0	< 5	n/a
Septoplasty	0	< 5	n/a
Tonsillectomy	0	< 5	n/a
Total hip replacement	0	< 5	n/a
Total knee replacement	0	< 5	n/a
Varicose veins stripping and ligation	0	< 5	n/a

Maclean District Hospital: Patients ready for elective surgery

as at 30th September 2016

Patients ready for elective surgery, on the waiting list for longer than 12 months

	As at 30 Sep	As at 30 Sep 2016 Same time las	
All specialties		0	0

- Suppressed due to small numbers and to protect privacy. Relevant graphs are also suppressed.
- < 5 Less than five patients. For measures by urgency category, counts are included in an adjacent category. Relevant graphs are also suppressed.
- 1. Excluding staged procedures.
- 2. Excluding staged procedures and cystoscopy.
- 3. Including non-urgent cystoscopy.
- 4. Excludes the total number of days the patient was coded as 'not ready for surgery'.
- 5. This is the number of days it took for half of patients who received elective surgery during the period to be admitted and receive their surgery. The other half took equal to or longer than the median to be admitted for surgery.
- 6. This is the number of days it took for 90% of patients who received elective surgery during the period to be admitted and receive their surgery. The final 10% of patients took equal to or longer than the 90th percentile.
- 7. The procedures included in this list are procedures which are high volume; some may be associated with long waiting periods. For a description of these procedures see *Elective Surgery Glossary of Common Procedures, December 2012.*
- 8. Includes staged procedures, non-urgent cystoscopy, and patients currently not available for personal reasons.
- For more information: For details of methods, see the *Technical Supplement: Elective surgery measures,* July to September 2016.
- Note: All percentages rounded to whole numbers and therefore percentages may not add to 100%.
- Source: Waiting List Collection On-Line System, NSW Health (extracted 17 October 2016.).