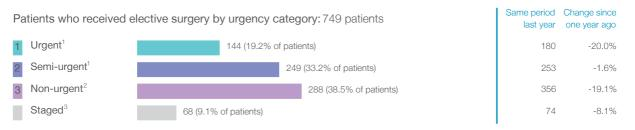
Shoalhaven District Memorial Hospital

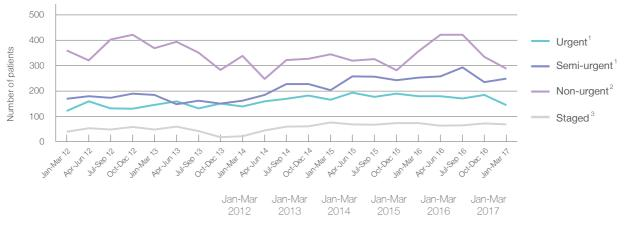
More information is available on BHI's interactive portal at www.bhi.nsw.gov.au/healthcare_observer

Shoalhaven District Memorial Hospital: Elective surgery performed

January to March 2017



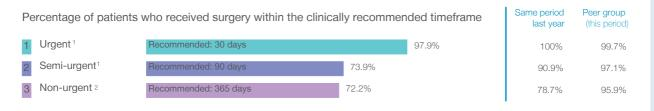
Patients who received elective surgery by urgency category by quarter, January 2012 to March 2017



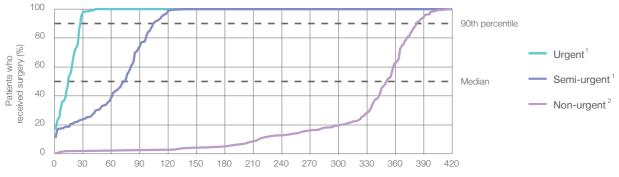
All categories	692	748	661	790	863	749
Urgent ¹	122	146	139	166	180	144
Semi-urgent ¹	170	185	162	203	253	249
Non-urgent ²	360	369	338	345	356	288
Staged ³	40	48	22	76	74	68

More information is available on BHI's interactive portal at www.bhi.nsw.gov.au/healthcare_observer

Shoalhaven District Memorial Hospital: Time waited to receive elective surgery January to March 2017



Percentage of patients who received elective surgery by waiting time (days)





Waiting time (days) for people who rece	ived surgery by urgency category	Peer group (this period)	This hospital (same period last year)	Peer group (same period last year)
1 Urgent: ¹ 144 patients				
Median time to receive surgery	15 days	13	14	13
90th percentile time to receive surgery	28 days	27	27	27
2 Semi-urgent: 1249 patients				
Median time to receive surgery	74 days	50	70	51
90th percentile time to receive surgery	105 days	84	90	85
3 Non-urgent: ² 288 patients				
Median time to receive surgery	351 day	/s 266	356	273
90th percentile time to receive surgery	383	days 358	379	358

Illawarra Shoalhaven Local Health District

www.bhi.nsw.gov.au

More information is available on BHI's interactive portal at www.bhi.nsw.gov.au/healthcare_observer

Shoalhaven District Memorial Hospital: Time waited to receive elective surgery

January to March 2017

ts who received elective su	urgery by specialty of surgeon	Same period last year	Peer group (this period)
n/a (0 patients)		n/a	*
	272 days (55 patients)	358	247
71 days (191 patients)		61	62
28 days (108 patients)		26	49
n/a (0 patients)		n/a	21
n/a (0 patients)		n/a	n/a
	344 days (111 patients)	351	287
	357 days (61 patients)	229	236
104 days (93 patie	nts)	83	81
28 days (130 patients)		63	39
n/a (0 patients)		n/a	23
	n/a (0 patients) 71 days (191 patients) 28 days (108 patients) n/a (0 patients) n/a (0 patients) n/a (0 patients) 104 days (93 patients) 28 days (130 patients)	272 days (55 patients) 71 days (191 patients) 28 days (108 patients) n/a (0 patients) n/a (0 patients) 344 days (111 patients) 357 days (61 patients) 104 days (93 patients) 28 days (130 patients)	Iast yearn/a (0 patients)n/a272 days (55 patients)3581 71 days (191 patients)6128 days (108 patients)26n/a (0 patients)n/an/a (0 patients)n/a1 0 patients)n/a344 days (111 patients)351357 days (61 patients)2291 04 days (93 patients)8328 days (130 patients)63

Median ⁵ waiting time (days) for patient	s who received elective surge	ery by	common procedures ⁷	Same period last year	Peer group (this period)	
Abdominal hysterectomy	82 days (11 patients)			83	82	
Cataract extraction		3	344 days (109 patients)	351	292	
Cholecystectomy	85 days (42 patients)			79	70	
Coronary artery bypass graft	n/a (0 patients)			n/a	n/a	
Cystoscopy	25 days (39 patients)			58	29	
Haemorrhoidectomy	* (8 patients)			*	78	
Hysteroscopy	26 days (33 patients)			22	35	
Inguinal herniorrhaphy			362 days (24 patients)	340	105	
Myringoplasty / Tympanoplasty	* (< 5 patients)			*	309	
Myringotomy	n/a (0 patients)			*	64	
Other - General	* (6 patients)			6	55	
Prostatectomy	26 days (29 patients)			73	64	
Septoplasty	* (7 patients)			364	324	
Tonsillectomy	26	87 days ((28 patients)	356	286	
Total hip replacement	* (8 patients)			365	275	
Total knee replacement			360 days (14 patients)	381	313	
Varicose veins stripping and ligation	n/a (0 patients)			n/a	144	
			•	• · · · · · · · · · · · · · · · · · · ·		

Major hospitals (B) Illawarra Shoalhaven Local Health District

7 1

More information is available on BHI's interactive portal at www.bhi.nsw.gov.au/healthcare_observer

Shoalhaven District Memorial Hospital: Elective surgery waiting list			
January to March 2017		Change since one year ago	
Patients ready for surgery on waiting list at start of quarter: 1,669 patients	1,754	-4.8%	
Patients ready for surgery on waiting list at end of quarter: 1,737 patients	1,739	-0.1%	
Patients not ready for surgery ⁸ on waiting list at end of quarter: 232 patients	224	3.6%	

Shoalhaven District Memorial Hospital: Patients ready for elective surgery as at 31st March 2017

Patients ready for surgery on waiting list by urgency category: 1,737 patients Same period Challest year on				Change since one year ago
1 Urgent ¹	24 (1.4%)		24	0.0%
2 Semi-urgent ¹	211 (12.1%)		188	12.2%
3 Non-urgent ²		1,502 (86.5%)	1,527	-1.6%

Shoalhaven District Memorial Hospital: Patients ready for elective surgery

as at 31st March 2017

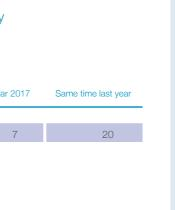
Patients ready for elective surgery by specialty of surgeon: 1,737 patients

	As at 31 Mar 2017	Same time last year	Change since one year ago
All specialties	1,737	1,739	-0.1%
Cardiothoracic surgery	0	0	-0.1% n/a
Ear, nose and throat surgery	280	273	2.6%
General surgery	256	226	13.3%
Gynaecology	107	121	-11.6%
Medical	0	0	n/a
Neurosurgery	0	0	n/a
Ophthalmology	605	691	-12.4%
Orthopaedic surgery	232	212	9.4%
Plastic surgery	198	173	14.5%
Urology	59	43	37.2%
Vascular surgery	0	0	n/a

Patients ready for elective surgery for common procedures 7

	As at 31 Mar 2017	Same time last year	Change since one year ago
Abdominal hysterectomy	15	14	7.1%
Cataract extraction	598	668	-10.5%
Cholecystectomy	40	45	-11.1%
Coronary artery bypass graft	0	< 5	n/a
Cystoscopy	21	5	320.0%
Haemorrhoidectomy	11	14	-21.4%
Hysteroscopy	27	21	28.6%
Inguinal herniorrhaphy	69	70	-1.4%
Myringoplasty / Tympanoplasty	10	7	42.9%
Myringotomy	< 5	< 5	n/a
Other - General	6	5	20.0%
Prostatectomy	16	16	0.0%
Septoplasty	45	47	-4.3%
Tonsillectomy	98	100	-2.0%
Total hip replacement	43	29	48.3%
Total knee replacement	87	96	-9.4%
Varicose veins stripping and ligation	0	< 5	n/a

www.bhi.nsw.gov.au



Shoalhaven District Memorial Hospital

Shoalhaven District Memorial Hospital: Patients ready for elective surgery as at 31st March 2017

Patients ready for elective surgery, on the waiting list for longer than 12 months



Suppressed due to small numbers and to protect privacy. Relevant graphs are also suppressed.

- < 5 Less than five patients. For measures by urgency category, counts are included in an adjacent category. Relevant graphs are also suppressed.
- 1. Excluding staged procedures.
- 2. Excluding staged procedures and cystoscopy.
- 3. Including non-urgent cystoscopy.
- 4. Excludes the total number of days the patient was coded as 'not ready for surgery'.
- 5. This is the number of days it took for half of patients who received elective surgery during the period to be admitted and receive their surgery. The other half took equal to or longer than the median to be admitted for surgery.
- 6. This is the number of days it took for 90% of patients who received elective surgery during the period to be admitted and receive their surgery. The final 10% of patients took equal to or longer than the 90th percentile.
- 7. The procedures included in this list are procedures which are high volume; some may be associated with long waiting periods. For a description of these procedures see *Elective Surgery Glossary of Common Procedures, December 2012.*
- 8. Includes staged procedures, non-urgent cystoscopy, and patients currently not available for personal reasons.
- For more information: For details of methods, see the *Technical Supplement: Elective surgery measures, July to September 2016.*

Note: All percentages rounded to whole numbers and therefore percentages may not add to 100%.

Source: Waiting List Collection On-Line System, NSW Health (extracted 18 April 2017.).