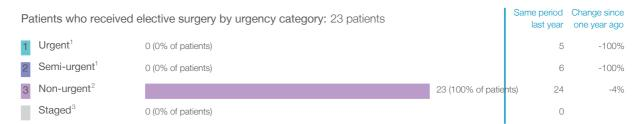
## Maclean District Hospital: Elective surgery performed

October to December 2018

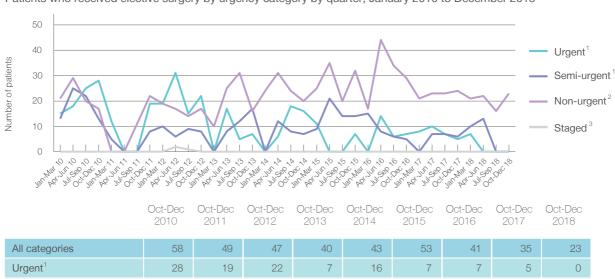
Semi-urgent

Non-urgent<sup>2</sup>

Staged<sup>3</sup>



Patients who received elective surgery by urgency category by quarter, January 2010 to December 2018



### Maclean District Hospital: Time waited to receive elective surgery

October to December 2018

Percentage of patients who received surgery within the clinically recommended timeframe

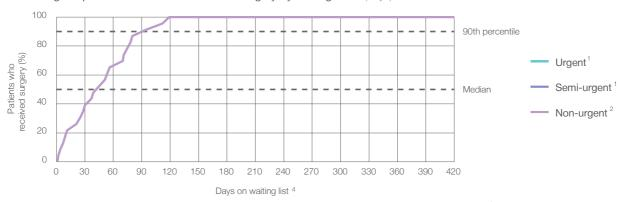
Same period last year (this period)

Urgent 1 Recommended: 30 days \* 100%

Semi-urgent 1 Recommended: 90 days \* 99.7%

Non-urgent 2 Recommended: 365 days 100% 100% 99.2%

Percentage of patients who received elective surgery by waiting time (days)



Waiting time (days) for people who receive	ed surgery by urgency category	Peer group (this period)	(same period last year)	(same period last year)	
1 Urgent: 1 0 patients					
Median time to receive surgery *		13	*	9	
90th percentile time to receive surgery *		26	*	26	
2 Semi-urgent: 10 patients					
Median time to receive surgery *		41	*	39	
90th percentile time to receive surgery *		77	*	77	
3 Non-urgent: <sup>2</sup> 23 patients					
Median time to receive surgery	45 days	136	62	147	
90th percentile time to receive surgery *		316	*	308	

# Maclean District Hospital: Time waited to receive elective surgery

October to December 2018

Median <sup>5</sup> waiting time (days) for patients who received elective surgery by specialty of surgeon		Same period last year	Peer group (this period)
Cardiothoracic surgery	n/a (0 patients)	n/a	n/a
Ear, nose and throat surgery	n/a (0 patients)	n/a	202
General surgery	n/a (0 patients)	16	36
Gynaecology	n/a (0 patients)	n/a	37
Medical	n/a (0 patients)	*	26
Neurosurgery	n/a (0 patients)	n/a	n/a
Ophthalmology	n/a (0 patients)	n/a	136
Orthopaedic surgery	45 days (23 patients)	72	107
Plastic surgery	n/a (0 patients)	n/a	n/a
Urology	n/a (0 patients)	n/a	33
Vascular surgery	n/a (0 patients)	n/a	237

Median <sup>5</sup> waiting time (days) for patie	nts who received elective surgery by common procedures 7	Same period last year	Peer group (this period)
Abdominal hysterectomy	n/a (0 patients)	n/a	69
Cataract extraction	n/a (0 patients)	n/a	161
Cholecystectomy	n/a (0 patients)	n/a	49
Coronary artery bypass graft	n/a (0 patients)	n/a	n/a
Cystoscopy	n/a (0 patients)	n/a	31
Haemorrhoidectomy	n/a (0 patients)	*	45
Hysteroscopy	n/a (0 patients)	n/a	33
Inguinal herniorrhaphy	n/a (0 patients)	n/a	66
Myringoplasty / Tympanoplasty	n/a (0 patients)	n/a	*
Myringotomy	n/a (0 patients)	n/a	*
Other - General	n/a (0 patients)	n/a	25
Prostatectomy	n/a (0 patients)	n/a	79
Septoplasty	n/a (0 patients)	n/a	282
Tonsillectomy	n/a (0 patients)	n/a	260
Total hip replacement	n/a (0 patients)	n/a	n/a
Total knee replacement	n/a (0 patients)	n/a	n/a
Varicose veins stripping and ligation	n/a (0 patients)	n/a	234

#### More information is available on BHI's interactive portal at www.bhi.nsw.gov.au/healthcare\_observer

### Maclean District Hospital: Elective surgery waiting list October to December 2018

October to December 2018		Change since one year ago
Patients ready for surgery on waiting list at start of quarter: 17 patients	31	-45%
Patients ready for surgery on waiting list at end of quarter: 16 patients	23	-30%
Patients not ready for surgery <sup>8</sup> on waiting list at end of quarter: 5 patients	0	

# Maclean District Hospital: Patients ready for elective surgery

as at 31st December 2018

Pa	atients ready for surgery or	waiting list by urgency category: 16 patients			one year ago
1	Urgent 1	0 (0%)		0	
2	Semi-urgent <sup>1</sup>	0 (0%)		0	
3	Non-urgent <sup>2</sup>		16 (100%)	23	-30%

### Maclean District Hospital: Patients ready for elective surgery

as at 31st December 2018

Patients ready for elective surgery by specialty of surgeon: 16 patients

	As at 31 Dec 2018	Same time last year	Change since one year ago
All specialties	16	23	-30%
Cardiothoracic surgery	0	0	n/a
Ear, nose and throat surgery	0	0	n/a
General surgery	0	6	-100%
Gynaecology	0	0	n/a
Medical	0	0	n/a
Neurosurgery	0	0	n/a
Ophthalmology	0	0	n/a
Orthopaedic surgery	16	17	-6%
Plastic surgery	0	0	n/a
Urology	0	0	n/a
Vascular surgery	0	0	n/a

Patients ready for elective surgery for common procedures <sup>7</sup>

	As at 31 Dec 2018	Same time last year	Change since one year ago
Abdominal hysterectomy	0	< 5	n/a
Cataract extraction	0	< 5	n/a
Cholecystectomy	0	< 5	n/a
Coronary artery bypass graft	0	< 5	n/a
Cystoscopy	0	< 5	n/a
Haemorrhoidectomy	0	< 5	n/a
Hysteroscopy	0	< 5	n/a
Inguinal herniorrhaphy	0	< 5	n/a
Myringoplasty / Tympanoplasty	0	< 5	n/a
Myringotomy	0	< 5	n/a
Other - General	0	< 5	n/a
Prostatectomy	0	< 5	n/a
Septoplasty	0	< 5	n/a
Tonsillectomy	0	< 5	n/a
Total hip replacement	0	< 5	n/a
Total knee replacement	0	< 5	n/a
Varicose veins stripping and ligation	0	< 5	n/a

#### Maclean District Hospital: Patients ready for elective surgery

as at 31st December 2018

Patients ready for elective surgery, on the waiting list for longer than 12 months

	As at 31 Dec 2018 Same time last year	
All the	0	0
All specialties	0	0

- \* Suppressed due to small numbers and to protect privacy. Relevant graphs are also suppressed.
- < 5 Less than five patients. For measures by urgency category, counts are included in an adjacent category. Relevant graphs are also suppressed.
- 1. Excluding staged procedures.
- 2. Excluding staged procedures and cystoscopy.
- 3. Including non-urgent cystoscopy.
- 4. Excludes the total number of days the patient was coded as 'not ready for surgery'.
- 5. This is the number of days it took for half of patients who received elective surgery during the period to be admitted and receive their surgery. The other half took equal to or longer than the median to be admitted for surgery.
- 6. This is the number of days it took for 90% of patients who received elective surgery during the period to be admitted and receive their surgery. The final 10% of patients took equal to or longer than the 90th percentile.
- 7. The procedures included in this list are procedures which are high volume; some may be associated with long waiting periods. For a description of these procedures see *Elective Surgery Glossary of Common Procedures, December 2012*.
- 8. Includes staged procedures, non-urgent cystoscopy, and patients currently not available for personal reasons.

For more information: For details of methods, see the *Technical Supplement: Emergency department, ambulance, admitted patients and elective surgery, October to December 2018.* 

Note: All percentages rounded to whole numbers and therefore percentages may not add to 100%.

Source: Waiting List Collection On-Line System, NSW Health (extracted 21 January 2019.).