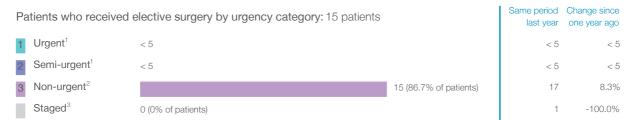
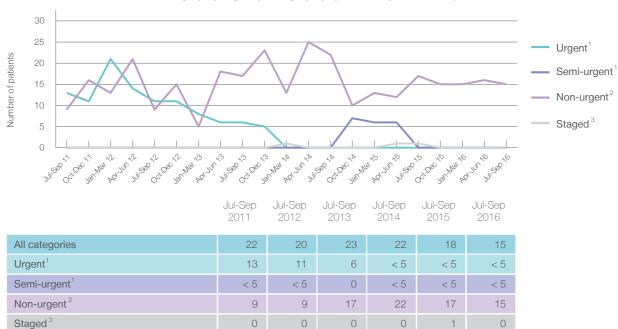
Milton and Ulladulla Hospital: Elective surgery performed

July to September 2016



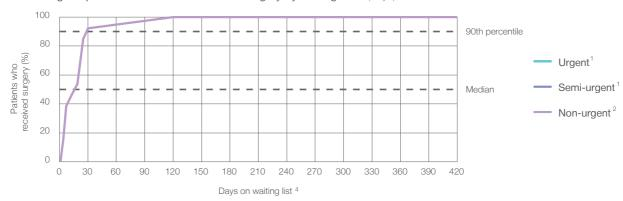
Patients who received elective surgery by urgency category by quarter, July 2011 to September 2016



Milton and Ulladulla Hospital: Time waited to receive elective surgery July to September 2016

Р	ercentage of patients	who received surgery within the clinical	ally recommend	led timeframe	Same period last year	Peer group (this period)
1	Urgent ¹	Recommended: 30 days	*		*	99.6%
2	Semi-urgent ¹	Recommended: 90 days	*		*	99.2%
3	Non-urgent 2	Recommended: 365 days		100%	100%	99.4%

Percentage of patients who received elective surgery by waiting time (days)



Waiting time (days) for people who received surgery by urgency category Peer group (this period)		(same period last year)	(same period last year)
1 Urgent: 1 < 5			
Median time to receive surgery *	11	*	11
90th percentile time to receive surgery *	26	*	26
2 Semi-urgent: 1 < 5			
Median time to receive surgery *	35	*	35
90th percentile time to receive surgery *	76	*	76
3 Non-urgent: 2 15 patients			
Median time to receive surgery	159	17	185
90th percentile time to receive surgery *	334	*	354

This hospital

Peer group

Milton and Ulladulla Hospital: Time waited to receive elective surgery July to September 2016

Median ⁵ waiting time (days) for patien	nts who received elective surgery by specialty of surgeon	Same period last year	Peer group (this period)
Cardiothoracic surgery	n/a (0 patients)	n/a	n/a
Ear, nose and throat surgery	n/a (0 patients)	n/a	112
General surgery	19 days (14 patients)	15	35
Gynaecology	* (< 5 patients)	*	31
Medical	n/a (0 patients)	*	14
Neurosurgery	n/a (0 patients)	n/a	n/a
Ophthalmology	n/a (0 patients)	n/a	175
Orthopaedic surgery	n/a (0 patients)	n/a	76
Plastic surgery	n/a (0 patients)	n/a	n/a
Urology	n/a (0 patients)	n/a	35
Vascular surgery	n/a (0 patients)	n/a	141

Median ⁵ waiting time (days) for patie	nts who received elective surgery by common procedures ⁷	Same period last year	Peer group (this period)
Abdominal hysterectomy	n/a (0 patients)	n/a	50
Cataract extraction	n/a (0 patients)	n/a	191
Cholecystectomy	n/a (0 patients)	n/a	43
Coronary artery bypass graft	n/a (0 patients)	n/a	n/a
Cystoscopy	n/a (0 patients)	n/a	25
Haemorrhoidectomy	n/a (0 patients)	n/a	49
Hysteroscopy	n/a (0 patients)	n/a	25
Inguinal herniorrhaphy	n/a (0 patients)	n/a	56
Myringoplasty / Tympanoplasty	n/a (0 patients)	n/a	*
Myringotomy	n/a (0 patients)	n/a	*
Other - General	n/a (0 patients)	n/a	24
Prostatectomy	n/a (0 patients)	n/a	65
Septoplasty	n/a (0 patients)	n/a	255
Tonsillectomy	n/a (0 patients)	n/a	159
Total hip replacement	n/a (0 patients)	n/a	n/a
Total knee replacement	n/a (0 patients)	n/a	n/a
Varicose veins stripping and ligation	n/a (0 patients)	n/a	142

Milton and Ulladulla Hospital: Elective surgery waiting list

July to September 2016

Same period last year Change since one year ago

Patients ready for surgery on waiting list at start of quarter: < 5

Patients ready for surgery on waiting list at end of quarter: < 5

7 -42.9%

Milton and Ulladulla Hospital: Patients ready for elective surgery

Patients not ready for surgery 8 on waiting list at end of quarter: 1 patients

as at 30th September 2016

Patients ready for surgery on waiting list by urgency category: <5

Urgent 1	0 (0%)
Semi-urgent ¹	< 5
Non-urgent ²	< 5
	Semi-urgent ¹

)
*
*

0

Milton and Ulladulla Hospital: Patients ready for elective surgery

as at 30th September 2016

Patients ready for elective surgery by specialty of surgeon: 4 patients

	As at 30 Sep 2016	Same time last year	Change since one year ago
All specialties	< 5	7	*
Cardiothoracic surgery	0	0	n/a
Ear, nose and throat surgery	0	0	n/a
General surgery	< 5	5	*
Gynaecology	0	< 5	*
Medical	0	0	n/a
Neurosurgery	0	0	n/a
Ophthalmology	0	0	n/a
Orthopaedic surgery	0	0	n/a
Plastic surgery	0	0	n/a
Urology	0	0	n/a
Vascular surgery	0	0	n/a

Patients ready for elective surgery for common procedures 7

	As at 30 Sep 2016	Same time last year	Change since one year ago
Abdominal hysterectomy	0	< 5	n/a
Cataract extraction	0	< 5	n/a
Cholecystectomy	0	< 5	n/a
Coronary artery bypass graft	0	< 5	n/a
Cystoscopy	0	< 5	n/a
Haemorrhoidectomy	0	< 5	n/a
Hysteroscopy	0	< 5	n/a
Inguinal herniorrhaphy	< 5	< 5	n/a
Myringoplasty / Tympanoplasty	0	< 5	n/a
Myringotomy	0	< 5	n/a
Other - General	0	< 5	n/a
Prostatectomy	0	< 5	n/a
Septoplasty	0	< 5	n/a
Tonsillectomy	0	< 5	n/a
Total hip replacement	0	< 5	n/a
Total knee replacement	0	< 5	n/a
Varicose veins stripping and ligation	0	< 5	n/a

Milton and Ulladulla Hospital: Patients ready for elective surgery

as at 30th September 2016

Patients ready for elective surgery, on the waiting list for longer than 12 months

	As at 30 Sep 2016 Same time last y	
All specialties	0	0

- * Suppressed due to small numbers and to protect privacy. Relevant graphs are also suppressed.
- < 5 Less than five patients. For measures by urgency category, counts are included in an adjacent category. Relevant graphs are also suppressed.
- 1. Excluding staged procedures.
- 2. Excluding staged procedures and cystoscopy.
- 3. Including non-urgent cystoscopy.
- 4. Excludes the total number of days the patient was coded as 'not ready for surgery'.
- 5. This is the number of days it took for half of patients who received elective surgery during the period to be admitted and receive their surgery. The other half took equal to or longer than the median to be admitted for surgery.
- 6. This is the number of days it took for 90% of patients who received elective surgery during the period to be admitted and receive their surgery. The final 10% of patients took equal to or longer than the 90th percentile.
- 7. The procedures included in this list are procedures which are high volume; some may be associated with long waiting periods. For a description of these procedures see *Elective Surgery Glossary of Common Procedures, December 2012.*
- 8. Includes staged procedures, non-urgent cystoscopy, and patients currently not available for personal reasons.

For more information: For details of methods, see the *Technical Supplement: Elective surgery measures, July to September 2016.*

Note: All percentages rounded to whole numbers and therefore percentages may not add to 100%.

Source: Waiting List Collection On-Line System, NSW Health (extracted 17 October 2016.).