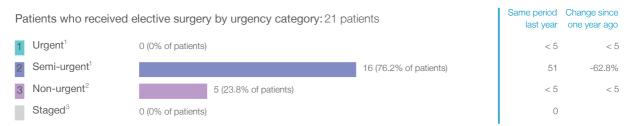
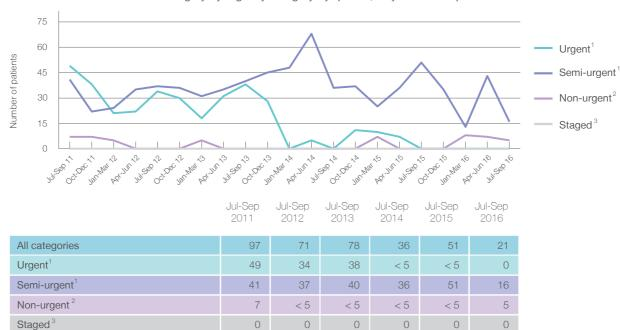
### Narrabri District Hospital: Elective surgery performed

July to September 2016



Patients who received elective surgery by urgency category by quarter, July 2011 to September 2016



## Narrabri District Hospital: Time waited to receive elective surgery

July to September 2016

Percentage of patients who received surgery within the clinically recommended timeframe

Same period last year (this period)

Urgent 1 Recommended: 30 days \* 99.6%

Semi-urgent 1 Recommended: 90 days 100% 100% 99.2%

Non-urgent 2 Recommended: 365 days \* 99.4%

Percentage of patients who received elective surgery by waiting time (days)



| Waiting time (days) for people who r    | eceived surgery by urgency category | Peer group<br>(this period) | (same period<br>last year) | (same period last year) |  |
|---|-------------------------------------|-----------------------------|----------------------------|-------------------------|--|
| 1 Urgent: 1 0 patients                  |                                     |                             |                            |                         |  |
| Median time to receive surgery          | *                                   | 11                          | *                          | 11                      |  |
| 90th percentile time to receive surgery | *                                   | 26                          | *                          | 26                      |  |
| 2 Semi-urgent: 116 patients             |                                     |                             |                            |                         |  |
| Median time to receive surgery          | 27 days                             | 35                          | 40                         | 35                      |  |
| 90th percentile time to receive surgery | *                                   | 76                          | *                          | 76                      |  |
| 3 Non-urgent: 2 5 patients              |                                     |                             |                            |                         |  |
| Median time to receive surgery          | *                                   | 159                         | *                          | 185                     |  |
| 90th percentile time to receive surgery | *                                   | 334                         | *                          | 354                     |  |

# **Narrabri District Hospital:** Time waited to receive elective surgery July to September 2016

| Median <sup>5</sup> waiting time (days) for patier | nts who received elective surgery by specialty of surgeon | Same period last year | Peer group<br>(this period) |
|--|---|-----------------------|-----------------------------|
| Cardiothoracic surgery                             | n/a (0 patients)  | n/a                   | n/a                         |
| Ear, nose and throat surgery                       | n/a (0 patients)  | n/a                   | 112                         |
| General surgery                                    | 27 days (17 patients)                                     | 36                    | 35                          |
| Gynaecology  | n/a (0 patients)  | n/a                   | 31                          |
| Medical  | n/a (0 patients)  | n/a                   | 14                          |
| Neurosurgery                                       | n/a (0 patients)  | n/a                   | n/a                         |
| Ophthalmology                                      | n/a (0 patients)  | n/a                   | 175                         |
| Orthopaedic surgery                                | * (< 5 patients)  | *                     | 76                          |
| Plastic surgery                                    | n/a (0 patients)  | n/a                   | n/a                         |
| Urology  | n/a (0 patients)  | n/a                   | 35                          |
| Vascular surgery                                   | n/a (0 patients)  | n/a                   | 141                         |

| Median <sup>5</sup> waiting time (days) for patie | nts who received elective surgery by common procedures <sup>7</sup> | Same period<br>last year | Peer group (this period) |
|---|---|--------------------------|--------------------------|
| Abdominal hysterectomy                            | n/a (0 patients)  | n/a                      | 50                       |
| Cataract extraction                               | n/a (0 patients)  | n/a                      | 191                      |
| Cholecystectomy                                   | n/a (0 patients)  | *                        | 43                       |
| Coronary artery bypass graft                      | n/a (0 patients)  | n/a                      | n/a                      |
| Cystoscopy  | n/a (0 patients)  | n/a                      | 25                       |
| Haemorrhoidectomy                                 | n/a (0 patients)  | n/a                      | 49                       |
| Hysteroscopy                                      | n/a (0 patients)  | n/a                      | 25                       |
| Inguinal herniorrhaphy                            | * (< 5 patients)  | *                        | 56                       |
| Myringoplasty / Tympanoplasty                     | n/a (0 patients)  | n/a                      | *                        |
| Myringotomy                                       | n/a (0 patients)  | n/a                      | *                        |
| Other - General                                   | n/a (0 patients)  | n/a                      | 24                       |
| Prostatectomy                                     | n/a (0 patients)  | n/a                      | 65                       |
| Septoplasty                                       | n/a (0 patients)  | n/a                      | 255                      |
| Tonsillectomy                                     | n/a (0 patients)  | n/a                      | 159                      |
| Total hip replacement                             | n/a (0 patients)  | n/a                      | n/a                      |
| Total knee replacement                            | n/a (0 patients)  | n/a                      | n/a                      |
| Varicose veins stripping and ligation             | n/a (0 patients)  | n/a                      | 142                      |

# Narrabri District Hospital: Elective surgery waiting list

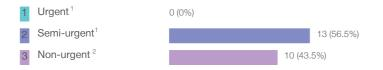
July to September 2016

|  | last year | one year ago |
|--|-----------|--------------|
| Patients ready for surgery on waiting list at start of quarter: 12 patients    | 31        | -61.3%       |
| Patients ready for surgery on waiting list at end of quarter: 23 patients      | 28        | -17.9%       |
| Patients not ready for surgery 8 on waiting list at end of quarter: 7 patients | 6         | 16.7%        |

# Narrabri District Hospital: Patients ready for elective surgery

as at 30th September 2016

Patients ready for surgery on waiting list by urgency category: 23 patients



|     | Change since one year ago |  |
|-----|---------------------------|--|
| 0   |                           |  |
| 28  | -45.8%                    |  |
| < 5 | *                         |  |

Same period Change since

#### Narrabri District Hospital: Patients ready for elective surgery

as at 30th September 2016

Patients ready for elective surgery by specialty of surgeon: 23 patients

|                              | As at 30 Sep 2016 | Same time last year | Change since one year ago |
|------------------------------|-------------------|---------------------|---------------------------|
| All specialties              | 23                | 28                  | -17.9%                    |
| Cardiothoracic surgery       | 0                 | 0                   | n/a                       |
| Ear, nose and throat surgery | 0                 | 0                   | n/a                       |
| General surgery              | 18                | 22                  | -18.2%                    |
| Gynaecology                  | 0                 | 0                   | n/a                       |
| Medical                      | 0                 | 0                   | n/a                       |
| Neurosurgery                 | 0                 | 0                   | n/a                       |
| Ophthalmology                | 0                 | 0                   | n/a                       |
| Orthopaedic surgery          | 5                 | 6                   | -16.7%                    |
| Plastic surgery              | 0                 | 0                   | n/a                       |
| Urology                      | 0                 | 0                   | n/a                       |
| Vascular surgery             | 0                 | 0                   | n/a                       |

Patients ready for elective surgery for common procedures <sup>7</sup>

|                                       | As at 30 Sep 2016 | Same time last year | Change since one year ago |
|---------------------------------------|-------------------|---------------------|---------------------------|
| Abdominal hysterectomy                | 0                 | < 5                 | n/a                       |
| Cataract extraction                   | 0                 | < 5                 | n/a                       |
| Cholecystectomy                       | < 5               | < 5                 | n/a                       |
| Coronary artery bypass graft          | 0                 | < 5                 | n/a                       |
| Cystoscopy                            | 0                 | < 5                 | n/a                       |
| Haemorrhoidectomy                     | 0                 | < 5                 | *                         |
| Hysteroscopy                          | 0                 | < 5                 | n/a                       |
| Inguinal herniorrhaphy                | < 5               | < 5                 | *                         |
| Myringoplasty / Tympanoplasty         | 0                 | < 5                 | n/a                       |
| Myringotomy                           | 0                 | < 5                 | n/a                       |
| Other - General                       | 0                 | < 5                 | n/a                       |
| Prostatectomy                         | 0                 | < 5                 | n/a                       |
| Septoplasty                           | 0                 | < 5                 | n/a                       |
| Tonsillectomy                         | 0                 | < 5                 | n/a                       |
| Total hip replacement                 | 0                 | < 5                 | n/a                       |
| Total knee replacement                | 0                 | < 5                 | n/a                       |
| Varicose veins stripping and ligation | 0                 | < 5                 | n/a                       |

#### Narrabri District Hospital: Patients ready for elective surgery

as at 30th September 2016

Patients ready for elective surgery, on the waiting list for longer than 12 months

|                 | As at 30 Sep 2016 Same time last year |   |
|-----------------|---------------------------------------|---|
|                 |                                       |   |
| All specialties | 0                                     | 0 |

- \* Suppressed due to small numbers and to protect privacy. Relevant graphs are also suppressed.
- < 5 Less than five patients. For measures by urgency category, counts are included in an adjacent category. Relevant graphs are also suppressed.
- 1. Excluding staged procedures.
- 2. Excluding staged procedures and cystoscopy.
- 3. Including non-urgent cystoscopy.
- 4. Excludes the total number of days the patient was coded as 'not ready for surgery'.
- 5. This is the number of days it took for half of patients who received elective surgery during the period to be admitted and receive their surgery. The other half took equal to or longer than the median to be admitted for surgery.
- 6. This is the number of days it took for 90% of patients who received elective surgery during the period to be admitted and receive their surgery. The final 10% of patients took equal to or longer than the 90th percentile.
- 7. The procedures included in this list are procedures which are high volume; some may be associated with long waiting periods. For a description of these procedures see *Elective Surgery Glossary of Common Procedures*, *December 2012*.
- 8. Includes staged procedures, non-urgent cystoscopy, and patients currently not available for personal reasons.

For more information: For details of methods, see the *Technical Supplement: Elective surgery measures, July to September 2016.* 

Note: All percentages rounded to whole numbers and therefore percentages may not add to 100%.

Source: Waiting List Collection On-Line System, NSW Health (extracted 17 October 2016.).