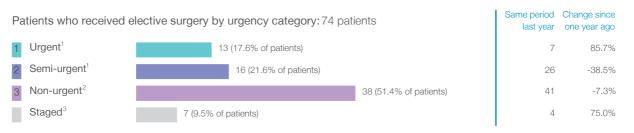
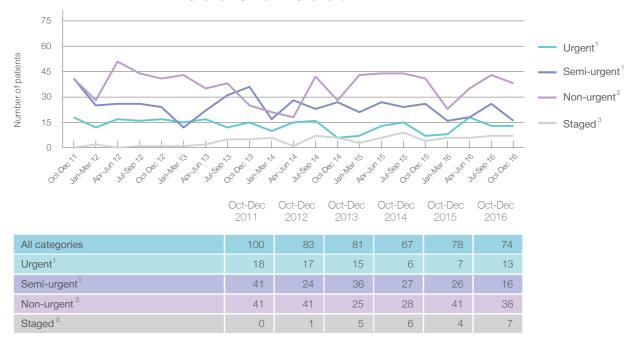
Cooma Health Service: Elective surgery performed

October to December 2016



Patients who received elective surgery by urgency category by quarter, October 2011 to December 2016

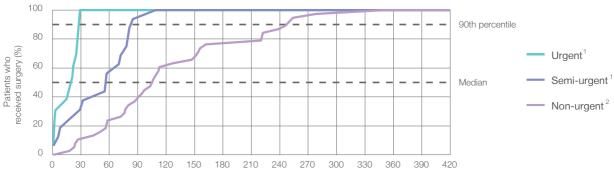


Cooma Health Service: Time waited to receive elective surgery

October to December 2016

Percentage of patients who received surgery within the clinically recommended timeframe					Peer group (this period)
1	Urgent ¹	Recommended: 30 days	100%	*	100%
2	Semi-urgent ¹	Recommended: 90 days	93.8%	92.3%	99.3%
3	Non-urgent ²	Recommended: 365 days	100%	100%	99.5%

Percentage of patients who received elective surgery by waiting time (days)



Days on waiting list ⁴

Waiting time (days) for people who received surgery by urgency category	Peer group (this period)	This hospital (same period last year)	Peer group (same period last year)
1 Urgent: ¹ 13 patients			
Median time to receive surgery	11	*	11
90th percentile time to receive surgery *	25	*	26
2 Semi-urgent: 116 patients			
Median time to receive surgery 57 days	42	65	35
90th percentile time to receive surgery *	77	*	76
3 Non-urgent: ² 38 patients			
Median time to receive surgery 106 days	167	117	202
90th percentile time to receive surgery *	329	*	344

Cooma Health Service: Time waited to receive elective surgery

October to December 2016

Median ⁵ waiting time (days) for patier	ts who received elective surgery by specialty of surgeon	Same period last year	Peer group (this period)
Cardiothoracic surgery	n/a (0 patients)	n/a	n/a
Ear, nose and throat surgery	n/a (0 patients)	n/a	89
General surgery	58 days (16 patients)	71	35
Gynaecology	29 days (23 patients)	85	39
Medical	* (< 5 patients)	*	23
Neurosurgery	n/a (0 patients)	n/a	n/a
Ophthalmology	n/a (0 patients)	n/a	182
Orthopaedic surgery	96 days (32 patients)	84	88
Plastic surgery	n/a (0 patients)	n/a	n/a
Urology	n/a (0 patients)	n/a	32
Vascular surgery	n/a (0 patients)	n/a	185

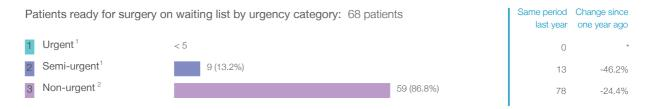
Median ⁵ waiting time (days) for patie	ents who received elective surgery by common procedures ⁷	Same period last year	Peer group (this period)
Abdominal hysterectomy	* (< 5 patients)	*	53
Cataract extraction	n/a (0 patients)	n/a	195
Cholecystectomy	* (< 5 patients)	*	48
Coronary artery bypass graft	n/a (0 patients)	n/a	n/a
Cystoscopy	n/a (0 patients)	n/a	22
Haemorrhoidectomy	* (< 5 patients)	*	48
Hysteroscopy	53 days (10 patients)	*	28
Inguinal herniorrhaphy	* (< 5 patients)	*	61
Myringoplasty / Tympanoplasty	n/a (0 patients)	n/a	*
Myringotomy	n/a (0 patients)	n/a	*
Other - General	n/a (0 patients)	n/a	30
Prostatectomy	n/a (0 patients)	n/a	70
Septoplasty	n/a (0 patients)	n/a	*
Tonsillectomy	n/a (0 patients)	n/a	195
Total hip replacement	n/a (0 patients)	n/a	n/a
Total knee replacement	n/a (0 patients)	n/a	n/a
Varicose veins stripping and ligation	n/a (0 patients)	n/a	185

Cooma Health Service

More information is available on BHI's interactive portal at www.bhi.nsw.gov.au/healthcare_observer

Cooma Health Service: Elective surgery waiting list		
October to December 2016	Same period last year	Change since one year ago
Patients ready for surgery on waiting list at start of quarter: 85 patients	96	-11.5%
Patients ready for surgery on waiting list at end of quarter: 68 patients	91	-25.3%
Patients not ready for surgery ⁸ on waiting list at end of quarter: 32 patients	32	0.0%

Cooma Health Service: Patients ready for elective surgery as at 31st December 2016



Cooma Health Service: Patients ready for elective surgery

as at 31st December 2016

Patients ready for elective surgery by specialty of surgeon: 68 patients

	As at 31 Dec 2016	Same time last year	Change since one year ago
All specialties	68	91	-25.3%
Cardiothoracic surgery	0	0	n/a
Ear, nose and throat surgery	0	0	n/a
General surgery	8	27	-70.4%
Gynaecology	12	8	50.0%
Medical	< 5	0	n/a
Neurosurgery	0	0	n/a
Ophthalmology	0	0	n/a
Orthopaedic surgery	45	56	-19.6%
Plastic surgery	0	0	n/a
Urology	0	0	n/a
Vascular surgery	0	0	n/a

Patients ready for elective surgery for common procedures 7

	As at 31 Dec 2016	Same time last year	Change since one year ago
Abdominal hysterectomy	0	< 5	n/a
Cataract extraction	0	< 5	n/a
Cholecystectomy	< 5	< 5	*
Coronary artery bypass graft	0	< 5	n/a
Cystoscopy	0	< 5	n/a
Haemorrhoidectomy	< 5	< 5	*
Hysteroscopy	< 5	< 5	*
Inguinal hemiorrhaphy	< 5	10	*
Myringoplasty / Tympanoplasty	0	< 5	n/a
Myringotomy	0	< 5	n/a
Other - General	0	< 5	n/a
Prostatectomy	0	< 5	n/a
Septoplasty	0	< 5	n/a
Tonsillectomy	0	< 5	n/a
Total hip replacement	0	< 5	n/a
Total knee replacement	0	< 5	n/a
Varicose veins stripping and ligation	0	< 5	n/a

Cooma Health Service: Patients ready for elective surgery

as at 31st December 2016

Patients ready for elective surgery, on the waiting list for longer than 12 months

	As at 31 Dec 2016	Same time last year
specialties	0	0

Suppressed due to small numbers and to protect privacy. Relevant graphs are also suppressed.

- < 5 Less than five patients. For measures by urgency category, counts are included in an adjacent category. Relevant graphs are also suppressed.
- 1. Excluding staged procedures.
- 2. Excluding staged procedures and cystoscopy.
- 3. Including non-urgent cystoscopy.
- 4. Excludes the total number of days the patient was coded as 'not ready for surgery'.
- 5. This is the number of days it took for half of patients who received elective surgery during the period to be admitted and receive their surgery. The other half took equal to or longer than the median to be admitted for surgery.
- 6. This is the number of days it took for 90% of patients who received elective surgery during the period to be admitted and receive their surgery. The final 10% of patients took equal to or longer than the 90th percentile.
- 7. The procedures included in this list are procedures which are high volume; some may be associated with long waiting periods. For a description of these procedures see *Elective Surgery Glossary of Common Procedures, December 2012.*
- 8. Includes staged procedures, non-urgent cystoscopy, and patients currently not available for personal reasons.
- For more information: For details of methods, see the *Technical Supplement: Elective surgery measures, July to September 2016.*

Note: All percentages rounded to whole numbers and therefore percentages may not add to 100%.

Source: Waiting List Collection On-Line System, NSW Health (extracted 20 January 2017.).