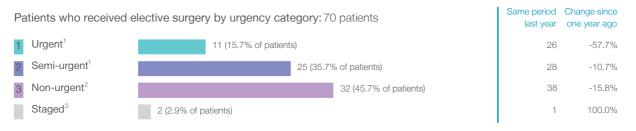
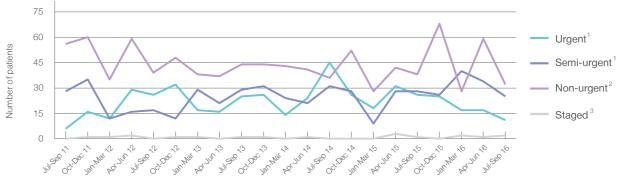
## Moree District Hospital: Elective surgery performed

July to September 2016



Patients who received elective surgery by urgency category by quarter, July 2011 to September 2016



Jul-Sep Jul-Sep Jul-Sep Jul-Sep Jul-Sep Jul-Sep 2011 2012 2013 2014 2015 2016

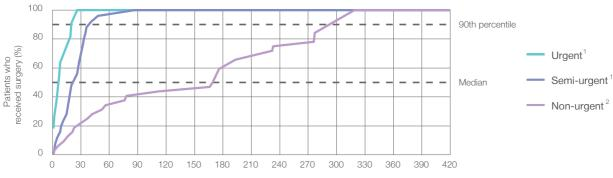
All categories	90	82	99	112	93	70
Urgent <sup>1</sup>	6	26	25	45	26	11
Semi-urgent <sup>1</sup>	28	17	29	31	28	25
Non-urgent <sup>2</sup>	56	39	44	36	38	32
Staged <sup>3</sup>	0	0	1	0	1	2

## Moree District Hospital: Time waited to receive elective surgery

July to September 2016

Percentage of patients who received surgery within the clinically recommended timeframe				Same period last year	Peer group (this period)
1	Urgent <sup>1</sup>	Recommended: 30 days	100%	100%	99.6%
2	Semi-urgent <sup>1</sup>	Recommended: 90 days	100%	100%	99.2%
3	Non-urgent 2	Recommended: 365 days	100%	100%	99.4%

Percentage of patients who received elective surgery by waiting time (days)



Days on waiting list <sup>4</sup>

Waiting time (days) for people who received surgery by urgency category	Peer group (this period)	This hospital (same period last year)	Peer group (same period last year)
1 Urgent: <sup>1</sup> 11 patients			
Median time to receive surgery 7 days	11	6	11
90th percentile time to receive surgery *	26	*	26
2 Semi-urgent: 1 25 patients			
Median time to receive surgery 23 days	35	22	35
90th percentile time to receive surgery *	76	*	76
3 Non-urgent: <sup>2</sup> 32 patients			
Median time to receive surgery 173 days	159	108	185
90th percentile time to receive surgery *	334	*	354

www.bhi.nsw.gov.au

# Moree District Hospital: Time waited to receive elective surgery

July to September 2016

Median <sup>5</sup> waiting time (days) for patients who received elective surgery by specialty of surgeon		Same period last year	Peer group (this period)		
Cardiothoracic surgery	n/a (0 patients)		n/a	n/a	
Ear, nose and throat surgery	* (< 5 patients)		*	112	
General surgery	19 days (43 patients)		12	35	
Gynaecology	n/a (0 patients)		*	31	
Medical	n/a (0 patients)		*	14	
Neurosurgery	n/a (0 patients)		n/a	n/a	
Ophthalmology		232 days (20 patients)	267	175	
Orthopaedic surgery	* (5 patients)		*	76	
Plastic surgery	n/a (0 patients)		n/a	n/a	
Urology	n/a (0 patients)		n/a	35	
Vascular surgery	n/a (0 patients)		n/a	141	

Median <sup>5</sup> waiting time (days) for patien	ts who received electiv	e surgery by common procedures <sup>7</sup>	Same period last year	Peer group (this period)
Abdominal hysterectomy	n/a (0 patients)		n/a	50
Cataract extraction		232 days (20 patients)	267	191
Cholecystectomy	* (< 5 patients)		*	43
Coronary artery bypass graft	n/a (0 patients)		n/a	n/a
Cystoscopy	n/a (0 patients)		n/a	25
Haemorrhoidectomy	n/a (0 patients)		*	49
Hysteroscopy	n/a (0 patients)		n/a	25
Inguinal herniorrhaphy	* (< 5 patients)		*	56
Myringoplasty / Tympanoplasty	n/a (0 patients)		n/a	*
Myringotomy	n/a (0 patients)		n/a	*
Other - General	n/a (0 patients)		*	24
Prostatectomy	n/a (0 patients)		n/a	65
Septoplasty	n/a (0 patients)		n/a	255
Tonsillectomy	* (< 5 patients)		*	159
Total hip replacement	n/a (0 patients)		n/a	n/a
Total knee replacement	n/a (0 patients)		n/a	n/a
Varicose veins stripping and ligation	* (< 5 patients)		n/a	142

www.bhi.nsw.gov.au

Moree District Hospital: Elective surgery waiting list		
July to September 2016		Change since one year ago
Patients ready for surgery on waiting list at start of quarter: 133 patients	129	3.1%
Patients ready for surgery on waiting list at end of quarter: 144 patients	152	-5.3%
Patients not ready for surgery <sup>8</sup> on waiting list at end of quarter: 11 patients	9	22.2%

# **Moree District Hospital:** Patients ready for elective surgery as at 30th September 2016



## Moree District Hospital: Patients ready for elective surgery

as at 30th September 2016

Patients ready for elective surgery by specialty of surgeon: 144 patients

	As at 30 Sep 2016	Same time last year	Change since one year ago
All specialties	144	152	-5.3%
Cardiothoracic surgery	0	0	n/a
Ear, nose and throat surgery	< 5	< 5	*
General surgery	19	13	46.2%
Gynaecology	0	0	n/a
Medical	0	0	n/a
Neurosurgery	0	0	n/a
Ophthalmology	122	127	-3.9%
Orthopaedic surgery	< 5	8	*
Plastic surgery	0	0	n/a
Urology	0	0	n/a
Vascular surgery	0	0	n/a

Patients ready for elective surgery for common procedures 7

	As at 30 Sep 2016	Same time last year	Change since one year ago
Abdominal hysterectomy	0	< 5	n/a
Cataract extraction	114	111	2.7%
Cholecystectomy	< 5	< 5	*
Coronary artery bypass graft	0	< 5	n/a
Cystoscopy	0	< 5	n/a
Haemorrhoidectomy	0	< 5	n/a
Hysteroscopy	0	< 5	n/a
Inguinal herniorrhaphy	< 5	< 5	*
Myringoplasty / Tympanoplasty	0	< 5	n/a
Myringotomy	0	< 5	n/a
Other - General	0	< 5	*
Prostatectomy	0	< 5	n/a
Septoplasty	0	< 5	*
Tonsillectomy	< 5	< 5	*
Total hip replacement	0	< 5	n/a
Total knee replacement	0	< 5	n/a
Varicose veins stripping and ligation	0	< 5	n/a

#### Moree District Hospital: Patients ready for elective surgery

as at 30th September 2016

Patients ready for elective surgery, on the waiting list for longer than 12 months

	As at 30 Sep 2016	Same time last year	
All specialties	0	0	

Suppressed due to small numbers and to protect privacy. Relevant graphs are also suppressed.

- < 5 Less than five patients. For measures by urgency category, counts are included in an adjacent category. Relevant graphs are also suppressed.
- 1. Excluding staged procedures.
- 2. Excluding staged procedures and cystoscopy.
- 3. Including non-urgent cystoscopy.
- 4. Excludes the total number of days the patient was coded as 'not ready for surgery'.
- 5. This is the number of days it took for half of patients who received elective surgery during the period to be admitted and receive their surgery. The other half took equal to or longer than the median to be admitted for surgery.
- 6. This is the number of days it took for 90% of patients who received elective surgery during the period to be admitted and receive their surgery. The final 10% of patients took equal to or longer than the 90th percentile.
- 7. The procedures included in this list are procedures which are high volume; some may be associated with long waiting periods. For a description of these procedures see *Elective Surgery Glossary of Common Procedures, December 2012.*
- 8. Includes staged procedures, non-urgent cystoscopy, and patients currently not available for personal reasons.
- For more information: For details of methods, see the *Technical Supplement: Elective surgery measures,* July to September 2016.

Note: All percentages rounded to whole numbers and therefore percentages may not add to 100%.

Source: Waiting List Collection On-Line System, NSW Health (extracted 17 October 2016.).