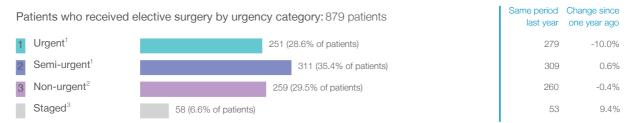
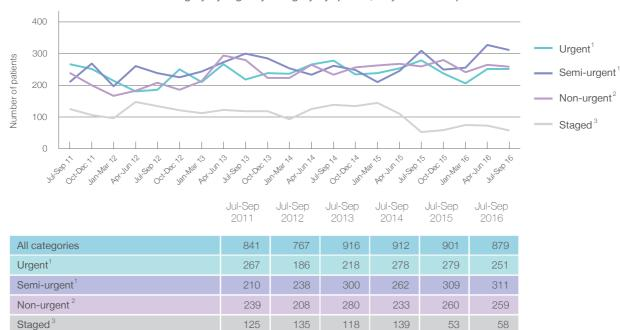
The Tweed Hospital: Elective surgery performed

July to September 2016



Patients who received elective surgery by urgency category by quarter, July 2011 to September 2016

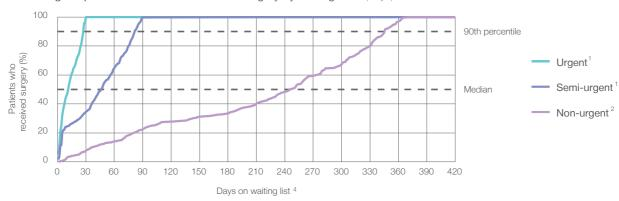


The Tweed Hospital: Time waited to receive elective surgery

July to September 2016

Peer group (this period) Same period Percentage of patients who received surgery within the clinically recommended timeframe last year Urgent 1 100% 100% 99.9% Semi-urgent¹ 98.9% 93.9% Non-urgent 2 99.6% 83.1% 96.6%

Percentage of patients who received elective surgery by waiting time (days)



Waiting time (days) for people who received surgery by urg	ency category	Peer group (this period)	This hospital (same period last year)	Peer group (same period last year)
1 Urgent: 1 251 patients				
Median time to receive surgery		12	14	13
90th percentile time to receive surgery 28 days		26	27	27
2 Semi-urgent:1311 patients				
Median time to receive surgery 47 days		48	38	50
90th percentile time to receive surgery 82 days		82	86	84
3 Non-urgent: 2 259 patients				
Median time to receive surgery	246 days	272	240	275
90th percentile time to receive surgery	346 days	356	391	361

The Tweed Hospital: Time waited to receive elective surgery

July to September 2016

Median ⁵ waiting time (days) for patients who received elective surgery by specialty of surgeon		Same period last year	Peer group (this period)
Cardiothoracic surgery	n/a (0 patients)	n/a	*
Ear, nose and throat surgery	193 days (128 patients)	136	263
General surgery	30 days (223 patients)	22	49
Gynaecology	57 days (103 patients)	47	49
Medical	* (9 patients)	n/a	21
Neurosurgery	n/a (0 patients)	n/a	n/a
Ophthalmology	n/a (0 patients)	n/a	295
Orthopaedic surgery	74 days (204 patients)	70	224
Plastic surgery	n/a (0 patients)	n/a	69
Urology	23 days (203 patients)	18	46
Vascular surgery	* (9 patients)	*	20

Median ⁵ waiting time (days) for patients who received elective surgery by common procedures ⁷		Same period last year	Peer group (this period)
Abdominal hysterectomy	83 days (22 patients)	144	76
Cataract extraction	n/a (0 patients)	n/a	299
Cholecystectomy	58 days (19 patients)	25	60
Coronary artery bypass graft	n/a (0 patients)	n/a	n/a
Cystoscopy	24 days (82 patients)	17	39
Haemorrhoidectomy	* (< 5 patients)	*	54
Hysteroscopy	45 days (41 patients)	27	34
Inguinal herniorrhaphy	70 days (28 patients)	32	93
Myringoplasty / Tympanoplasty	* (< 5 patients)	*	308
Myringotomy	n/a (0 patients)	n/a	36
Other - General	17 days (32 patients)	21	34
Prostatectomy	20 days (36 patients)	14	62
Septoplasty	279 days (15 patients)	*	318
Tonsillectomy	298 days (30 patients)	141	286
Total hip replacement	59 days (28 patients)	61	276
Total knee replacement	81 days (51 patients)	102	304
Varicose veins stripping and ligation	n/a (0 patients)	n/a	175

The Tweed Hospital: Elective surgery waiting list

July to September 2016

	last year	one year ago
Patients ready for surgery on waiting list at start of quarter: 898 patients	1,061	-15.4%
Patients ready for surgery on waiting list at end of quarter: 906 patients	951	-4.7%
Patients not ready for surgery 8 on waiting list at end of quarter: 389 patients	346	12.4%

The Tweed Hospital: Patients ready for elective surgery

as at 30th September 2016

Patients ready for surgery on waiting list by urgency category: 906 patients

1	Urgent 1	37 (4.1%)	
2	Semi-urgent ¹	191 (21.1%)	
3	Non-urgent ²		678 (74.8%)

Change since one year ago	
8.8%	34
24.0%	154
-11.1%	763

Same period Change since

The Tweed Hospital: Patients ready for elective surgery

as at 30th September 2016

Patients ready for elective surgery by specialty of surgeon: 906 patients

	As at 30 Sep 2016	Same time last year	Change since one year ago
All specialties	906	951	-4.7%
Cardiothoracic surgery	0	0	n/a
Ear, nose and throat surgery	226	238	-5.0%
General surgery	185	184	0.5%
Gynaecology	169	162	4.3%
Medical	5	5	0.0%
Neurosurgery	0	0	n/a
Ophthalmology	< 5	0	n/a
Orthopaedic surgery	257	305	-15.7%
Plastic surgery	0	0	n/a
Urology	62	57	8.8%
Vascular surgery	0	0	n/a

Patients ready for elective surgery for common procedures ⁷

	As at 30 Sep 2016	Same time last year	Change since one year ago
Abdominal hysterectomy	43	52	-17.3%
Cataract extraction	0	< 5	n/a
Cholecystectomy	18	20	-10.0%
Coronary artery bypass graft	0	< 5	n/a
Cystoscopy	18	18	0.0%
Haemorrhoidectomy	8	12	-33.3%
Hysteroscopy	54	41	31.7%
Inguinal herniorrhaphy	47	37	27.0%
Myringoplasty / Tympanoplasty	10	11	-9.1%
Myringotomy	0	< 5	n/a
Other - General	10	22	-54.5%
Prostatectomy	12	11	9.1%
Septoplasty	29	43	-32.6%
Tonsillectomy	53	69	-23.2%
Total hip replacement	50	45	11.1%
Total knee replacement	78	89	-12.4%
Varicose veins stripping and ligation	0	< 5	n/a

The Tweed Hospital: Patients ready for elective surgery

as at 30th September 2016

Patients ready for elective surgery, on the waiting list for longer than 12 months

	As at 30 Sep 2016 Same time last year	
All specialties	0	58

- * Suppressed due to small numbers and to protect privacy. Relevant graphs are also suppressed.
- < 5 Less than five patients. For measures by urgency category, counts are included in an adjacent category. Relevant graphs are also suppressed.
- 1. Excluding staged procedures.
- 2. Excluding staged procedures and cystoscopy.
- 3. Including non-urgent cystoscopy.
- 4. Excludes the total number of days the patient was coded as 'not ready for surgery'.
- 5. This is the number of days it took for half of patients who received elective surgery during the period to be admitted and receive their surgery. The other half took equal to or longer than the median to be admitted for surgery.
- 6. This is the number of days it took for 90% of patients who received elective surgery during the period to be admitted and receive their surgery. The final 10% of patients took equal to or longer than the 90th percentile.
- 7. The procedures included in this list are procedures which are high volume; some may be associated with long waiting periods. For a description of these procedures see *Elective Surgery Glossary of Common Procedures*, *December 2012*.
- 8. Includes staged procedures, non-urgent cystoscopy, and patients currently not available for personal reasons.

For more information: For details of methods, see the *Technical Supplement: Elective surgery measures,* July to September 2016.

Note: All percentages rounded to whole numbers and therefore percentages may not add to 100%.

Source: Waiting List Collection On-Line System, NSW Health (extracted 17 October 2016.).