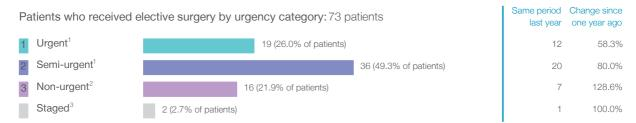
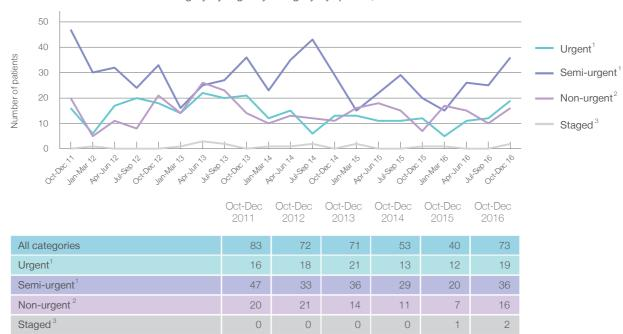
Deniliquin Health Service: Elective surgery performed

October to December 2016



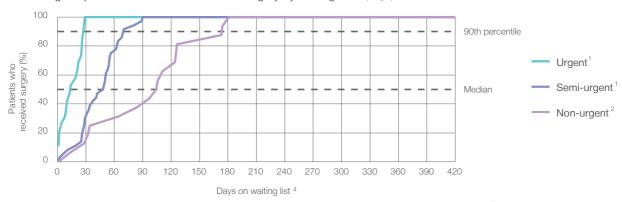
Patients who received elective surgery by urgency category by quarter, October 2011 to December 2016



Deniliquin Health Service: Time waited to receive elective surgery

October to December 2016

Percentage of patients who received elective surgery by waiting time (days)



Waiting time (days) for people who received surgery by urgency category	ory Peer group (this period)	(same period last year)	(same period last year)	
1 Urgent: 1 19 patients				
Median time to receive surgery	11	20	11	
90th percentile time to receive surgery *	25	*	26	
2 Semi-urgent: 136 patients				
Median time to receive surgery 49 days	42	53	35	
90th percentile time to receive surgery *	77	*	76	
3 Non-urgent: 2 16 patients				
Median time to receive surgery 105 days	167	*	202	
90th percentile time to receive surgery *	329	*	344	

Deniliquin Health Service: Time waited to receive elective surgery

October to December 2016

Median ⁵ waiting time (days) for patient	s who received elective surgery by specialty of surgeon	Same period last year	Peer group (this period)
Cardiothoracic surgery	n/a (0 patients)	n/a	n/a
Ear, nose and throat surgery	n/a (0 patients)	n/a	89
General surgery	33 days (57 patients)	40	35
Gynaecology	n/a (0 patients)	n/a	39
Medical	* (< 5 patients)	*	23
Neurosurgery	n/a (0 patients)	n/a	n/a
Ophthalmology	97 days (12 patients)	*	182
Orthopaedic surgery	n/a (0 patients)	n/a	88
Plastic surgery	n/a (0 patients)	n/a	n/a
Urology	n/a (0 patients)	n/a	32
Vascular surgery	n/a (0 patients)	n/a	185

Median ⁵ waiting time (days) for patie	nts who received elective surgery by common procedures ⁷	Same period last year	Peer group (this period)
Abdominal hysterectomy	n/a (0 patients)	n/a	53
Cataract extraction	* (9 patients)	*	195
Cholecystectomy	n/a (0 patients)	n/a	48
Coronary artery bypass graft	n/a (0 patients)	n/a	n/a
Cystoscopy	n/a (0 patients)	n/a	22
Haemorrhoidectomy	n/a (0 patients)	n/a	48
Hysteroscopy	n/a (0 patients)	n/a	28
Inguinal herniorrhaphy	* (< 5 patients)	n/a	61
Myringoplasty / Tympanoplasty	n/a (0 patients)	n/a	*
Myringotomy	n/a (0 patients)	n/a	*
Other - General	n/a (0 patients)	n/a	30
Prostatectomy	n/a (0 patients)	n/a	70
Septoplasty	n/a (0 patients)	n/a	*
Tonsillectomy	n/a (0 patients)	n/a	195
Total hip replacement	n/a (0 patients)	n/a	n/a
Total knee replacement	n/a (0 patients)	n/a	n/a
Varicose veins stripping and ligation	n/a (0 patients)	n/a	185

More information is available on BHI's interactive portal at www.bhi.nsw.gov.au/healthcare_observer

Deniliquin Health Service: Elective surgery waiting list

October to December 2016

	last year	one year ago
Patients ready for surgery on waiting list at start of quarter: 46 patients	31	48.4%
Patients ready for surgery on waiting list at end of quarter: 36 patients		28.6%
Patients not ready for surgery ⁸ on waiting list at end of quarter: 3 patients	4	-25.0%

Deniliquin Health Service: Patients ready for elective surgery

as at 31st December 2016

Patients ready for surgery on waiting list by urgency category: 36 patients

1 Urgent ¹	0 (0%)	
2 Semi-urgent ¹		15 (41.7%)
3 Non-urgent ²		21 (58.3%)

	Change since one year ago	
0		
8	87.5%	
20	5.0%	

Same period Change since

Deniliquin Health Service: Patients ready for elective surgery

as at 31st December 2016

Patients ready for elective surgery by specialty of surgeon: 36 patients

	As at 31 Dec 2016	Same time last year	Change since one year ago
All specialties	36	28	28.6%
Cardiothoracic surgery	0	0	n/a
Ear, nose and throat surgery	0	0	n/a
General surgery	22	16	37.5%
Gynaecology	0	0	n/a
Medical	0	0	n/a
Neurosurgery	0	0	n/a
Ophthalmology	14	12	16.7%
Orthopaedic surgery	0	0	n/a
Plastic surgery	0	0	n/a
Urology	0	0	n/a
Vascular surgery	0	0	n/a

Patients ready for elective surgery for common procedures ⁷

	As at 31 Dec 2016	Same time last year	Change since one year ago
Abdominal hysterectomy	0	< 5	n/a
Cataract extraction	12	6	100.0%
Cholecystectomy	0	< 5	n/a
Coronary artery bypass graft	0	< 5	n/a
Cystoscopy	0	< 5	n/a
Haemorrhoidectomy	0	< 5	n/a
Hysteroscopy	0	< 5	n/a
Inguinal herniorrhaphy	< 5	< 5	n/a
Myringoplasty / Tympanoplasty	0	< 5	n/a
Myringotomy	0	< 5	n/a
Other - General	0	< 5	n/a
Prostatectomy	0	< 5	n/a
Septoplasty	0	< 5	n/a
Tonsillectomy	0	< 5	n/a
Total hip replacement	0	< 5	n/a
Total knee replacement	0	< 5	n/a
Varicose veins stripping and ligation	0	< 5	*

Deniliquin Health Service: Patients ready for elective surgery

as at 31st December 2016

Patients ready for elective surgery, on the waiting list for longer than 12 months

	As at 31 Dec 2016 Same time last year	
All specialties	0	0

- * Suppressed due to small numbers and to protect privacy. Relevant graphs are also suppressed.
- < 5 Less than five patients. For measures by urgency category, counts are included in an adjacent category. Relevant graphs are also suppressed.
- 1. Excluding staged procedures.
- 2. Excluding staged procedures and cystoscopy.
- 3. Including non-urgent cystoscopy.
- 4. Excludes the total number of days the patient was coded as 'not ready for surgery'.
- 5. This is the number of days it took for half of patients who received elective surgery during the period to be admitted and receive their surgery. The other half took equal to or longer than the median to be admitted for surgery.
- 6. This is the number of days it took for 90% of patients who received elective surgery during the period to be admitted and receive their surgery. The final 10% of patients took equal to or longer than the 90th percentile.
- 7. The procedures included in this list are procedures which are high volume; some may be associated with long waiting periods. For a description of these procedures see *Elective Surgery Glossary of Common Procedures, December 2012.*
- 8. Includes staged procedures, non-urgent cystoscopy, and patients currently not available for personal reasons.

For more information: For details of methods, see the *Technical Supplement: Elective surgery measures, July to September 2016.*

Note: All percentages rounded to whole numbers and therefore percentages may not add to 100%.

Source: Waiting List Collection On-Line System, NSW Health (extracted 20 January 2017.).