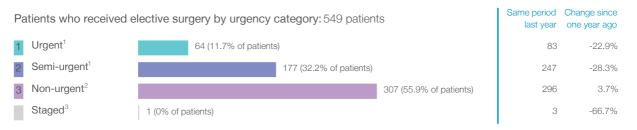
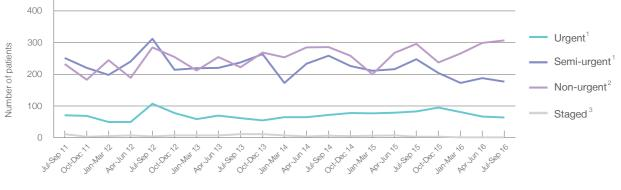
Mount Druitt Hospital: Elective surgery performed

July to September 2016



Patients who received elective surgery by urgency category by quarter, July 2011 to September 2016



Jul-Sep Jul-Sep Jul-Sep Jul-Sep Jul-Sep Jul-Sep 2011 2012 2013 2014 2015 2016

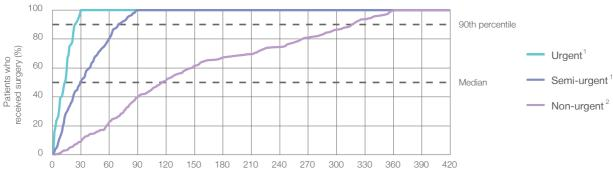
All categories	566	708	533	623	629	549
Urgent ¹	71	107	62	72	83	64
Semi-urgent ¹	251	312	237	259	247	177
Non-urgent ²	232	285	222	286	296	307
Staged ³	12	4	12	6	3	1

Mount Druitt Hospital: Time waited to receive elective surgery

July to September 2016

Percentage of patients who received surgery within the clinically recommended timeframe			Same period last year	Peer group (this period)	
1	Urgent ¹	Recommended: 30 days	100%	100%	99.7%
2	Semi-urgent ¹	Recommended: 90 days	100%	100%	99.4%
3	Non-urgent ²	Recommended: 365 days	100%	100%	98.2%

Percentage of patients who received elective surgery by waiting time (days)





Waiting time (days) for people who received surgery by urgency category	Peer group (this period)	This hospital (same period last year)	Peer group (same period last year)
1 Urgent: ¹ 64 patients			
Median time to receive surgery	15	13	14
90th percentile time to receive surgery *	27	*	26
2 Semi-urgent: 1177 patients			
Median time to receive surgery 30 days	47	28	49
90th percentile time to receive surgery 70 days	80	69	80
3 Non-urgent: ² 307 patients			
Median time to receive surgery 116 days	247	163	264
90th percentile time to receive surgery 317 days	349	337	342

Mount Druitt Hospital: Time waited to receive elective surgery

July to September 2016

Median ⁵ waiting time (days) for patier	nts who received elective surgery by specialty of surgeon	Same period last year	Peer group (this period)
Cardiothoracic surgery	n/a (0 patients)	n/a	n/a
Ear, nose and throat surgery	n/a (0 patients)	n/a	141
General surgery	38 days (345 patients)	31	43
Gynaecology	n/a (0 patients)	n/a	44
Medical	n/a (0 patients)	n/a	11
Neurosurgery	n/a (0 patients)	n/a	n/a
Ophthalmology	* (< 5 patients)	*	270
Orthopaedic surgery	129 days (179 patients)	197	147
Plastic surgery	* (< 5 patients)	48	51
Urology	n/a (0 patients)	n/a	28
Vascular surgery	73 days (18 patients)	n/a	78

Median ⁵ waiting time (days) for patie	nts who received elective surgery by common procedures ⁷	Same period last year	Peer group (this period)
Abdominal hysterectomy	n/a (0 patients)	n/a	77
Cataract extraction	n/a (0 patients)	n/a	271
Cholecystectomy	41 days (49 patients)	35	52
Coronary artery bypass graft	n/a (0 patients)	n/a	n/a
Cystoscopy	n/a (0 patients)	n/a	30
Haemorrhoidectomy	42 days (44 patients)	29	65
Hysteroscopy	n/a (0 patients)	n/a	32
Inguinal herniorrhaphy	64 days (33 patients)	42	71
Myringoplasty / Tympanoplasty	n/a (0 patients)	n/a	211
Myringotomy	n/a (0 patients)	n/a	*
Other - General	31 days (39 patients)	23	27
Prostatectomy	n/a (0 patients)	n/a	44
Septoplasty	n/a (0 patients)	n/a	294
Tonsillectomy	n/a (0 patients)	n/a	212
Total hip replacement	147 days (16 patients)	183	206
Total knee replacement	217 days (51 patients)	211	252
Varicose veins stripping and ligation	73 days (18 patients)	*	84

Mount Druitt Hospital: Elective surgery waiting list July to September 2016		Change since one year ago
Patients ready for surgery on waiting list at start of quarter: 717 patients	781	-8.2%
Patients ready for surgery on waiting list at end of quarter: 746 patients	734	1.6%
Patients not ready for surgery ⁸ on waiting list at end of quarter: 170 patients	131	29.8%

Mount Druitt Hospital: Patients ready for elective surgery as at 30th September 2016

r atomo ready for surgery on watting lot by argeney surgery. The patients	eriod year	Change since one year ago
1 Urgent ¹ 7 (0.9%)	17	-58.8%
2 Semi-urgent ¹ 97 (13.0%)	117	-17.1%
3 Non-urgent ² 642 (86.1%)	600	7.0%

Mount Druitt Hospital: Patients ready for elective surgery

as at 30th September 2016

Patients ready for elective surgery by specialty of surgeon: 746 patients

	As at 30 Sep 2016	Same time last year	Change since one year ago
All specialties	746	734	1.6%
Cardiothoracic surgery	0	0	n/a
Ear, nose and throat surgery	0	0	n/a
General surgery	369	326	13.2%
Gynaecology	0	0	n/a
Medical	0	0	n/a
Neurosurgery	0	0	n/a
Ophthalmology	< 5	< 5	*
Orthopaedic surgery	344	390	-11.8%
Plastic surgery	18	16	12.5%
Urology	0	0	n/a
Vascular surgery	11	0	n/a

Patients ready for elective surgery for common procedures 7

	As at 30 Sep 2016	Same time last year	Change since one year ago
Abdominal hysterectomy	0	< 5	n/a
Cataract extraction	0	< 5	n/a
Cholecystectomy	49	42	16.7%
Coronary artery bypass graft	0	< 5	n/a
Cystoscopy	0	< 5	n/a
Haemorrhoidectomy	42	48	-12.5%
Hysteroscopy	0	< 5	n/a
Inguinal herniorrhaphy	54	45	20.0%
Myringoplasty / Tympanoplasty	0	< 5	n/a
Myringotomy	0	< 5	n/a
Other - General	43	36	19.4%
Prostatectomy	0	< 5	n/a
Septoplasty	0	< 5	n/a
Tonsillectomy	0	< 5	n/a
Total hip replacement	46	55	-16.4%
Total knee replacement	125	144	-13.2%
Varicose veins stripping and ligation	12	< 5	*

Mount Druitt Hospital: Patients ready for elective surgery

as at 30th September 2016

Patients ready for elective surgery, on the waiting list for longer than 12 months

	As at 30 Sep 2016 Same time last ye	
All specialties	0	0

Suppressed due to small numbers and to protect privacy. Relevant graphs are also suppressed.

- < 5 Less than five patients. For measures by urgency category, counts are included in an adjacent category. Relevant graphs are also suppressed.
- 1. Excluding staged procedures.
- 2. Excluding staged procedures and cystoscopy.
- 3. Including non-urgent cystoscopy.
- 4. Excludes the total number of days the patient was coded as 'not ready for surgery'.
- 5. This is the number of days it took for half of patients who received elective surgery during the period to be admitted and receive their surgery. The other half took equal to or longer than the median to be admitted for surgery.
- 6. This is the number of days it took for 90% of patients who received elective surgery during the period to be admitted and receive their surgery. The final 10% of patients took equal to or longer than the 90th percentile.
- 7. The procedures included in this list are procedures which are high volume; some may be associated with long waiting periods. For a description of these procedures see *Elective Surgery Glossary of Common Procedures, December 2012.*
- 8. Includes staged procedures, non-urgent cystoscopy, and patients currently not available for personal reasons.
- For more information: For details of methods, see the *Technical Supplement: Elective surgery measures,* July to September 2016.

Note: All percentages rounded to whole numbers and therefore percentages may not add to 100%.

Source: Waiting List Collection On-Line System, NSW Health (extracted 17 October 2016.).