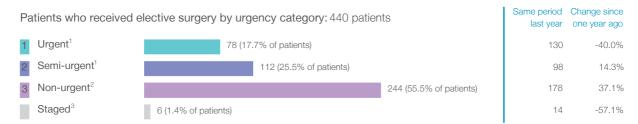
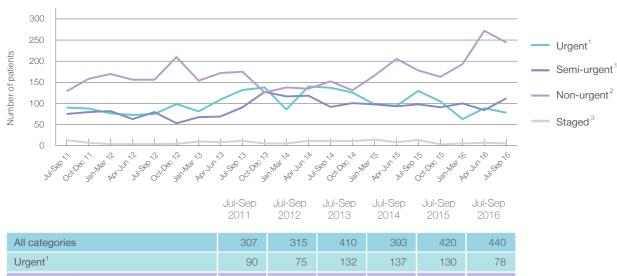
South East Regional Hospital: Elective surgery performed

July to September 2016

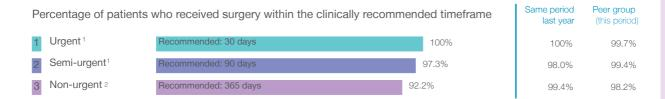


Patients who received elective surgery by urgency category by quarter, July 2011 to September 2016



All categories	307	315	410	393	420	440
Urgent ¹	90	75	132	137	130	78
Semi-urgent ¹	75	80	91	92	98	112
Non-urgent ²	129	156	175	152	178	244
Staged ³	13	4	12	12	14	6

South East Regional Hospital: Time waited to receive elective surgery July to September 2016



Percentage of patients who received elective surgery by waiting time (days)



Waiting time (days) for people who rece	eived surgery by urgency categ	gory Peer group (this period)	This hospital (same period last year)	Peer group (same period last year)
1 Urgent: 1 78 patients				
Median time to receive surgery	18 days	15	18	14
90th percentile time to receive surgery	*	27	26	26
2 Semi-urgent: 1112 patients				
Median time to receive surgery	62 days	47	65	49
90th percentile time to receive surgery	83 days	80	*	80
3 Non-urgent: 2 244 patients				
Median time to receive surgery	247 days	247	281	264
90th percentile time to receive surgery		360 days 349	357	342

South East Regional Hospital: Time waited to receive elective surgery

July to September 2016

Median ⁵ waiting time (days) for patien	ts who received el	ective surgery by specialty of surgeon	Same period last year	Peer group (this period)
Cardiothoracic surgery	n/a (0 patients)		n/a	n/a
Ear, nose and throat surgery	n/a (0 patients)		n/a	141
General surgery	65 days (141	patients)	33	43
Gynaecology	46 days (43 pa	tients)	23	44
Medical	* (7 patients)		*	11
Neurosurgery	n/a (0 patients)		n/a	n/a
Ophthalmology		184 days (35 patients)	n/a	270
Orthopaedic surgery		214 days (172 patients)	212	147
Plastic surgery	n/a (0 patients)		n/a	51
Urology	80 days (42	2 patients)	62	28
Vascular surgery	n/a (0 patients)		n/a	78

Median ⁵ waiting time (days) for patie	nts who received el	ective surgery by common procedures ⁷	Same period last year	Peer group (this period)
Abdominal hysterectomy	* (< 5 patients)		n/a	77
Cataract extraction		184 days (35 patients)	n/a	271
Cholecystectomy	* (9 patients)		69	52
Coronary artery bypass graft	n/a (0 patients)		n/a	n/a
Cystoscopy	72 days (18	3 patients)	14	30
Haemorrhoidectomy	* (< 5 patients)		n/a	65
Hysteroscopy	44 days (17 pa	itients)	40	32
Inguinal herniorrhaphy	* (9 patients)		311	71
Myringoplasty / Tympanoplasty	n/a (0 patients)		n/a	211
Myringotomy	n/a (0 patients)		n/a	*
Other - General	* (7 patients)		*	27
Prostatectomy	* (9 patients)		*	44
Septoplasty	n/a (0 patients)		n/a	294
Tonsillectomy	1	55 days (10 patients)	*	212
Total hip replacement		234 days (32 patients)	230	206
Total knee replacement		251 days (45 patients)	233	252
Varicose veins stripping and ligation	n/a (0 patients)		n/a	84

50.0%

-5.6%

16.0%

89 601

Same period Change since

South East Regional Hospital: Elective surgery waiting list July to September 2016

	last year	one year ago
Patients ready for surgery on waiting list at start of quarter: 839 patients	743	12.9%
Patients ready for surgery on waiting list at end of quarter: 802 patients	704	13.9%
Patients not ready for surgery 8 on waiting list at end of quarter: 202 patients	208	-2.9%

South East Regional Hospital: Patients ready for elective surgery

as at 30th September 2016

Patients ready for surgery on waiting list by urgency category: 802 patients Same period Change since last year one year ago Urgent 1 21 (2.6%) 14

Semi-urgent		84 (10.5%)		
3 Non-urgent ²			697 ((86.9%)

South East Regional Hospital: Patients ready for elective surgery

as at 30th September 2016

Patients ready for elective surgery by specialty of surgeon: 802 patients

	As at 30 Sep 2016	Same time last year	Change since one year ago
All specialties	802	704	13.9%
Cardiothoracic surgery	0	0	n/a
Ear, nose and throat surgery	0	0	n/a
General surgery	171	221	-22.6%
Gynaecology	35	40	-12.5%
Medical	< 5	0	n/a
Neurosurgery	0	0	n/a
Ophthalmology	68	< 5	*
Orthopaedic surgery	480	408	17.6%
Plastic surgery	0	0	n/a
Urology	47	33	42.4%
Vascular surgery	0	0	n/a

Patients ready for elective surgery for common procedures 7

	As at 30 Sep 2016	Same time last year	Change since one year ago
Abdominal hysterectomy	< 5	< 5	*
Cataract extraction	67	< 5	*
Cholecystectomy	15	23	-34.8%
Coronary artery bypass graft	0	< 5	n/a
Cystoscopy	6	7	-14.3%
Haemorrhoidectomy	0	< 5	*
Hysteroscopy	10	7	42.9%
Inguinal herniorrhaphy	20	20	0.0%
Myringoplasty / Tympanoplasty	0	< 5	n/a
Myringotomy	0	< 5	n/a
Other - General	11	5	120.0%
Prostatectomy	20	15	33.3%
Septoplasty	0	< 5	n/a
Tonsillectomy	< 5	19	*
Total hip replacement	75	64	17.2%
Total knee replacement	189	120	57.5%
Varicose veins stripping and ligation	< 5	< 5	*

South East Regional Hospital: Patients ready for elective surgery

as at 30th September 2016

Patients ready for elective surgery, on the waiting list for longer than 12 months

	As at 30 Sep 2016	Same time last year
All specialties	11	0

- * Suppressed due to small numbers and to protect privacy. Relevant graphs are also suppressed.
- < 5 Less than five patients. For measures by urgency category, counts are included in an adjacent category. Relevant graphs are also suppressed.
- 1. Excluding staged procedures.
- 2. Excluding staged procedures and cystoscopy.
- 3. Including non-urgent cystoscopy.
- 4. Excludes the total number of days the patient was coded as 'not ready for surgery'.
- 5. This is the number of days it took for half of patients who received elective surgery during the period to be admitted and receive their surgery. The other half took equal to or longer than the median to be admitted for surgery.
- 6. This is the number of days it took for 90% of patients who received elective surgery during the period to be admitted and receive their surgery. The final 10% of patients took equal to or longer than the 90th percentile.
- 7. The procedures included in this list are procedures which are high volume; some may be associated with long waiting periods. For a description of these procedures see *Elective Surgery Glossary of Common Procedures, December 2012.*
- 8. Includes staged procedures, non-urgent cystoscopy, and patients currently not available for personal reasons.

For more information: For details of methods, see the *Technical Supplement: Elective surgery measures, July to September 2016.*

Note: All percentages rounded to whole numbers and therefore percentages may not add to 100%.

Source: Waiting List Collection On-Line System, NSW Health (extracted 17 October 2016.).