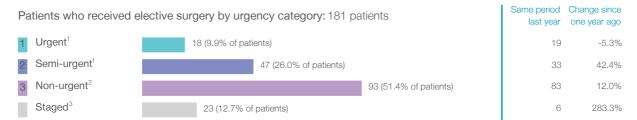
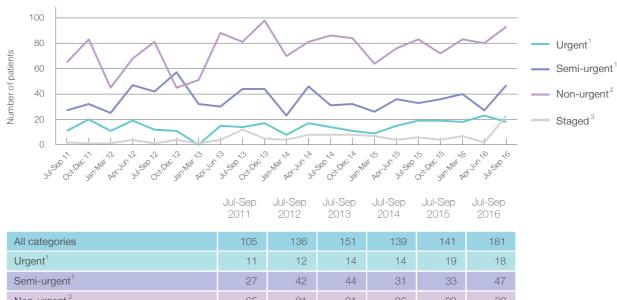
Mudgee District Hospital: Elective surgery performed

July to September 2016



Patients who received elective surgery by urgency category by quarter, July 2011 to September 2016



Mudgee District Hospital: Time waited to receive elective surgery

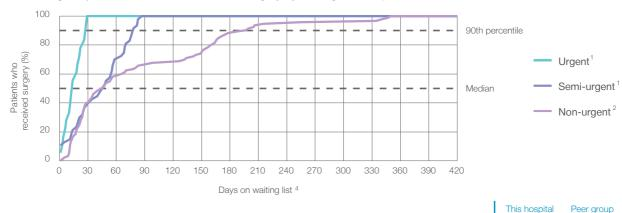
July to September 2016

Peer group (this period) Same period Percentage of patients who received surgery within the clinically recommended timeframe last year Urgent 1 100% 100%

Semi-urgent¹ 100% Non-urgent 2 100%

99.6% 99.2% 100% 100% 99.4%

Percentage of patients who received elective surgery by waiting time (days)



Waiting time (days) for people who received surgery by urgency category	Peer group (this period)	(same period last year)	(same period last year)
1 Urgent: 1 18 patients			
Median time to receive surgery	11	13	11
90th percentile time to receive surgery *	26	*	26
2 Semi-urgent: 147 patients			
Median time to receive surgery 46 days	35	40	35
90th percentile time to receive surgery *	76	*	76
3 Non-urgent: 2 93 patients			
Median time to receive surgery 46 days	159	106	185
90th percentile time to receive surgery *	334	*	354

Mudgee District Hospital: Time waited to receive elective surgery

July to September 2016

Median ⁵ waiting time (days) for patients who received elective surgery by specialty of surgeon		Same period last year	Peer group (this period)
Cardiothoracic surgery	n/a (0 patients)	n/a	n/a
Ear, nose and throat surgery	164 days (19 patients)	243	112
General surgery	73 days (34 patients)	49	35
Gynaecology	25 days (32 patients)	40	31
Medical	* (< 5 patients)	n/a	14
Neurosurgery	n/a (0 patients)	n/a	n/a
Ophthalmology	22 days (44 patients)	37	175
Orthopaedic surgery	n/a (0 patients)	n/a	76
Plastic surgery	n/a (0 patients)	n/a	n/a
Urology	56 days (50 patients)	29	35
Vascular surgery	n/a (0 patients)	n/a	141

Median ⁵ waiting time (days) for patien	ats who received elective surgery by common procedures ⁷	Same period last year	Peer group (this period)
Abdominal hysterectomy	* (< 5 patients)	*	50
Cataract extraction	22 days (44 patients)	37	191
Cholecystectomy	* (6 patients)	*	43
Coronary artery bypass graft	n/a (0 patients)	n/a	n/a
Cystoscopy	41 days (12 patients)	27	25
Haemorrhoidectomy	n/a (0 patients)	n/a	49
Hysteroscopy	* (9 patients)	*	25
Inguinal herniorrhaphy	* (< 5 patients)	*	56
Myringoplasty / Tympanoplasty	n/a (0 patients)	n/a	*
Myringotomy	* (< 5 patients)	n/a	*
Other - General	n/a (0 patients)	*	24
Prostatectomy	* (9 patients)	*	65
Septoplasty	* (< 5 patients)	*	255
Tonsillectomy	* (8 patients)	260	159
Total hip replacement	n/a (0 patients)	n/a	n/a
Total knee replacement	n/a (0 patients)	n/a	n/a
Varicose veins stripping and ligation	n/a (0 patients)	n/a	142

Mudgee District Hospital: Elective surgery waiting list

July to September 2016

	idot yedi	one year ago
Patients ready for surgery on waiting list at start of quarter: 108 patients	111	-2.7%
Patients ready for surgery on waiting list at end of quarter: 94 patients	98	-4.1%
Patients not ready for surgery 8 on waiting list at end of quarter: 40 patients	18	122.2%

Mudgee District Hospital: Patients ready for elective surgery as at 30th September 2016

as at 30th September 2010

Patients ready for surgery on waiting list by urgency category: 94 patients

1	Urgent 1	7 (7.4%)		
2	Semi-urgent ¹		26 (27.7%)	
3	Non-urgent ²			61 (64.9%)

	Change since one year ago
< 5	*
10	225.0%
88	-30.7%

Same period Change since

Mudgee District Hospital: Patients ready for elective surgery

as at 30th September 2016

Patients ready for elective surgery by specialty of surgeon: 94 patients

	As at 30 Sep 2016	Same time last year	Change since one year ago
All specialties	94	98	-4.1%
Cardiothoracic surgery	0	0	n/a
Ear, nose and throat surgery	18	45	-60.0%
General surgery	28	25	12.0%
Gynaecology	5	< 5	*
Medical	0	0	n/a
Neurosurgery	0	0	n/a
Ophthalmology	10	15	-33.3%
Orthopaedic surgery	0	0	n/a
Plastic surgery	0	0	n/a
Urology	33	12	175.0%
Vascular surgery	0	0	n/a

Patients ready for elective surgery for common procedures ⁷

	As at 30 Sep 2016	Same time last year	Change since one year ago
Abdominal hysterectomy	< 5	< 5	n/a
Cataract extraction	10	15	-33.3%
Cholecystectomy	< 5	< 5	*
Coronary artery bypass graft	0	< 5	n/a
Cystoscopy	5	< 5	n/a
Haemorrhoidectomy	0	< 5	*
Hysteroscopy	< 5	< 5	n/a
Inguinal herniorrhaphy	9	< 5	*
Myringoplasty / Tympanoplasty	0	< 5	n/a
Myringotomy	0	< 5	n/a
Other - General	0	< 5	*
Prostatectomy	11	6	83.3%
Septoplasty	< 5	< 5	n/a
Tonsillectomy	10	19	-47.4%
Total hip replacement	0	< 5	n/a
Total knee replacement	0	< 5	n/a
Varicose veins stripping and ligation	< 5	< 5	*

Mudgee District Hospital: Patients ready for elective surgery

as at 30th September 2016

Patients ready for elective surgery, on the waiting list for longer than 12 months

	As at 30 Sep 2016	Same time last year
All specialties	0	0

- * Suppressed due to small numbers and to protect privacy. Relevant graphs are also suppressed.
- < 5 Less than five patients. For measures by urgency category, counts are included in an adjacent category. Relevant graphs are also suppressed.
- 1. Excluding staged procedures.
- 2. Excluding staged procedures and cystoscopy.
- 3. Including non-urgent cystoscopy.
- 4. Excludes the total number of days the patient was coded as 'not ready for surgery'.
- 5. This is the number of days it took for half of patients who received elective surgery during the period to be admitted and receive their surgery. The other half took equal to or longer than the median to be admitted for surgery.
- 6. This is the number of days it took for 90% of patients who received elective surgery during the period to be admitted and receive their surgery. The final 10% of patients took equal to or longer than the 90th percentile.
- 7. The procedures included in this list are procedures which are high volume; some may be associated with long waiting periods. For a description of these procedures see *Elective Surgery Glossary of Common Procedures*, *December 2012*.
- 8. Includes staged procedures, non-urgent cystoscopy, and patients currently not available for personal reasons.

For more information: For details of methods, see the *Technical Supplement: Elective surgery measures, July to September 2016.*

Note: All percentages rounded to whole numbers and therefore percentages may not add to 100%.

Source: Waiting List Collection On-Line System, NSW Health (extracted 17 October 2016.).