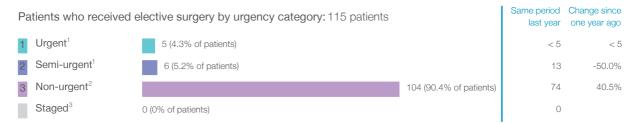
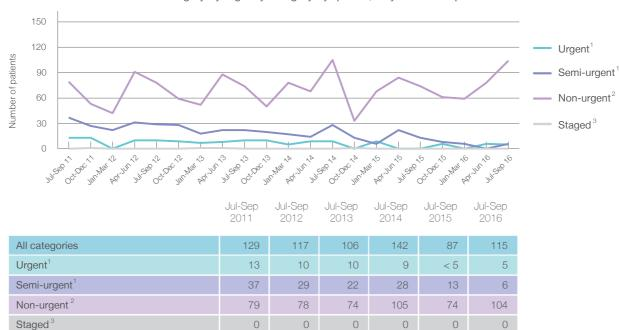
Forbes District Hospital: Elective surgery performed

July to September 2016



Patients who received elective surgery by urgency category by quarter, July 2011 to September 2016

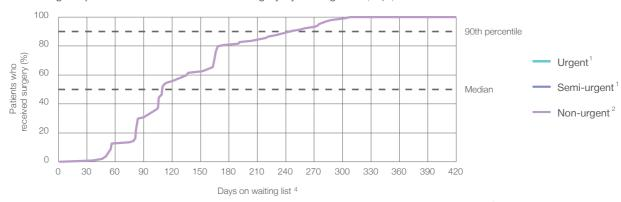


Forbes District Hospital: Time waited to receive elective surgery

July to September 2016

Peer group (this period) Same period Percentage of patients who received surgery within the clinically recommended timeframe last year Urgent 1 Recommended: 30 days 99.6% Semi-urgent¹ Recommended: 90 days 99.2% 100% Non-urgent 2 Recommended: 365 days 100% 100% 99.4%

Percentage of patients who received elective surgery by waiting time (days)



Waiting time (days) for people who red	ceived surgery by urger	ncy category	Peer group (this period)	(same period last year)	(same period last year)	
1 Urgent: 1 5 patients						
Median time to receive surgery	*		11	*	11	
90th percentile time to receive surgery	*		26	*	26	
2 Semi-urgent: 1 6 patients						
Median time to receive surgery	*		35	27	35	
90th percentile time to receive surgery	*		76	*	76	
3 Non-urgent: 2 104 patients						
Median time to receive surgery	110 days		159	204	185	
90th percentile time to receive surgery		247 days	334	*	354	

Forbes District Hospital: Time waited to receive elective surgery

July to September 2016

Median ⁵ waiting time (days) for patien	ts who received elective	surgery by specialty of surgeon	Same period last year	Peer group (this period)
Cardiothoracic surgery	n/a (0 patients)		n/a	n/a
Ear, nose and throat surgery		247 days (22 patients)	148	112
General surgery	53 days (10 patients)		35	35
Gynaecology	* (6 patients)		29	31
Medical	* (< 5 patients)		*	14
Neurosurgery	n/a (0 patients)		n/a	n/a
Ophthalmology	109 days (73 p	patients)	247	175
Orthopaedic surgery	n/a (0 patients)		n/a	76
Plastic surgery	n/a (0 patients)		n/a	n/a
Urology	n/a (0 patients)		n/a	35
Vascular surgery	n/a (0 patients)		n/a	141

Median ⁵ waiting time (days) for pati	ents who received elective surgery by common procedures ⁷	Same period last year	Peer group (this period)
Abdominal hysterectomy	* (< 5 patients)	*	50
Cataract extraction	109 days (73 patients)	247	191
Cholecystectomy	n/a (0 patients)	n/a	43
Coronary artery bypass graft	n/a (0 patients)	n/a	n/a
Cystoscopy	n/a (0 patients)	n/a	25
Haemorrhoidectomy	n/a (0 patients)	*	49
Hysteroscopy	n/a (0 patients)	*	25
Inguinal herniorrhaphy	* (< 5 patients)	*	56
Myringoplasty / Tympanoplasty	n/a (0 patients)	n/a	*
Myringotomy	n/a (0 patients)	n/a	*
Other - General	* (< 5 patients)	*	24
Prostatectomy	n/a (0 patients)	n/a	65
Septoplasty	* (6 patients)	*	255
Tonsillectomy	* (9 patients)	*	159
Total hip replacement	n/a (0 patients)	n/a	n/a
Total knee replacement	n/a (0 patients)	n/a	n/a
Varicose veins stripping and ligation	n/a (0 patients)	n/a	142

Same period Change since

Same period Change since

More information is available on BHI's interactive portal at www.bhi.nsw.gov.au/healthcare_observer

Forbes District Hospital: Elective surgery waiting list July to September 2016

	last year	one year ago
Patients ready for surgery on waiting list at start of quarter: 134 patients	116	15.5%
Patients ready for surgery on waiting list at end of quarter: 87 patients	116	-25.0%
Patients not ready for surgery 8 on waiting list at end of quarter: 14 patients	8	75.0%

Forbes District Hospital: Patients ready for elective surgery

as at 30th September 2016

Patients ready for surge	y on waiting list by	urgency category:	87 patients
--------------------------	----------------------	-------------------	-------------

auditio rough for our gaining not by digently during for the	last year	one year ago
1 Urgent 1 0 (0%)	0	
2 Semi-urgent ¹ < 5	7	*
3 Non-urgent ² 87 (100%)	109	-22.9%

Forbes District Hospital: Patients ready for elective surgery

as at 30th September 2016

Patients ready for elective surgery by specialty of surgeon: 87 patients

	As at 30 Sep 2016	Same time last year	Change since one year ago
All specialties	87	116	-25.0%
Cardiothoracic surgery	0	0	n/a
Ear, nose and throat surgery	42	33	27.3%
General surgery	8	5	60.0%
Gynaecology	5	6	-16.7%
Medical	0	< 5	*
Neurosurgery	0	0	n/a
Ophthalmology	32	71	-54.9%
Orthopaedic surgery	0	0	n/a
Plastic surgery	0	0	n/a
Urology	0	0	n/a
Vascular surgery	0	0	n/a

Patients ready for elective surgery for common procedures ⁷

	As at 30 Sep 2016	Same time last year	Change since one year ago
Abdominal hysterectomy	< 5	< 5	*
Cataract extraction	32	71	-54.9%
Cholecystectomy	0	< 5	n/a
Coronary artery bypass graft	0	< 5	n/a
Cystoscopy	0	< 5	n/a
Haemorrhoidectomy	0	< 5	n/a
Hysteroscopy	0	< 5	*
Inguinal herniorrhaphy	0	< 5	*
Myringoplasty / Tympanoplasty	0	< 5	n/a
Myringotomy	0	< 5	n/a
Other - General	< 5	< 5	n/a
Prostatectomy	0	< 5	n/a
Septoplasty	10	9	11.1%
Tonsillectomy	26	17	52.9%
Total hip replacement	0	< 5	n/a
Total knee replacement	0	< 5	n/a
Varicose veins stripping and ligation	0	< 5	n/a

Forbes District Hospital: Patients ready for elective surgery

as at 30th September 2016

Patients ready for elective surgery, on the waiting list for longer than 12 months

	As at 30 Sep 2016 Same time last y	
All specialties	0	0

- * Suppressed due to small numbers and to protect privacy. Relevant graphs are also suppressed.
- < 5 Less than five patients. For measures by urgency category, counts are included in an adjacent category. Relevant graphs are also suppressed.
- 1. Excluding staged procedures.
- 2. Excluding staged procedures and cystoscopy.
- 3. Including non-urgent cystoscopy.
- 4. Excludes the total number of days the patient was coded as 'not ready for surgery'.
- 5. This is the number of days it took for half of patients who received elective surgery during the period to be admitted and receive their surgery. The other half took equal to or longer than the median to be admitted for surgery.
- 6. This is the number of days it took for 90% of patients who received elective surgery during the period to be admitted and receive their surgery. The final 10% of patients took equal to or longer than the 90th percentile.
- 7. The procedures included in this list are procedures which are high volume; some may be associated with long waiting periods. For a description of these procedures see *Elective Surgery Glossary of Common Procedures*, *December 2012*.
- 8. Includes staged procedures, non-urgent cystoscopy, and patients currently not available for personal reasons.

For more information: For details of methods, see the *Technical Supplement: Elective surgery measures, July to September 2016.*

Note: All percentages rounded to whole numbers and therefore percentages may not add to 100%.

Source: Waiting List Collection On-Line System, NSW Health (extracted 17 October 2016.).