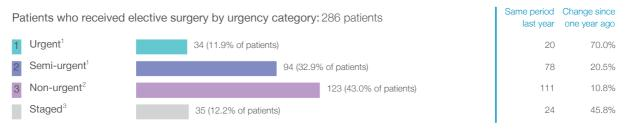
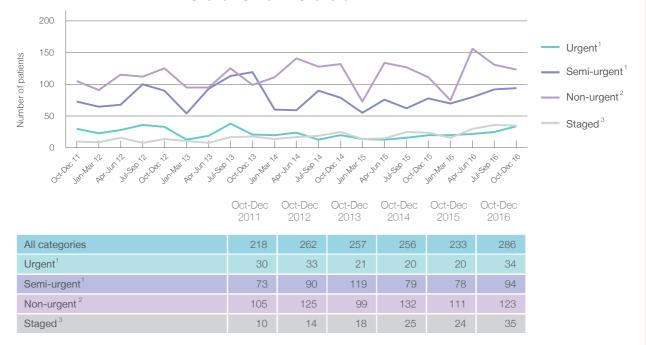
Casino and District Memorial Hospital: Elective surgery performed

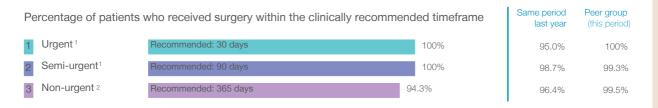
October to December 2016



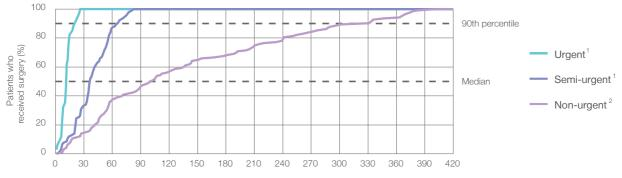
Patients who received elective surgery by urgency category by quarter, October 2011 to December 2016



Casino and District Memorial Hospital: Time waited to receive elective surgery October to December 2016



Percentage of patients who received elective surgery by waiting time (days)





Waiting time (days) for people who received surgery by urgency category		Peer group (this period)	This hospital (same period last year)	Peer group (same period last year)
1 Urgent: ¹ 34 patients				
Median time to receive surgery	12 days	11	8	11
90th percentile time to receive surgery	*	25	*	26
2 Semi-urgent: 194 patients				
Median time to receive surgery	37 days	42	31	35
90th percentile time to receive surgery	*	77	*	76
3 Non-urgent: ² 123 patients				
Median time to receive surgery	104 days	167	127	202
90th percentile time to receive surgery	331 days	329	342	344

Casino and District Memorial Hospital: Time waited to receive elective surgery

October to December 2016

Median ⁵ waiting time (days) for patients who received elective surgery by specialty of surgeon		Same period last year	Peer group (this period)
Cardiothoracic surgery	n/a (0 patients)	n/a	n/a
Ear, nose and throat surgery	n/a (0 patients)	n/a	89
General surgery	36 days (68 patients)	13	35
Gynaecology	37 days (40 patients)	22	39
Medical	n/a (0 patients)	n/a	23
Neurosurgery	n/a (0 patients)	n/a	n/a
Ophthalmology	n/a (0 patients)	n/a	182
Orthopaedic surgery	99 days (112 patients)	113	88
Plastic surgery	n/a (0 patients)	n/a	n/a
Urology	27 days (66 patients)	23	32
Vascular surgery	n/a (0 patients)	n/a	185

Median ⁵ waiting time (days) for patients who received elective surgery by common procedures ⁷		Same period last year	Peer group (this period)
Abdominal hysterectomy	* (8 patients)	*	53
Cataract extraction	n/a (0 patients)	n/a	195
Cholecystectomy	* (< 5 patients)	*	48
Coronary artery bypass graft	n/a (0 patients)	n/a	n/a
Cystoscopy	23 days (56 patients)	27	22
Haemorrhoidectomy	* (< 5 patients)	n/a	48
Hysteroscopy	* (8 patients)	*	28
Inguinal herniorrhaphy	42 days (11 patients)	*	61
Myringoplasty / Tympanoplasty	n/a (0 patients)	n/a	*
Myringotomy	n/a (0 patients)	n/a	*
Other - General	n/a (0 patients)	n/a	30
Prostatectomy	n/a (0 patients)	n/a	70
Septoplasty	n/a (0 patients)	n/a	*
Tonsillectomy	n/a (0 patients)	n/a	195
Total hip replacement	n/a (0 patients)	n/a	n/a
Total knee replacement	n/a (0 patients)	n/a	n/a
Varicose veins stripping and ligation	n/a (0 patients)	n/a	185

Casino and District Memorial Hospital: Elective surgery waiting list October to December 2016		Change since one year ago	
Patients ready for surgery on waiting list at start of quarter: 258 patients	210	22.9%	
Patients ready for surgery on waiting list at end of quarter: 232 patients	216	7.4%	
Patients not ready for surgery ⁸ on waiting list at end of quarter: 91 patients	78	16.7%	

Casino and District Memorial Hospital: Patients ready for elective surgery as at 31st December 2016

Patients ready for surgery on waiting list by urgency category: 232 patients				Change since one year ago
1 Urgent ¹	0 (0%)		0	
2 Semi-urgent ¹	12 (5.2%)		17	-29.4%
3 Non-urgent ²		220 (94.8%)	199	10.6%

Casino and District Memorial Hospital: Patients ready for elective surgery

as at 31st December 2016

Patients ready for elective surgery by specialty of surgeon: 232 patients

	As at 31 Dec 2016	Same time last year	Change since one year ago	
All appaialtion	232	216	7.4%	
All specialties Cardiothoracic surgery	0	0	n/a	
Ear, nose and throat surgery	0	0	n/a	
General surgery	22	15	46.7%	
Gynaecology	11	6	83.3%	
Medical	0	0	n/a	
Neurosurgery	0	0	n/a	
Ophthalmology	0	0	n/a	
Orthopaedic surgery	195	190	2.6%	
Plastic surgery	0	0	n/a	
Urology	< 5	5	*	
Vascular surgery	0	0	n/a	

Patients ready for elective surgery for common procedures 7

	As at 31 Dec 2016	Same time last year	Change since one year ago
Abdominal hysterectomy	< 5	< 5	*
Cataract extraction	0	< 5	n/a
Cholecystectomy	< 5	< 5	*
Coronary artery bypass graft	0	< 5	n/a
Cystoscopy	0	< 5	n/a
Haemorrhoidectomy	0	< 5	n/a
Hysteroscopy	0	< 5	*
Inguinal herniorrhaphy	7	< 5	*
Myringoplasty / Tympanoplasty	0	< 5	n/a
Myringotomy	0	< 5	n/a
Other - General	0	< 5	n/a
Prostatectomy	0	< 5	n/a
Septoplasty	0	< 5	n/a
Tonsillectomy	0	< 5	n/a
Total hip replacement	0	< 5	n/a
Total knee replacement	0	< 5	n/a
Varicose veins stripping and ligation	0	< 5	n/a

Casino and District Memorial Hospital: Patients ready for elective surgery as at 31st December 2016

Patients ready for elective surgery, on the waiting list for longer than 12 months

	As at 31 Dec 2016	Same time last year	
Ities	< 5	< 5	

Suppressed due to small numbers and to protect privacy. Relevant graphs are also suppressed.

- < 5 Less than five patients. For measures by urgency category, counts are included in an adjacent category. Relevant graphs are also suppressed.
- 1. Excluding staged procedures.
- 2. Excluding staged procedures and cystoscopy.
- 3. Including non-urgent cystoscopy.
- 4. Excludes the total number of days the patient was coded as 'not ready for surgery'.
- 5. This is the number of days it took for half of patients who received elective surgery during the period to be admitted and receive their surgery. The other half took equal to or longer than the median to be admitted for surgery.
- 6. This is the number of days it took for 90% of patients who received elective surgery during the period to be admitted and receive their surgery. The final 10% of patients took equal to or longer than the 90th percentile.
- 7. The procedures included in this list are procedures which are high volume; some may be associated with long waiting periods. For a description of these procedures see *Elective Surgery Glossary of Common Procedures, December 2012.*
- 8. Includes staged procedures, non-urgent cystoscopy, and patients currently not available for personal reasons.
- For more information: For details of methods, see the *Technical Supplement: Elective surgery measures,* July to September 2016.

Note: All percentages rounded to whole numbers and therefore percentages may not add to 100%.

Source: Waiting List Collection On-Line System, NSW Health (extracted 20 January 2017.).