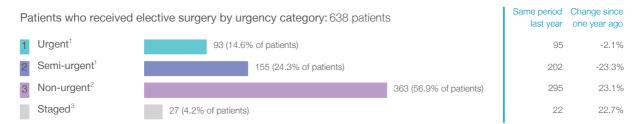
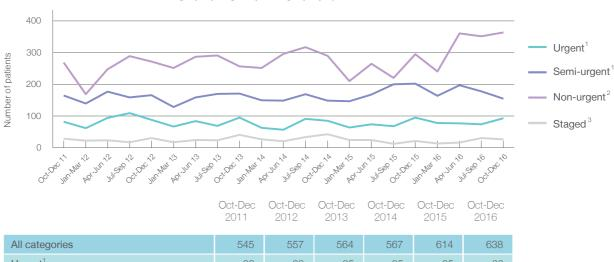
Hornsby and Ku-Ring-Gai Hospital: Elective surgery performed

October to December 2016



Patients who received elective surgery by urgency category by quarter, October 2011 to December 2016



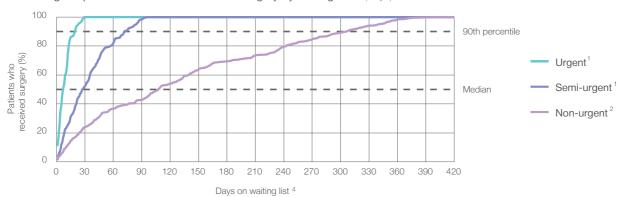
All categories	545	557	564	567	614	638
Urgent ¹	82	88	95	85	95	93
Semi-urgent ¹	165	166	171	149	202	155
Non-urgent ²	269	272	257	290	295	363
Staged ³	29	31	41	43	22	27

Hornsby and Ku-Ring-Gai Hospital: Time waited to receive elective surgery

October to December 2016

Peer group (this period) Same period Percentage of patients who received surgery within the clinically recommended timeframe last year Urgent 1 100% 98.9% 99.8% Semi-urgent1 98.1% 98.7% 92.1% Non-urgent 2 98.3% 93.6% 95.3%

Percentage of patients who received elective surgery by waiting time (days)



Waiting time (days) for people who red	ceived surgery by urgency ca	HECOTV	Peer group this period)	(same period last year)	(same period last year)
1 Urgent: 1 93 patients					
Median time to receive surgery	7 days		13	12	13
90th percentile time to receive surgery	*		27	*	27
2 Semi-urgent: 1155 patients					
Median time to receive surgery	28 days		47	29	49
90th percentile time to receive surgery	72 days		83	82	85
3 Non-urgent: 2 363 patients					
Median time to receive surgery	109 days		257	158	262
90th percentile time to receive surgery		306 days	358	350	361

Hornsby and Ku-Ring-Gai Hospital: Time waited to receive elective surgery October to December 2016

Median ⁵ waiting time (days) for patien	ts who received elective surgery by specialty of surgeon	Same period last year	Peer group (this period)
Cardiothoracic surgery	n/a (0 patients)	n/a	*
Ear, nose and throat surgery	158 days (73 patients)	121	226
General surgery	46 days (164 patients)	34	47
Gynaecology	19 days (88 patients)	21	42
Medical	* (< 5 patients)	*	18
Neurosurgery	n/a (0 patients)	n/a	n/a
Ophthalmology	n/a (0 patients)	n/a	262
Orthopaedic surgery	86 days (204 patients)	115	216
Plastic surgery	n/a (0 patients)	n/a	61
Urology	32 days (90 patients)	34	35
Vascular surgery	9 days (16 patients)	*	22

Median ⁵ waiting time (days) for patien	its who received electiv	re surgery by common procedures 7	Same period last year	Peer group (this period)
Abdominal hysterectomy	* (8 patients)		n/a	65
Cataract extraction	n/a (0 patients)		n/a	266
Cholecystectomy	62 days (20 patien	ts)	71	56
Coronary artery bypass graft	n/a (0 patients)		n/a	n/a
Cystoscopy	35 days (51 patients)		31	30
Haemorrhoidectomy	* (< 5 patients)		*	56
Hysteroscopy	23 days (41 patients)		22	30
Inguinal herniorrhaphy	48 days (27 patients)		33	86
Myringoplasty / Tympanoplasty	* (< 5 patients)		*	274
Myringotomy	n/a (0 patients)		n/a	116
Other - General	* (< 5 patients)		*	28
Prostatectomy	* (< 5 patients)		*	58
Septoplasty		280 days (11 patients)	296	305
Tonsillectomy	139 days	(23 patients)	116	262
Total hip replacement	112 days (20	patients)	226	241
Total knee replacement		233 days (32 patients)	316	303
Varicose veins stripping and ligation	* (< 5 patients)	-	*	141

Hornsby and Ku-Ring-Gai Hospital: Elective surgery waiting list

October to December 2016

October to December 2016		Change since one year ago
Patients ready for surgery on waiting list at start of quarter: 647 patients	768	-15.8%
Patients ready for surgery on waiting list at end of quarter: 614 patients	677	-9.3%
Patients not ready for surgery 8 on waiting list at end of quarter: 86 patients	98	-12.2%

Hornsby and Ku-Ring-Gai Hospital: Patients ready for elective surgery as at 31st December 2016

Patients ready for surgery on waiting list by urgency category: 614 patients

1	Urgent 1	< 5	
2	Semi-urgent ¹	69 (11.2%)	
3	Non-urgent ²		545 (88.8%)

Change since	Same period
one year ago	last year
*	< 5
11.9%	63
-11.2%	614
11.270	011

Hornsby and Ku-Ring-Gai Hospital: Patients ready for elective surgery

as at 31st December 2016

Patients ready for elective surgery by specialty of surgeon: 614 patients

	As at 31 Dec 2016	Same time last year	Change since one year ago
All specialties	614	677	-9.3%
Cardiothoracic surgery	0	0	n/a
Ear, nose and throat surgery	212	184	15.2%
General surgery	121	122	-0.8%
Gynaecology	26	18	44.4%
Medical	0	0	n/a
Neurosurgery	0	0	n/a
Ophthalmology	0	0	n/a
Orthopaedic surgery	225	325	-30.8%
Plastic surgery	0	0	n/a
Urology	27	25	8.0%
Vascular surgery	< 5	< 5	*

Patients ready for elective surgery for common procedures ⁷

	As at 31 Dec 2016	Same time last year	Change since one year ago
Abdominal hysterectomy	< 5	< 5	*
Cataract extraction	0	< 5	n/a
Cholecystectomy	12	9	33.3%
Coronary artery bypass graft	0	< 5	n/a
Cystoscopy	5	15	-66.7%
Haemorrhoidectomy	< 5	< 5	*
Hysteroscopy	10	8	25.0%
Inguinal herniorrhaphy	16	20	-20.0%
Myringoplasty / Tympanoplasty	12	11	9.1%
Myringotomy	< 5	< 5	n/a
Other - General	< 5	< 5	*
Prostatectomy	7	< 5	*
Septoplasty	41	42	-2.4%
Tonsillectomy	68	48	41.7%
Total hip replacement	36	61	-41.0%
Total knee replacement	93	103	-9.7%
Varicose veins stripping and ligation	6	5	20.0%

Hornsby and Ku-Ring-Gai Hospital: Patients ready for elective surgery

as at 31st December 2016

Patients ready for elective surgery, on the waiting list for longer than 12 months

	As at 31 Dec 2016	Same time last year
All specialties	< 5	0

- * Suppressed due to small numbers and to protect privacy. Relevant graphs are also suppressed.
- < 5 Less than five patients. For measures by urgency category, counts are included in an adjacent category. Relevant graphs are also suppressed.
- 1. Excluding staged procedures.
- 2. Excluding staged procedures and cystoscopy.
- 3. Including non-urgent cystoscopy.
- 4. Excludes the total number of days the patient was coded as 'not ready for surgery'.
- 5. This is the number of days it took for half of patients who received elective surgery during the period to be admitted and receive their surgery. The other half took equal to or longer than the median to be admitted for surgery.
- 6. This is the number of days it took for 90% of patients who received elective surgery during the period to be admitted and receive their surgery. The final 10% of patients took equal to or longer than the 90th percentile.
- 7. The procedures included in this list are procedures which are high volume; some may be associated with long waiting periods. For a description of these procedures see *Elective Surgery Glossary of Common Procedures*, *December 2012*.
- 8. Includes staged procedures, non-urgent cystoscopy, and patients currently not available for personal reasons.

For more information: For details of methods, see the *Technical Supplement: Elective surgery measures, July to September 2016.*

Note: All percentages rounded to whole numbers and therefore percentages may not add to 100%.

Source: Waiting List Collection On-Line System, NSW Health (extracted 20 January 2017.).