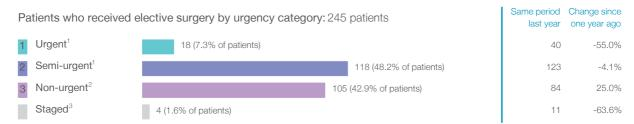
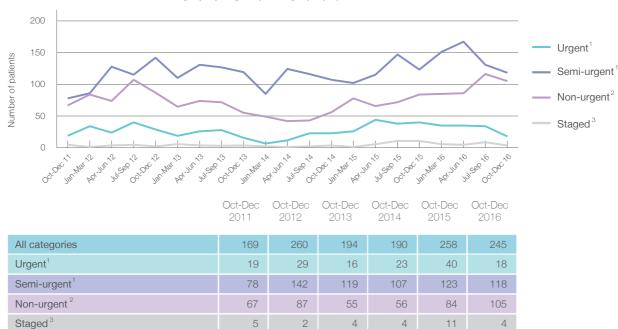
Queanbeyan Health Service: Elective surgery performed

October to December 2016



Patients who received elective surgery by urgency category by quarter, October 2011 to December 2016

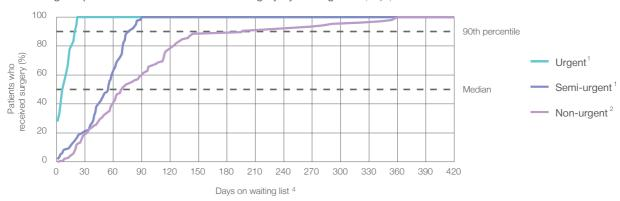


Queanbeyan Health Service: Time waited to receive elective surgery

October to December 2016

Percentage of patients who received surgery within the clinically recommended timeframe			Same period last year	Peer group (this period)	
1 Urger	nt 1	Recommended: 30 days	100%	97.5%	100%
2 Semi-	-urgent1	Recommended: 90 days	100%	98.4%	99.3%
3 Non-u	urgent 2	Recommended: 365 days	100%	100%	99.5%

Percentage of patients who received elective surgery by waiting time (days)



Waiting time (days) for people who received surgery by urgency category			(same period last year)	(same period last year)
1 Urgent: 1 18 patients				
Median time to receive surgery	7 days	11	13	11
90th percentile time to receive surgery	25	*	26	
2 Semi-urgent: 1118 patients				
Median time to receive surgery	55 days	42	42	35
90th percentile time to receive surgery	77 days	77	82	76
3 Non-urgent: 2 105 patients				
Median time to receive surgery	69 days	167	110	202
90th percentile time to receive surgery	196 days	329	*	344

Queanbeyan Health Service: Time waited to receive elective surgery

October to December 2016

Median ⁵ waiting time (days) for patients who received elective surgery by specialty of surgeon			Peer group (this period)
Cardiothoracic surgery	n/a (0 patients)	n/a	n/a
Ear, nose and throat surgery	n/a (0 patients)	n/a	89
General surgery	63 days (134 patients)	61	35
Gynaecology	45 days (94 patients)	36	39
Medical	* (< 5 patients)	*	23
Neurosurgery	n/a (0 patients)	n/a	n/a
Ophthalmology	n/a (0 patients)	n/a	182
Orthopaedic surgery	80 days (15 patients)	*	88
Plastic surgery	n/a (0 patients)	n/a	n/a
Urology	n/a (0 patients)	n/a	32
Vascular surgery	n/a (0 patients)	n/a	185

Median ⁵ waiting time (days) for patients who received elective surgery by common procedures ⁷			Peer group (this period)
Abdominal hysterectomy	* (8 patients)	*	53
Cataract extraction	n/a (0 patients)	n/a	195
Cholecystectomy	58 days (11 patients)	82	48
Coronary artery bypass graft	n/a (0 patients)	n/a	n/a
Cystoscopy	n/a (0 patients)	*	22
Haemorrhoidectomy	* (< 5 patients)	*	48
Hysteroscopy	40 days (36 patients)	54	28
Inguinal herniorrhaphy	77 days (21 patients)	57	61
Myringoplasty / Tympanoplasty	n/a (0 patients)	n/a	*
Myringotomy	n/a (0 patients)	n/a	*
Other - General	63 days (19 patients)	44	30
Prostatectomy	n/a (0 patients)	n/a	70
Septoplasty	n/a (0 patients)	n/a	*
Tonsillectomy	n/a (0 patients)	n/a	195
Total hip replacement	n/a (0 patients)	n/a	n/a
Total knee replacement	n/a (0 patients)	n/a	n/a
Varicose veins stripping and ligation	n/a (0 patients)	n/a	185

Queanbeyan Health Service: Elective surgery waiting list

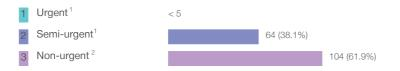
October to December 2016

	last year	one year ago
Patients ready for surgery on waiting list at start of quarter: 174 patients	236	-26.3%
Patients ready for surgery on waiting list at end of quarter: 168 patients	219	-23.3%
Patients not ready for surgery ⁸ on waiting list at end of quarter: 36 patients	23	56.5%

Queanbeyan Health Service: Patients ready for elective surgery

as at 31st December 2016

Patients ready for surgery on waiting list by urgency category: 168 patients



	Change since one year ago	
idot your	ono your ago	
< 5	*	
91	-31.5%	
128	-18.8%	

Same period Change since

Queanbeyan Health Service: Patients ready for elective surgery

as at 31st December 2016

Patients ready for elective surgery by specialty of surgeon: 168 patients

	As at 31 Dec 2016	Same time last year	Change since one year ago
All specialties	168	219	-23.3%
Cardiothoracic surgery	0	0	n/a
Ear, nose and throat surgery	0	0	n/a
General surgery	103	157	-34.4%
Gynaecology	43	56	-23.2%
Medical	0	< 5	*
Neurosurgery	0	0	n/a
Ophthalmology	0	0	n/a
Orthopaedic surgery	22	5	340.0%
Plastic surgery	0	0	n/a
Urology	0	0	n/a
Vascular surgery	0	0	n/a

Patients ready for elective surgery for common procedures ⁷

	As at 31 Dec 2016	Same time last year	Change since one year ago
Abdominal hysterectomy	5	< 5	*
Cataract extraction	0	< 5	n/a
Cholecystectomy	9	10	-10.0%
Coronary artery bypass graft	0	< 5	n/a
Cystoscopy	0	< 5	n/a
Haemorrhoidectomy	< 5	< 5	*
Hysteroscopy	21	22	-4.5%
Inguinal hemiorrhaphy	13	27	-51.9%
Myringoplasty / Tympanoplasty	0	< 5	n/a
Myringotomy	0	< 5	n/a
Other - General	10	15	-33.3%
Prostatectomy	0	< 5	n/a
Septoplasty	0	< 5	n/a
Tonsillectomy	0	< 5	n/a
Total hip replacement	0	< 5	n/a
Total knee replacement	0	< 5	n/a
Varicose veins stripping and ligation	0	< 5	*

Queanbeyan Health Service: Patients ready for elective surgery

as at 31st December 2016

Patients ready for elective surgery, on the waiting list for longer than 12 months

	As at 31 Dec 2016 Same time last year	
All specialties	0	0

- * Suppressed due to small numbers and to protect privacy. Relevant graphs are also suppressed.
- < 5 Less than five patients. For measures by urgency category, counts are included in an adjacent category. Relevant graphs are also suppressed.
- 1. Excluding staged procedures.
- 2. Excluding staged procedures and cystoscopy.
- 3. Including non-urgent cystoscopy.
- 4. Excludes the total number of days the patient was coded as 'not ready for surgery'.
- 5. This is the number of days it took for half of patients who received elective surgery during the period to be admitted and receive their surgery. The other half took equal to or longer than the median to be admitted for surgery.
- 6. This is the number of days it took for 90% of patients who received elective surgery during the period to be admitted and receive their surgery. The final 10% of patients took equal to or longer than the 90th percentile.
- 7. The procedures included in this list are procedures which are high volume; some may be associated with long waiting periods. For a description of these procedures see *Elective Surgery Glossary of Common Procedures, December 2012.*
- 8. Includes staged procedures, non-urgent cystoscopy, and patients currently not available for personal reasons.

For more information: For details of methods, see the *Technical Supplement: Elective surgery measures, July to September 2016.*

Note: All percentages rounded to whole numbers and therefore percentages may not add to 100%.

Source: Waiting List Collection On-Line System, NSW Health (extracted 20 January 2017.).